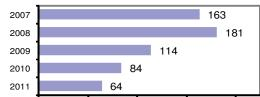
Agency 2011 Crime Report

St. Maries Police Department

Population: 2,429 County: Benewah

	-	Offe	nses	Arre	ests
	Group "A" Offenses	# Reported	# Cleared	Adult	Juvenile
	Murder	1	1	1	0
Offense Overview	Negligent Manslaughter	0	0	0	0
Offense total 64	Forcible Rape	0	0	0	0
 % change from 2010 -23.8 	Robbery	0	0	0	0
• # of cleared offenses 37	Aggravated Assault	7	7	6	0
 Percent cleared 57.8 	Burglary	5	2	0	0
	Larceny	8	3	1	1
 Group "A" Crime Rate 	Motor Vehicle Theft	1	0	0	0
per 100,000 population 2634.8	Arson	0	0	0	0
	Simple Assault	5	5	4	0
 Summary based reporting 	Intimidation	1	0	0	0
crime rate per 100,000	Bribery	0	0	0	0
population is calculated	Counterfeiting/Forgery	1	0	0	0
for other state crime	Vandalism	4	3	0	2
comparisons only. 905.7	Drug/Narcotics	10	7	5	1
	Drug Equipment	10	7	3	0
	Embezzlement	3	1	3	0
	Extortion/Blackmail	0	0	0	0
Arrest Overview	Fraud	4	1	1	0
 Arrest total 50 	Gambling	0	0	0	0
 % change from 2010 -56.1 	Kidnapping	2	0	0	0
Adult arrest total 45	Pornography	1	0	0	0
 Juvenile arrest total 	Prostitution	0	0	0	0
	Forcible Sodomy	0	0	0	0
 Arrest Rate per 	Sexual Assault w/Object	0	0	0	0
100,000 population 2058.5	Forcible Fondling	1	0	0	0
	Incest	0	0	0	0
	Statutory Rape	0	0	0	0
	Stolen Property	0	0	0	0
	Weapon Law Violation	0	0	0	0
	Total Group "A"	64	37	24	4

Total Offenses - 5 year trend



Total Arrests - 5 year trend

2007			169)	
2008				197	
2009				191	
2010		114			
2011	50				

Agency/County Information

	Arrests		
Group "B" Arrests	Adult	Juvenile	
Bad Checks	0	0	
Curfew/Vagrancy	0	0	
Disorderly Conduct	0	0	
DUI	13	0	
Drunkenness	0	0	
Family Offense-nonviolent	0	0	
Liquor Law Violation	3	0	
Peeping Tom	0	0	
Runaways	0	1	
Trespass	0	0	
All Other Offenses	5	0	
Total Group "B"	21	1	

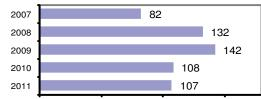
Agency 2011 Crime Report

Benewah County Sheriff

Population: 6,959 County: Benewah

			Offenses		Arrests	
		Group "A" Offenses	# Reported	# Cleared	Adult	Juvenile
		Murder	3	2	2	0
Offense Overview		Negligent Manslaughter	0	0	0	0
 Offense total 	107	Forcible Rape	0	0	0	0
 % change from 2010 	-0.9	Robbery	0	0	0	0
 # of cleared offenses 	75	Aggravated Assault	12	10	7	1
 Percent cleared 	70.1	Burglary	9	4	4	1
		Larceny	14	6	3	4
 Group "A" Crime Rate 		Motor Vehicle Theft	3	1	1	0
per 100,000 population	1537.6	Arson	1	0	0	0
		Simple Assault	35	29	22	3
 Summary based reporting 	ıg	Intimidation	0	0	0	0
crime rate per 100,000		Bribery	0	0	0	0
population is calculated		Counterfeiting/Forgery	0	0	0	0
for other state crime		Vandalism	11	6	6	0
comparisons only.	603.5	Drug/Narcotics	11	10	5	3
		Drug Equipment	6	5	0	0
		Embezzlement	0	0	0	0
		Extortion/Blackmail	0	0	0	0
Arrest Overview		Fraud	0	0	0	0
 Arrest total 	226	Gambling	0	0	0	0
 % change from 2010 	8.7	Kidnapping	0	0	0	0
 Adult arrest total 	182	Pornography	0	0	0	0
 Juvenile arrest total 	44	Prostitution	0	0	0	0
		Forcible Sodomy	0	0	0	0
 Arrest Rate per 		Sexual Assault w/Object	0	0	0	0
100,000 population	3247.6	Forcible Fondling	1	1	1	0
		Incest	0	0	0	0
		Statutory Rape	0	0	0	0
		Stolen Property	0	0	0	0
		Weapon Law Violation	1	1	1	0
		Total Group "A"	107	75	52	12

Total Offenses - 5 year trend



Total Arrests - 5 year trend

2007	221
2008	260
2009	281
2010	208
2011	226

Agency/County Information

	Arrests		
Group "B" Arrests	Adult	Juvenile	
Bad Checks	1	0	
Curfew/Vagrancy	0	0	
Disorderly Conduct	0	1	
DUI	24	0	
Drunkenness	0	0	
Family Offense-nonviolent	6	0	
Liquor Law Violation	8	0	
Peeping Tom	0	0	
Runaways	0	2	
Trespass	0	0	
All Other Offenses	91	29	
Total Group "B"	130	32	

Agency 2011 Crime Report

Benewah County Total

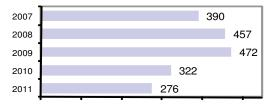
Population: 9,388 County: Benewah

			Offenses		Arrests	
		Group "A" Offenses	# Reported	# Cleared	Adult	Juvenile
		Murder	4	3	3	0
Offense Overview		Negligent Manslaughter	0	0	0	0
 Offense total 	171	Forcible Rape	0	0	0	0
 % change from 2010 	-10.9	Robbery	0	0	0	0
 # of cleared offenses 	112	Aggravated Assault	19	17	13	1
 Percent cleared 	65.5	Burglary	14	6	4	1
		Larceny	22	9	4	5
 Group "A" Crime Rate 		Motor Vehicle Theft	4	1	1	0
per 100,000 population	1821.5	Arson	1	0	0	0
		Simple Assault	40	34	26	3
 Summary based reportir 	ıg	Intimidation	1	0	0	0
crime rate per 100,000		Bribery	0	0	0	0
population is calculated		Counterfeiting/Forgery	1	0	0	0
for other state crime		Vandalism	15	9	6	2
comparisons only.	681.7	Drug/Narcotics	21	17	10	4
		Drug Equipment	16	12	3	0
		Embezzlement	3	1	3	0
		Extortion/Blackmail	0	0	0	0
Arrest Overview		Fraud	4	1	1	0
 Arrest total 	276	Gambling	0	0	0	0
 % change from 2010 	-14.3	Kidnapping	2	0	0	0
 Adult arrest total 	227	Pornography	1	0	0	0
 Juvenile arrest total 	49	Prostitution	0	0	0	0
		Forcible Sodomy	0	0	0	0
 Arrest Rate per 		Sexual Assault w/Object	0	0	0	0
100,000 population	2939.9	Forcible Fondling	2	1	1	0
		Incest	0	0	0	0
		Statutory Rape	0	0	0	0
		Stolen Property	0	0	0	0
		Weapon Law Violation	1	1	1	0
		Total Group "A"	171	112	76	16

Total Offenses - 5 year trend



Total Arrests - 5 year trend



Agency/County Information

	Arrests		
Group "B" Arrests	Adult	Juvenile	
Bad Checks	1	0	
Curfew/Vagrancy	0	0	
Disorderly Conduct	0	1	
DUI	37	0	
Drunkenness	0	0	
Family Offense-nonviolent	6	0	
Liquor Law Violation	11	0	
Peeping Tom	0	0	
Runaways	0	3	
Trespass	0	0	
All Other Offenses	96	29	
Total Group "B"	151	33	

2011 Crime In Idaho