### **Bellevue Marshal**

Population: 2,312 County: Blaine

#### Offense Overview

| • Oliense lotai                         | 60    |
|---|-------|
| <ul><li>% change from 2010</li></ul>    | -30.2 |
| <ul><li># of cleared offenses</li></ul> | 32    |
| <ul> <li>Percent cleared</li> </ul>     | 53.3  |

• Group "A" Crime Rate per 100,000 population 2595.2

 Summary based reporting crime rate per 100,000 population is calculated for other state crime comparisons only.

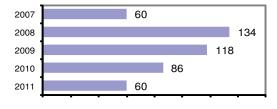
### **Arrest Overview**

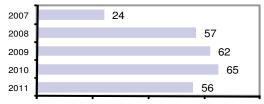
| <ul> <li>Arrest total</li> </ul>          | 56    |
|---|-------|
| % change from 2010                        | -13.8 |
| <ul> <li>Adult arrest total</li> </ul>    | 51    |
| <ul> <li>Juvenile arrest total</li> </ul> | 5     |

Arrest Rate per 100,000 population 2422.1

|                         | Offe       | nses      | Arre  | ests     |
|-------------------------|------------|-----------|-------|----------|
| Group "A" Offenses      | # Reported | # Cleared | Adult | Juvenile |
| Murder                  | 0          | 0         | 0     | 0        |
| Negligent Manslaughter  | 0          | 0         | 0     | 0        |
| Forcible Rape           | 0          | 0         | 0     | 0        |
| Robbery                 | 0          | 0         | 0     | 0        |
| Aggravated Assault      | 3          | 2         | 2     | 0        |
| Burglary                | 13         | 3         | 0     | 0        |
| Larceny                 | 16         | 4         | 0     | 1        |
| Motor Vehicle Theft     | 0          | 0         | 0     | 0        |
| Arson                   | 0          | 0         | 0     | 0        |
| Simple Assault          | 2          | 1         | 1     | 0        |
| Intimidation            | 1          | 0         | 0     | 0        |
| Bribery                 | 0          | 0         | 0     | 0        |
| Counterfeiting/Forgery  | 0          | 0         | 1     | 0        |
| Vandalism               | 5          | 2         | 0     | 1        |
| Drug/Narcotics          | 10         | 10        | 8     | 0        |
| Drug Equipment          | 9          | 9         | 2     | 1        |
| Embezzlement            | 0          | 0         | 1     | 0        |
| Extortion/Blackmail     | 0          | 0         | 3     | 0        |
| Fraud                   | 0          | 0         | 0     | 0        |
| Gambling                | 0          | 0         | 0     | 0        |
| Kidnapping              | 0          | 0         | 0     | 0        |
| Pornography             | 0          | 0         | 0     | 0        |
| Prostitution            | 0          | 0         | 0     | 0        |
| Forcible Sodomy         | 0          | 0         | 0     | 0        |
| Sexual Assault w/Object | 0          | 0         | 0     | 0        |
| Forcible Fondling       | 0          | 0         | 0     | 0        |
| Incest                  | 0          | 0         | 0     | 0        |
| Statutory Rape          | 0          | 0         | 1     | 0        |
| Stolen Property         | 0          | 0         | 0     | 0        |
| Weapon Law Violation    | 1          | 1         | 0     | 0        |
| Total Group "A"         | 60         | 32        | 19    | 3        |

### Total Offenses - 5 year trend





|                           | Arrests |          |  |
|---------------------------|---------|----------|--|
| Group "B" Arrests         | Adult   | Juvenile |  |
| Bad Checks                | 0       | 0        |  |
| Curfew/Vagrancy           | 0       | 0        |  |
| Disorderly Conduct        | 0       | 0        |  |
| DUI                       | 20      | 0        |  |
| Drunkenness               | 0       | 0        |  |
| Family Offense-nonviolent | 0       | 0        |  |
| Liquor Law Violation      | 1       | 1        |  |
| Peeping Tom               | 0       | 0        |  |
| Runaways                  | 0       | 0        |  |
| Trespass                  | 0       | 0        |  |
| All Other Offenses        | 11      | 1        |  |
| Total Group "B"           | 32      | 2        |  |

# **Hailey Police Department**

Population: 8,048 County: Blaine

### Offense Overview

| 205   |
|-------|
| -16.0 |
| 148   |
| 72.2  |
|       |

- Group "A" Crime Rate per 100,000 population 2547.2
- Summary based reporting crime rate per 100,000 population is calculated for other state crime comparisons only.

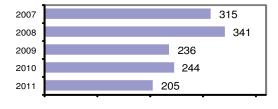
#### **Arrest Overview**

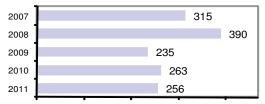
| <ul> <li>Arrest total</li> </ul>          | 256  |
|---|------|
| <ul><li>% change from 2010</li></ul>      | -2.7 |
| <ul> <li>Adult arrest total</li> </ul>    | 169  |
| <ul> <li>Juvenile arrest total</li> </ul> | 87   |

Arrest Rate per 100,000 population 3180.9

|                         | Offenses   |           |       | ests     |
|-------------------------|------------|-----------|-------|----------|
| Group "A" Offenses      | # Reported | # Cleared | Adult | Juvenile |
| Murder                  | 0          | 0         | 0     | 0        |
| Negligent Manslaughter  | 0          | 0         | 0     | 0        |
| Forcible Rape           | 0          | 0         | 0     | 0        |
| Robbery                 | 0          | 0         | 0     | 0        |
| Aggravated Assault      | 20         | 19        | 19    | 1        |
| Burglary                | 30         | 20        | 12    | 12       |
| Larceny                 | 42         | 19        | 2     | 16       |
| Motor Vehicle Theft     | 6          | 2         | 1     | 0        |
| Arson                   | 0          | 0         | 0     | 0        |
| Simple Assault          | 17         | 16        | 10    | 3        |
| Intimidation            | 5          | 5         | 3     | 1        |
| Bribery                 | 0          | 0         | 0     | 0        |
| Counterfeiting/Forgery  | 0          | 0         | 0     | 0        |
| Vandalism               | 24         | 8         | 3     | 4        |
| Drug/Narcotics          | 21         | 21        | 9     | 12       |
| Drug Equipment          | 17         | 17        | 5     | 3        |
| Embezzlement            | 1          | 1         | 0     | 0        |
| Extortion/Blackmail     | 0          | 0         | 0     | 3        |
| Fraud                   | 5          | 4         | 3     | 0        |
| Gambling                | 0          | 0         | 0     | 0        |
| Kidnapping              | 2          | 2         | 1     | 0        |
| Pornography             | 0          | 0         | 0     | 0        |
| Prostitution            | 0          | 0         | 0     | 0        |
| Forcible Sodomy         | 0          | 0         | 0     | 0        |
| Sexual Assault w/Object | 0          | 0         | 0     | 0        |
| Forcible Fondling       | 1          | 1         | 0     | 3        |
| Incest                  | 0          | 0         | 0     | 0        |
| Statutory Rape          | 0          | 0         | 0     | 0        |
| Stolen Property         | 7          | 6         | 4     | 1        |
| Weapon Law Violation    | 7          | 7         | 4     | 3        |
| Total Group "A"         | 205        | 148       | 76    | 62       |

### Total Offenses - 5 year trend





|                           | Arrests |          |  |
|---------------------------|---------|----------|--|
| Group "B" Arrests         | Adult   | Juvenile |  |
| Bad Checks                | 1       | 0        |  |
| Curfew/Vagrancy           | 0       | 0        |  |
| Disorderly Conduct        | 1       | 0        |  |
| DUI                       | 60      | 7        |  |
| Drunkenness               | 0       | 0        |  |
| Family Offense-nonviolent | 1       | 0        |  |
| Liquor Law Violation      | 9       | 10       |  |
| Peeping Tom               | 0       | 0        |  |
| Runaways                  | 0       | 0        |  |
| Trespass                  | 6       | 0        |  |
| All Other Offenses        | 15      | 8        |  |
| Total Group "B"           | 93      | 25       |  |

# **Ketchum Police Department**

Population: 2,719 County: Blaine

### Offense Overview

- Offense total 115
  % change from 2010 -40.1
  # of cleared offenses 45
  Percent cleared 39.1
- Group "A" Crime Rate per 100,000 population 4229.5
- Summary based reporting crime rate per 100,000 population is calculated for other state crime comparisons only.

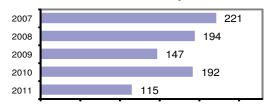
### **Arrest Overview**

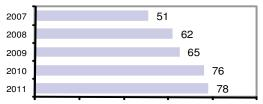
| <ul> <li>Arrest total</li> </ul>          | 78  |
|---|-----|
| <ul><li>% change from 2010</li></ul>      | 2.6 |
| <ul> <li>Adult arrest total</li> </ul>    | 74  |
| <ul> <li>Juvenile arrest total</li> </ul> | 4   |

Arrest Rate per 100,000 population 2868.7

|                         | Offenses   |           | Arre  | ests     |
|-------------------------|------------|-----------|-------|----------|
| Group "A" Offenses      | # Reported | # Cleared | Adult | Juvenile |
| Murder                  | 0          | 0         | 0     | 0        |
| Negligent Manslaughter  | 0          | 0         | 0     | 0        |
| Forcible Rape           | 0          | 0         | 0     | 0        |
| Robbery                 | 0          | 0         | 0     | 1        |
| Aggravated Assault      | 13         | 9         | 4     | 0        |
| Burglary                | 14         | 3         | 3     | 0        |
| Larceny                 | 37         | 9         | 5     | 1        |
| Motor Vehicle Theft     | 2          | 0         | 0     | 0        |
| Arson                   | 0          | 0         | 0     | 0        |
| Simple Assault          | 9          | 7         | 6     | 0        |
| Intimidation            | 3          | 0         | 0     | 0        |
| Bribery                 | 0          | 0         | 0     | 0        |
| Counterfeiting/Forgery  | 0          | 0         | 0     | 0        |
| Vandalism               | 20         | 3         | 0     | 0        |
| Drug/Narcotics          | 7          | 7         | 7     | 1        |
| Drug Equipment          | 3          | 3         | 1     | 0        |
| Embezzlement            | 0          | 0         | 0     | 0        |
| Extortion/Blackmail     | 0          | 0         | 0     | 0        |
| Fraud                   | 3          | 1         | 2     | 0        |
| Gambling                | 0          | 0         | 0     | 0        |
| Kidnapping              | 0          | 0         | 0     | 0        |
| Pornography             | 0          | 0         | 0     | 0        |
| Prostitution            | 0          | 0         | 0     | 0        |
| Forcible Sodomy         | 0          | 0         | 0     | 0        |
| Sexual Assault w/Object | 0          | 0         | 0     | 0        |
| Forcible Fondling       | 1          | 1         | 1     | 0        |
| Incest                  | 0          | 0         | 0     | 0        |
| Statutory Rape          | 0          | 0         | 0     | 0        |
| Stolen Property         | 1          | 1         | 4     | 0        |
| Weapon Law Violation    | 2          | 1         | 1     | 0        |
| Total Group "A"         | 115        | 45        | 34    | 3        |

### Total Offenses - 5 year trend





|                           | Arrests |          |  |
|---------------------------|---------|----------|--|
| Group "B" Arrests         | Adult   | Juvenile |  |
| Bad Checks                | 0       | 0        |  |
| Curfew/Vagrancy           | 0       | 0        |  |
| Disorderly Conduct        | 3       | 0        |  |
| DUI                       | 30      | 0        |  |
| Drunkenness               | 0       | 0        |  |
| Family Offense-nonviolent | 0       | 0        |  |
| Liquor Law Violation      | 4       | 1        |  |
| Peeping Tom               | 0       | 0        |  |
| Runaways                  | 0       | 0        |  |
| Trespass                  | 0       | 0        |  |
| All Other Offenses        | 3       | 0        |  |
| Total Group "B"           | 40      | 1        |  |

page 110

# Sun Valley Police Department

Population: 1,422 County: Blaine

| Offe |      | $\sim$ |    | <del>.</del> . |   |
|------|------|--------|----|----------------|---|
| CHIE | :nse | UV     | en | vie            | w |

| <ul> <li>Offense total</li> </ul>       | 42  |
|---|-----|
| <ul><li>% change from 2010</li></ul>    | 5.0 |
| <ul><li># of cleared offenses</li></ul> | 8   |
| Percent cleared                         | 190 |

- Group "A" Crime Rate per 100,000 population 2953.6
- Summary based reporting crime rate per 100,000 population is calculated for other state crime comparisons only.

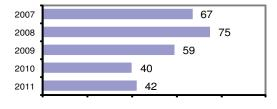
### **Arrest Overview**

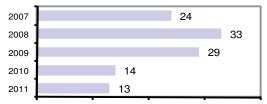
| <ul> <li>Arrest total</li> </ul>          | 13   |
|---|------|
| <ul><li>% change from 2010</li></ul>      | -7.1 |
| <ul> <li>Adult arrest total</li> </ul>    | 12   |
| <ul> <li>Juvenile arrest total</li> </ul> | 1    |
|   |      |

Arrest Rate per 100,000 population 914.2

|                         | Offenses   |           | Arrests |          |
|-------------------------|------------|-----------|---------|----------|
| Group "A" Offenses      | # Reported | # Cleared | Adult   | Juvenile |
| Murder                  | 0          | 0         | 0       | 0        |
| Negligent Manslaughter  | 0          | 0         | 0       | 0        |
| Forcible Rape           | 0          | 0         | 0       | 0        |
| Robbery                 | 0          | 0         | 0       | 0        |
| Aggravated Assault      | 1          | 0         | 0       | 0        |
| Burglary                | 3          | 1         | 1       | 0        |
| Larceny                 | 16         | 0         | 0       | 0        |
| Motor Vehicle Theft     | 1          | 0         | 0       | 0        |
| Arson                   | 1          | 0         | 0       | 0        |
| Simple Assault          | 2          | 2         | 1       | 0        |
| Intimidation            | 0          | 0         | 0       | 0        |
| Bribery                 | 0          | 0         | 0       | 0        |
| Counterfeiting/Forgery  | 0          | 0         | 0       | 0        |
| Vandalism               | 8          | 0         | 0       | 0        |
| Drug/Narcotics          | 3          | 3         | 1       | 0        |
| Drug Equipment          | 2          | 2         | 0       | 0        |
| Embezzlement            | 0          | 0         | 0       | 0        |
| Extortion/Blackmail     | 0          | 0         | 0       | 0        |
| Fraud                   | 5          | 0         | 0       | 0        |
| Gambling                | 0          | 0         | 0       | 0        |
| Kidnapping              | 0          | 0         | 0       | 0        |
| Pornography             | 0          | 0         | 0       | 0        |
| Prostitution            | 0          | 0         | 0       | 0        |
| Forcible Sodomy         | 0          | 0         | 0       | 0        |
| Sexual Assault w/Object | 0          | 0         | 0       | 0        |
| Forcible Fondling       | 0          | 0         | 0       | 0        |
| Incest                  | 0          | 0         | 0       | 0        |
| Statutory Rape          | 0          | 0         | 0       | 0        |
| Stolen Property         | 0          | 0         | 0       | 0        |
| Weapon Law Violation    | 0          | 0         | 0       | 0        |
| Total Group "A"         | 42         | 8         | 3       | 0        |

### Total Offenses - 5 year trend





|                           | Arrests |          |  |
|---------------------------|---------|----------|--|
| Group "B" Arrests         | Adult   | Juvenile |  |
| Bad Checks                | 0       | 0        |  |
| Curfew/Vagrancy           | 0       | 0        |  |
| Disorderly Conduct        | 0       | 0        |  |
| DUI                       | 6       | 1        |  |
| Drunkenness               | 0       | 0        |  |
| Family Offense-nonviolent | 0       | 0        |  |
| Liquor Law Violation      | 3       | 0        |  |
| Peeping Tom               | 0       | 0        |  |
| Runaways                  | 0       | 0        |  |
| Trespass                  | 0       | 0        |  |
| All Other Offenses        | 0       | 0        |  |
| Total Group "B"           | 9       | 1        |  |

# **Blaine County Sheriff**

Population: 7,111 County: Blaine

| Offense Overview                        |      |
|---|------|
| <ul> <li>Offense total</li> </ul>       | 117  |
| <ul><li>% change from 2010</li></ul>    | 18.2 |
| <ul><li># of cleared offenses</li></ul> | 57   |
| <ul> <li>Percent cleared</li> </ul>     | 48.7 |
| • Group "A" Crime Bate                  |      |

per 100,000 population 1645.3

 Summary based reporting crime rate per 100,000 population is calculated for other state crime comparisons only.
 717.2

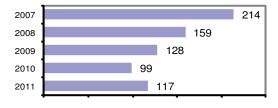
### **Arrest Overview**

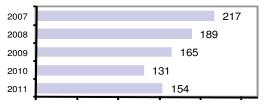
| <ul> <li>Arrest total</li> </ul>          | 154  |
|---|------|
| <ul><li>% change from 2010</li></ul>      | 17.6 |
| <ul> <li>Adult arrest total</li> </ul>    | 132  |
| <ul> <li>Juvenile arrest total</li> </ul> | 22   |

Arrest Rate per 100,000 population 2165.7

|                         |            | nses      |       | ests     |
|-------------------------|------------|-----------|-------|----------|
| Group "A" Offenses      | # Reported | # Cleared | Adult | Juvenile |
| Murder                  | 0          | 0         | 0     | 0        |
| Negligent Manslaughter  | 0          | 0         | 0     | 0        |
| Forcible Rape           | 0          | 0         | 0     | 0        |
| Robbery                 | 0          | 0         | 0     | 0        |
| Aggravated Assault      | 5          | 5         | 1     | 0        |
| Burglary                | 14         | 4         | 3     | 0        |
| Larceny                 | 22         | 1         | 0     | 0        |
| Motor Vehicle Theft     | 6          | 2         | 1     | 0        |
| Arson                   | 4          | 2         | 0     | 0        |
| Simple Assault          | 11         | 9         | 6     | 1        |
| Intimidation            | 5          | 2         | 1     | 2        |
| Bribery                 | 0          | 0         | 0     | 0        |
| Counterfeiting/Forgery  | 0          | 0         | 0     | 0        |
| Vandalism               | 17         | 9         | 1     | 0        |
| Drug/Narcotics          | 12         | 12        | 12    | 3        |
| Drug Equipment          | 10         | 9         | 1     | 1        |
| Embezzlement            | 0          | 0         | 0     | 0        |
| Extortion/Blackmail     | 1          | 1         | 0     | 0        |
| Fraud                   | 6          | 0         | 0     | 0        |
| Gambling                | 0          | 0         | 0     | 0        |
| Kidnapping              | 0          | 0         | 0     | 0        |
| Pornography             | 0          | 0         | 0     | 0        |
| Prostitution            | 0          | 0         | 0     | 0        |
| Forcible Sodomy         | 0          | 0         | 0     | 0        |
| Sexual Assault w/Object | 0          | 0         | 0     | 0        |
| Forcible Fondling       | 3          | 0         | 0     | 0        |
| Incest                  | 0          | 0         | 0     | 0        |
| Statutory Rape          | 0          | 0         | 0     | 0        |
| Stolen Property         | 1          | 1         | 0     | 0        |
| Weapon Law Violation    | 0          | 0         | 0     | 0        |
| Total Group "A"         | 117        | 57        | 26    | 7        |

### Total Offenses - 5 year trend





| ı                         |         |          |
|---------------------------|---------|----------|
|                           | Arrests |          |
| Group "B" Arrests         | Adult   | Juvenile |
| Bad Checks                | 0       | 0        |
| Curfew/Vagrancy           | 0       | 0        |
| Disorderly Conduct        | 1       | 0        |
| DUI                       | 49      | 0        |
| Drunkenness               | 0       | 0        |
| Family Offense-nonviolent | 0       | 0        |
| Liquor Law Violation      | 7       | 9        |
| Peeping Tom               | 0       | 0        |
| Runaways                  | 0       | 0        |
| Trespass                  | 1       | 0        |
| All Other Offenses        | 48      | 6        |
| Total Group "B"           | 106     | 15       |

Agency/County Information

page 112

2011 Crime In Idaho

# **Blaine County Total**

Population: 21,612 County: Blaine

| Offense Overview                  |     |
|-----------------------------------|-----|
| <ul> <li>Offense total</li> </ul> | 539 |
|                                   |     |

% change from 2010# of cleared offensesPercent cleared53.8

 Group "A" Crime Rate per 100,000 population 2494.0

 Summary based reporting crime rate per 100,000 population is calculated for other state crime comparisons only. 1244.7

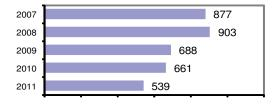
### **Arrest Overview**

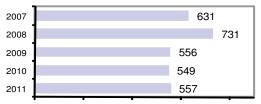
| <ul> <li>Arrest total</li> </ul>          | 557 |
|---|-----|
| <ul><li>% change from 2010</li></ul>      | 1.5 |
| <ul> <li>Adult arrest total</li> </ul>    | 438 |
| <ul> <li>Juvenile arrest total</li> </ul> | 119 |

Arrest Rate per 100,000 population 2577.3

|                         | Offe       | nses      | Arre  | ests     |
|-------------------------|------------|-----------|-------|----------|
| Group "A" Offenses      | # Reported | # Cleared | Adult | Juvenile |
| Murder                  | 0          | 0         | 0     | 0        |
| Negligent Manslaughter  | 0          | 0         | 0     | 0        |
| Forcible Rape           | 0          | 0         | 0     | 0        |
| Robbery                 | 0          | 0         | 0     | 1        |
| Aggravated Assault      | 42         | 35        | 26    | 1        |
| Burglary                | 74         | 31        | 19    | 12       |
| Larceny                 | 133        | 33        | 7     | 18       |
| Motor Vehicle Theft     | 15         | 4         | 2     | 0        |
| Arson                   | 5          | 2         | 0     | 0        |
| Simple Assault          | 41         | 35        | 24    | 4        |
| Intimidation            | 14         | 7         | 4     | 3        |
| Bribery                 | 0          | 0         | 0     | 0        |
| Counterfeiting/Forgery  | 0          | 0         | 1     | 0        |
| Vandalism               | 74         | 22        | 4     | 5        |
| Drug/Narcotics          | 53         | 53        | 37    | 16       |
| Drug Equipment          | 41         | 40        | 9     | 5        |
| Embezzlement            | 1          | 1         | 1     | 0        |
| Extortion/Blackmail     | 1          | 1         | 3     | 3        |
| Fraud                   | 19         | 5         | 5     | 0        |
| Gambling                | 0          | 0         | 0     | 0        |
| Kidnapping              | 2          | 2         | 1     | 0        |
| Pornography             | 0          | 0         | 0     | 0        |
| Prostitution            | 0          | 0         | 0     | 0        |
| Forcible Sodomy         | 0          | 0         | 0     | 0        |
| Sexual Assault w/Object | 0          | 0         | 0     | 0        |
| Forcible Fondling       | 5          | 2         | 1     | 3        |
| Incest                  | 0          | 0         | 0     | 0        |
| Statutory Rape          | 0          | 0         | 1     | 0        |
| Stolen Property         | 9          | 8         | 8     | 1        |
| Weapon Law Violation    | 10         | 9         | 5     | 3        |
| Total Group "A"         | 539        | 290       | 158   | 75       |

### Total Offenses - 5 year trend





|                           | Arrests |          |  |
|---------------------------|---------|----------|--|
| Group "B" Arrests         | Adult   | Juvenile |  |
| Bad Checks                | 1       | 0        |  |
| Curfew/Vagrancy           | 0       | 0        |  |
| Disorderly Conduct        | 5       | 0        |  |
| DUI                       | 165     | 8        |  |
| Drunkenness               | 0       | 0        |  |
| Family Offense-nonviolent | 1       | 0        |  |
| Liquor Law Violation      | 24      | 21       |  |
| Peeping Tom               | 0       | 0        |  |
| Runaways                  | 0       | 0        |  |
| Trespass                  | 7       | 0        |  |
| All Other Offenses        | 77      | 15       |  |
| Total Group "B"           | 280     | 44       |  |