Crimes Against Society



Statewide Profile

Data counts represent each offense within a reported crime incident.

Crimes Against Society

Offenses Reported 15,856
Change from 2010 7.9%
Rate per 100,000* 1001.6
Total Arrests 10,045,

"Crimes Against Society" represent society's prohibition against engaging in certain types of activity. For reporting purposes under the UCR/NIBRS rules and guidelines, all victims of crimes against society are classified as "society" victims. Individual data on persons directly and/or indirectly affected by a crime against society, such as pornography, is not collected.

Society Crime Locations
"Top Five"
Highway/Road
Residence
School
Parking Lot/Garage
Field/Woods

Most frequent month of crime occurrence was March; least frequent was February.

85.0% of society crime incidents indicated suspect(s) used alcohol and/or drugs during commission of crime.

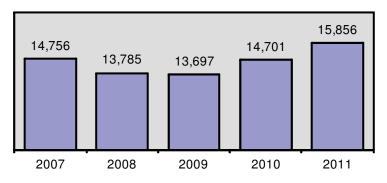
Crimes Against Society Ca	tegory
<u>Offenses</u>	Distribution
Drug/Narcotic Violation	49.8
Drug Equipment Violation	42.7
Gambling Offenses	.01
Pornography/Obscene Material	1.1
Prostitution Offenses	0.1
Weapon Law Violations	6.3

Type of Criminal Activity Activity **Distribution** Possessing/Concealing 89.6 Using/Consuming 16.6 Distributing/Selling 5.5 Cultivation/Manufacturing 0.7 Buying/Receiving 0.7 Transporting/Importing 0.9 Operating/Promoting 0.5

0.3

Exploiting Children

Total Crimes Against Society 5 Year Trend



^{*} Adjusted population base: 1,583,018.

2011 Crimes Against Society

Drug/Narcotic Violations

Definition

- The unlawful cultivation, manufacture, distribution, sale, purchase, use, possession, transportation, or importation of any controlled drug or narcotic substance -

Drug/Narcotic Violations

7.897
Ź.0%
498.9
7,040

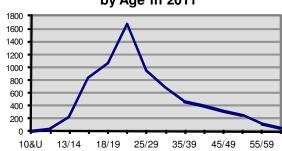
38.7% of adult drug/narcotic arrests were between the ages of 18-24 years of age.

90.6% of drug/narcotic violation incidents indicated suspect(s) used alcohol and/or drugs during commission of crime.

Type of Criminal Activity Activity Distribution Possessing/Concealing 86.6 Using/Consuming 17.6 Distributing/Selling 9.5 Cultivating/Manufacturing 1.1 Buying/Receiving 1.0 Transporting/Importing 1.1 Operating/Promoting 0.2 Exploiting Children .05

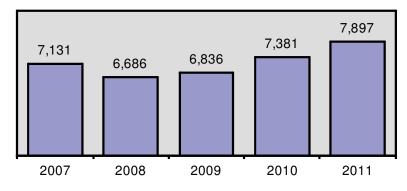
15.2% of drug/narcotic arrestees were juveniles.

Drug/Narcotic Arrests by Age in 2011



Arrestee Information Adult Juvenile Female Male Female Male Race White 196 4,154 1,313 786 Black 100 16 9 3 Indian 55 20 9 2 Asian 23 6 5 0 Unknown 220 60 44 19 Ethnicity Non Hispanic 3,767 1.244 672 179 Hispanic 506 84 129 22 Unknown 87 279 52 19

Drug/Narcotics Violations 5 Year Trend



* Adjusted population base: 1,583,018.

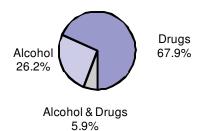
2011 Drug/Narcotic Violations

Usage of Drugs and/or Alcohol

21.5% of the total Group "A" incidents reported in 2011 indicated drug and/or alcohol usage during the commission of a crime.

1.3% increase from last year's suspected drug and/or alcohol usage during the commission of Group "A" incidents.

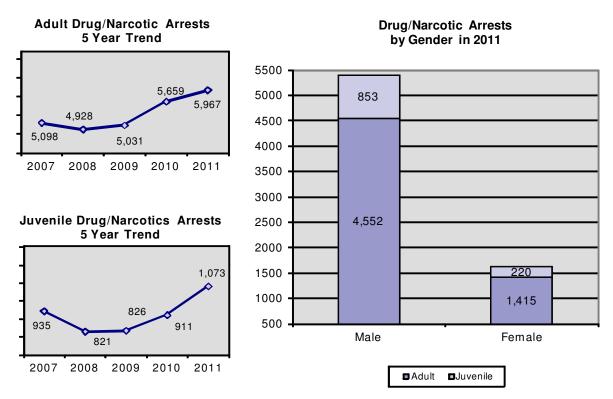
Drug/Alcohol Usage in 2011



Reported Group "A" Incidents in which the Offender (s) was Suspected of Using Drugs and/or Alcohol in the Commission of the Crime

	Suspected of	Suspected of	Suspected of Using	Total Incidents of	Suspected
Group "A" Offenses	Using Alcohol	Using Drugs	Drugs and Alcohol	Suspected Usage	Usage %
Murder	5	1	1	7	22.6%
Forcible Rape	85	15	6	106	24.4%
Robbery	18	3	0	21	11.4%
Aggravated Assault	495	70	19	584	24.0%
Burglary/B & E	103	60	9	172	2.6%
Larceny/Theft Offenses	289	193	12	494	2.0%
Motor Vehicle Theft	32	9	2	43	3.4%
Arson	4	1	0	5	2.3%
Simple Assault	1,943	218	62	2,223	18.1%
Intimidation	53	7	2	62	5.1%
Bribery	0	0	0	0	0.0%
Counterfeiting/Forgery	1	15	0	16	2.0%
Destruction of Property	348	36	10	394	3.5%
Drug/Narcotic	545	6,134	477	7,156	90.6%
Drug Equipment	505	5,021	432	5,958	88.0%
Embezzlement	0	1	0	1	0.6%
Extortion/Blackmail	0	0	0	0	0.0%
Fraud Offenses	19	33	0	52	1.7%
Gambling Offenses	1	0	0	1	50.0%
Kidnapping/Abduction	25	10	3	38	20.9%
Pornography	2	3	1	6	3.5%
Prostitution	1	1	0	2	10.0%
Forcible Sodomy	3	1	0	4	5.3%
Sexual Assault w/Obj.	12	3	1	16	22.9%
Forcible Fondling	32	4	1	37	4.2%
Incest	0	0	0	0	0.0%
Statutory Rape	4	0	0	4	3.3%
Stolen Property	8	38	1	47	11.3%
Weapon Law	121	163	12	296	29.8%

2011 Drug/Narcotic Violations



Drugs Seized in Idaho

Type of Drug	2011 Measurements *	2010 Measurements *
"Crack"	36.1 grams	50.3 grams
Cocaine	2775.3 grams	1231.7 grams
Hashish	758.0 grams	251.8 grams
Heroin	496.7 grams	138.3 grams
Marijuana	176,884.3 lbs; 5,267 plants	220,878.8 lbs; 4,913 plants
LSD	7.7 lbs	43.9 grams
Amphetamines &		
Methamphetamines	50.2 lbs; 310.6 du	44.4 lbs; 173.1 du
Morphine	5.9 grams	663.2 grams
Opium	9 plants;13 du	19 plants; 242 du
Barbituates	371 du	360 du
Other Hallucinogens	36.7 lbs; 688.4 du	3.8 lbs; 518 du
Other Narcotics	975.9 grams;8139.5 du	359.7 grams; 9,880.7 du
Other Stimulants	8.5 grams; 265.0 du	23 grams; 358.8 du
Other Depressants	397.0 du	1,150.5 du
Other Drugs	236.2 lbs	405 grams
Unknown Drug Type	7.0 lbs;1440.5 du	2.8 lbs; 918.8 du

Drug Equipment Violations

Definition

-The unlawful manufacture, sale, purchase, possession, or transportation of equipment or devices utilized in preparing and/or using drugs or narcotics -

Drug Equipment Violations

Offenses Reported 6,774
Change from 2010 10.8%
Rate per 100,000* 427.9
Total Arrests 2,489

This offense includes the operation of "meth labs." Seized materials used to produce any illegal controlled substance would be classified under drug equipment violation.

	ed Value of oment Seized
2007	\$74,314
2008	\$47,450
2009	\$56,516
2010	\$58,694
2011	\$63,892
\	,

luvonilo

Type of Criminal Activity

<u>Activity</u>	Distribution
Possessing/Concealing	95.2
Using/Consuming	16.0
Cultivating/Manufacturing	0.3
Distributing/Selling	1.3
Transporting/Importing	0.8
Operating/Promoting	0.3
Buying/Receiving	0.3
Exploiting Children	0
\	

88.0% of drug equipment incidents indicated suspect(s) used alcohol and/or drugs during commission of crime.

,	Arrestee Information	
	Adult	,

	A	duil	Juv	eniie
Race	Male	Female	Male	Female
White	1,433	481	323	58
Black	29	2	7	2
Indian	23	17	7	2
Asian	6	2	3	0
Unknown	58	17	13	6
Ethnicity				
Non Hispanic	1,303	446	277	54
Hispanic	139	42	56	6
\ Unknown	107	31	20	8/

16.9% of drug equipment arrestees were juveniles.

Gambling Offenses

Definition

Unlawfully bet or wager money or something else of value; assist, promote, or operate a game
of chance for money or some other stakes; possess or transmit wagering information;
manufacture, sell, purchase, possess, or transport gambling equipment, devices, or goods;
or tamper with the outcome of a sporting event or contest to gain a gambling advantage -

Gambling Offenses

Offenses Reported 2
Change from 2010 0%
Rate per 100,000* 0.1
(Total Arrests 0

Gambling Offenses by Category

Classification	Reported
Operating/Promoting/Assisting	1
Gambling Equipment	0
Betting/Wagering	1

^{*} Adjusted population base: 1,583,018.

Pornography/Obscene Material

Definition

- The violation of laws or ordinances prohibiting the manufacturing, publishing, sale, purchase, or possession of sexually explicit material, i.e., literature, photographs, etc. -

Pornography/Obscene Material

Offenses Reported	171
Change from 2010	37.9%
Rate per 100,000*	10.8
Total Arrests	34

Type of Criminal Activity

<u>Activity</u>	Distribution
Possessing/Concealing	66.7
Distributing/Selling	10.5
Exploiting Children	24.6
Operating/Promoting	4.1
Buying/Receiving	1.2
Transporting	4.1
Cultivating	2.9
\Using/Consuming	6.4

Arrestee Information

	Adult		Juv	enile
<u>Race</u>	Male	Female	Male	Female
White	23	1	6	1
Black	0	0	0	0
Indian	0	0	0	0
Asian	0	0	0	0
Unknown	1	0	0	2
Ethnicity				
Non Hispanic	22	1	5	2
Hispanic	1	0	1	0
Unknown	1	0	0	1/

31.0% of pornography/obscene material incidents were classified as computer crime.

Prostitution Offense

Definition

- To unlawfully engage in or promote sexual activities for profit -

Prostitution Offenses

Offenses Reported	20
Change from 2010	17.6%
Rate per 100,000*	1.3
Total Arrests	18
`	,

These offenses are categorized under two types of criminal activity: 1) Prostitution, which is to unlawfully engage in sexual relations for profit. 2) Assisting/promoting prostitution, which is defined as to solicit customers or transport persons for prostitution purposes; to own, manage, or operate a dwelling or other establishment for the purpose of providing a place where prostitution is performed; or to otherwise assist or promote prostitution.

Prostitution Offenses by Category

Classification	Reported
Prostitution	19
Assisting/Promote	1

Arrestee Information

	Adult		Juvenile	
Race	Male	Female	Male	Female
White	13	5	0	0
Black	0	0	0	0
Indian	0	0	0	0
Asian	0	0	0	0
Unknown	U	0	0	0
Ethnicity				
Non Hispanic	9	5	0	0
Hispanic	3	0	0	0
\ Unknown	1	0	0	0/

^{*} Adjusted population base: 1,583,018.

Weapon Law Violations

Definition

- The violation of laws or ordinances prohibiting the manufacturing, sale, purchase, transportation, possession, concealment, or use of firearms, cutting instruments, explosives, incendiary devices, or other deadly weapons -

Weapon Law Violations

Offenses Reported 992
Change from 2010 -6.7%
Rate per 100,000* 62.7
Total Arrests 464

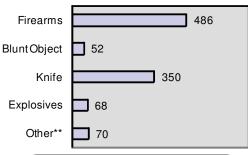
22.4% of weapon law violation arrestees were juveniles.

Weapon Law Arrests by Age in 2011



1

Weapons Law Violations by Type of Weapon in 2011



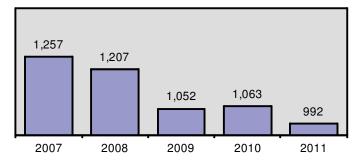
Type of Criminal Activity

<u>Activity</u>	<u>Distribution</u>
Possessing/Concealing	81.9
Using/Consuming	15.7
Operating/Promoting	3.9
Transporting/Importing	0.1
Cultivating/Manufacturing	0.6
Distributing/Selling	0.8
Buying/Receiving	0.3
Exploiting Children	0/

50.3% of the weapons identified in weapon law violations were firearms, of which 9.1% were classified as automatic.

Arrestee Information					
	Adult		Juvenile		
Race	Male	Female	Male	Female	
White	313	26	89	5	
Black	7	0	2	0	
Indian	2	0	0	1	
Asian	0	0	0	0	
Unknown	12	0	7	0	
Ethnicity					
Non Hispanic	247	23	71	6	
Hispanic	69	3	18	0	
Unknown	18	0	9	l 9/	

Weapon Law Violations 5 Year Trend



^{*} Adjusted population base: 1,583,018. ** Other excludes personal (hand, fist, feet, etc.) weapon.