## Agency 2011 Crime Report

# **Challis Police Department**

Population: 1,093 County: Custer

#### Offense Overview

<ul> <li>Offense total</li> </ul>	25
<ul><li>% change from 2010</li></ul>	N/A
<ul><li># of cleared offenses</li></ul>	11
<ul> <li>Percent cleared</li> </ul>	44.0

- Group "A" Crime Rate per 100,000 population 2287.3
- Summary based reporting crime rate per 100,000 population is calculated for other state crime comparisons only.

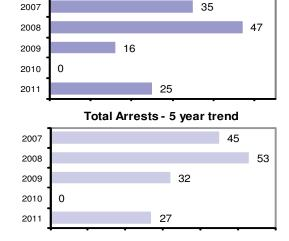
#### **Arrest Overview**

<ul> <li>Arrest total</li> </ul>	27
% change from 2010	N/A
<ul> <li>Adult arrest total</li> </ul>	24
<ul> <li>Juvenile arrest total</li> </ul>	3

Arrest Rate per 100,000 population 2470.3

	Offenses		Arrests	
Group "A" Offenses	# Reported	# Cleared	Adult	Juvenile
Murder	0	0	0	0
Negligent Manslaughter	0	0	0	0
Forcible Rape	0	0	0	0
Robbery	0	0	0	0
Aggravated Assault	2	2	2	0
Burglary	0	0	0	0
Larceny	9	2	1	0
Motor Vehicle Theft	0	0	0	0
Arson	0	0	0	0
Simple Assault	5	3	3	0
Intimidation	1	0	0	0
Bribery	0	0	0	0
Counterfeiting/Forgery	0	0	0	0
Vandalism	6	2	1	1
Drug/Narcotics	1	1	0	2
Drug Equipment	1	1	1	0
Embezzlement	0	0	0	0
Extortion/Blackmail	0	0	0	0
Fraud	0	0	0	0
Gambling	0	0	0	0
Kidnapping	0	0	0	0
Pornography	0	0	0	0
Prostitution	0	0	0	0
Forcible Sodomy	0	0	0	0
Sexual Assault w/Object	0	0	0	0
Forcible Fondling	0	0	0	0
Incest	0	0	0	0
Statutory Rape	0	0	0	0
Stolen Property	0	0	0	0
Weapon Law Violation	0	0	0	0
Total Group "A"	25	11	8	3

### Total Offenses - 5 year trend



	Arrests	
Group "B" Arrests	Adult	Juvenile
Bad Checks	0	0
Curfew/Vagrancy	0	0
Disorderly Conduct	0	0
DUI	5	0
Drunkenness	0	0
Family Offense-nonviolent	0	0
Liquor Law Violation	2	0
Peeping Tom	0	0
Runaways	0	0
Trespass	0	0
All Other Offenses	9	0
Total Group "B"	16	0

## Agency 2011 Crime Report

# **Custer County Sheriff**

Population: 3,323 County: Custer

#### Offense Overview

<ul> <li>Offense total</li> </ul>	38
<ul><li>% change from 2010</li></ul>	N/A
• # of cleared offenses	15
<ul> <li>Percent cleared</li> </ul>	39.5

- Group "A" Crime Rate per 100,000 population 1143.5
- Summary based reporting crime rate per 100,000 population is calculated for other state crime comparisons only.
   571.8

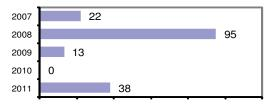
#### **Arrest Overview**

<ul> <li>Arrest total</li> </ul>	57
% change from 2010	N/A
Adult arrest total	52
<ul> <li>Juvenile arrest total</li> </ul>	5

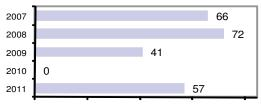
Arrest Rate per 100,000 population 1715.3

	Offenses		Arre	ests
Group "A" Offenses	# Reported	# Cleared	Adult	Juvenile
Murder	0	0	0	0
Negligent Manslaughter	0	0	0	0
Forcible Rape	0	0	0	0
Robbery	0	0	0	0
Aggravated Assault	1	1	1	0
Burglary	3	1	1	0
Larceny	12	0	0	0
Motor Vehicle Theft	3	2	2	0
Arson	0	0	0	0
Simple Assault	3	2	2	0
Intimidation	2	1	0	0
Bribery	0	0	0	0
Counterfeiting/Forgery	1	1	1	0
Vandalism	6	2	2	0
Drug/Narcotics	1	1	1	0
Drug Equipment	1	1	1	0
Embezzlement	0	0	0	0
Extortion/Blackmail	0	0	0	0
Fraud	2	0	0	0
Gambling	0	0	0	0
Kidnapping	2	2	1	0
Pornography	0	0	0	0
Prostitution	0	0	0	0
Forcible Sodomy	0	0	0	0
Sexual Assault w/Object	0	0	0	0
Forcible Fondling	1	1	1	0
Incest	0	0	0	0
Statutory Rape	0	0	0	0
Stolen Property	0	0	0	0
Weapon Law Violation	0	0	0	0
Total Group "A"	38	15	13	0

### Total Offenses - 5 year trend



### Total Arrests - 5 year trend



	Arrests		
Group "B" Arrests	Adult	Juvenile	
Bad Checks	0	0	
Curfew/Vagrancy	0	0	
Disorderly Conduct	3	0	
DUI	6	0	
Drunkenness	0	0	
Family Offense-nonviolent	0	0	
Liquor Law Violation	5	4	
Peeping Tom	0	0	
Runaways	0	0	
Trespass	2	0	
All Other Offenses	23	1	
Total Group "B"	39	5	

Agency/County Information

page 143

2011 Crime In Idaho

# Agency 2011 Crime Report

# **Custer County Total**

Population: 4,416 County: Custer

Arrests

Offenses

0

0

0

0

63

		Group "A" Offenses	# Reported	# Cleared	Adult	Juvenile
		Murder	0	0	0	0
Offense Overview		Negligent Manslaughter	0	0	0	0
<ul> <li>Offense total</li> </ul>	63	Forcible Rape	0	0	0	0
<ul><li>% change from 2010</li></ul>	N/A	Robbery	0	0	0	0
<ul><li># of cleared offenses</li></ul>	26	Aggravated Assault	3	3	3	0
<ul> <li>Percent cleared</li> </ul>	41.3	Burglary	3	1	1	0
		Larceny	21	2	1	0
<ul> <li>Group "A" Crime Rate</li> </ul>		Motor Vehicle Theft	3	2	2	0
per 100,000 population	1426.6	Arson	0	0	0	0
		Simple Assault	8	5	5	0
<ul> <li>Summary based reporting</li> </ul>	ng	Intimidation	3	1	0	0
crime rate per 100,000		Bribery	0	0	0	0
population is calculated		Counterfeiting/Forgery	1	1	1	0
for other state crime		Vandalism	12	4	3	1
comparisons only.	679.3	Drug/Narcotics	2	2	1	2
		Drug Equipment	2	2	2	0
		Embezzlement	0	0	0	0
		Extortion/Blackmail	0	0	0	0
Arrest Overview		Fraud	2	0	0	0
<ul> <li>Arrest total</li> </ul>	84	Gambling	0	0	0	0
<ul><li>% change from 2010</li></ul>	N/A	Kidnapping	2	2	1	0
<ul> <li>Adult arrest total</li> </ul>	76	Pornography	0	0	0	0
<ul> <li>Juvenile arrest total</li> </ul>	8	Prostitution	0	0	0	0
		Forcible Sodomy	0	0	0	0
<ul> <li>Arrest Rate per</li> </ul>		Sexual Assault w/Object	0	0	0	0
100,000 population	1902.2	Forcible Fondling	1	1	1	0

Incest

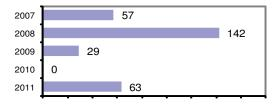
Statutory Rape

Stolen Property

Total Group "A"

Weapon Law Violation

### Total Offenses - 5 year trend



Total Arrests - 5 year trend				
2007		111		
2008		125		
2009	73			
2010	0			
2011	84			

	Arrests	
Group "B" Arrests	Adult	Juvenile
Bad Checks	0	0
Curfew/Vagrancy	0	0
Disorderly Conduct	3	0
DUI	11	0
Drunkenness	0	0
Family Offense-nonviolent	0	0
Liquor Law Violation	7	4
Peeping Tom	0	0
Runaways	0	0
Trespass	2	0
All Other Offenses	32	1
Total Group "B"	55	5

0

0

Agency/County Information

page 144

0

0

0

0

0

0

0

0