## Agency 2011 Crime Report

# **Mountain Home Police Department**

Population: 14,363 County: Elmore

#### Offense Overview

<ul> <li>Offense total</li> </ul>	871
<ul><li>% change from 2010</li></ul>	-20.5
<ul><li># of cleared offenses</li></ul>	303
<ul> <li>Percent cleared</li> </ul>	34.8

- Group "A" Crime Rate per 100,000 population 6064.2
- Summary based reporting crime rate per 100,000 population is calculated for other state crime comparisons only. 2081.7

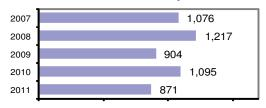
#### **Arrest Overview**

<ul> <li>Arrest total</li> </ul>	595
<ul><li>% change from 2010</li></ul>	3.8
<ul> <li>Adult arrest total</li> </ul>	489
<ul> <li>Juvenile arrest total</li> </ul>	106

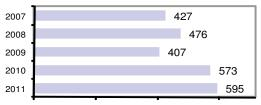
Arrest Rate per 100,000 population 4142.6

	Offenses		Arre	ests
Group "A" Offenses	# Reported	# Cleared	Adult	Juvenile
Murder	0	0	0	0
Negligent Manslaughter	0	0	0	0
Forcible Rape	4	1	0	0
Robbery	0	0	0	0
Aggravated Assault	38	21	14	2
Burglary	40	2	3	0
Larceny	207	25	13	5
Motor Vehicle Theft	5	1	1	0
Arson	5	1	0	3
Simple Assault	226	148	68	12
Intimidation	16	6	1	0
Bribery	1	0	0	0
Counterfeiting/Forgery	7	0	0	0
Vandalism	173	9	2	0
Drug/Narcotics	37	31	19	3
Drug Equipment	41	39	15	3
Embezzlement	1	0	0	0
Extortion/Blackmail	0	0	0	0
Fraud	37	3	2	0
Gambling	0	0	0	0
Kidnapping	5	3	1	0
Pornography	0	0	0	0
Prostitution	0	0	0	0
Forcible Sodomy	0	0	0	0
Sexual Assault w/Object	0	0	0	0
Forcible Fondling	10	5	2	1
Incest	0	0	0	0
Statutory Rape	2	0	0	0
Stolen Property	4	1	1	0
Weapon Law Violation	12	7	2	1
Total Group "A"	871	303	144	30

### Total Offenses - 5 year trend



### Total Arrests - 5 year trend



	Arrests		
Group "B" Arrests	Adult	Juvenile	
Bad Checks	0	0	
Curfew/Vagrancy	1	12	
Disorderly Conduct	13	0	
DUI	129	2	
Drunkenness	0	0	
Family Offense-nonviolent	0	0	
Liquor Law Violation	69	20	
Peeping Tom	0	0	
Runaways	0	22	
Trespass	6	2	
All Other Offenses	127	18	
Total Group "B"	345	76	

## Agency 2011 Crime Report

## **Elmore County Sheriff**

Population: 12,974 County: Elmore

Offense Overview	
<ul> <li>Offense total</li> </ul>	187
<ul><li>% change from 2010</li></ul>	-6.5

% change from 2010# of cleared offensesPercent cleared21.9

• Group "A" Crime Rate per 100,000 population 1441.3

 Summary based reporting crime rate per 100,000 population is calculated for other state crime comparisons only.

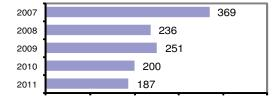
#### **Arrest Overview**

Arrest total
% change from 2010
Adult arrest total
Juvenile arrest total
5

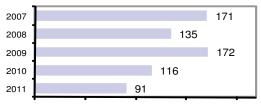
Arrest Rate per 100,000 population 701.4

	Offenses			ests
Group "A" Offenses	# Reported	# Cleared	Adult	Juvenile
Murder	0	0	1	0
Negligent Manslaughter	0	0	0	0
Forcible Rape	1	0	0	0
Robbery	0	0	0	0
Aggravated Assault	14	8	2	0
Burglary	18	1	2	0
Larceny	49	1	0	0
Motor Vehicle Theft	1	0	0	0
Arson	1	1	1	0
Simple Assault	19	15	11	0
Intimidation	7	3	0	0
Bribery	0	0	0	0
Counterfeiting/Forgery	1	0	0	0
Vandalism	47	3	0	0
Drug/Narcotics	5	4	4	0
Drug Equipment	5	4	2	0
Embezzlement	0	0	0	0
Extortion/Blackmail	0	0	0	0
Fraud	15	0	0	0
Gambling	0	0	0	0
Kidnapping	1	1	1	0
Pornography	1	0	0	0
Prostitution	0	0	0	0
Forcible Sodomy	0	0	0	0
Sexual Assault w/Object	0	0	0	0
Forcible Fondling	0	0	1	0
Incest	0	0	0	0
Statutory Rape	0	0	0	0
Stolen Property	0	0	0	0
Weapon Law Violation	2	0	0	0
Total Group "A"	187	41	25	0

### Total Offenses - 5 year trend



### Total Arrests - 5 year trend



	Arrests		
Group "B" Arrests	Adult	Juvenile	
Bad Checks	0	0	
Curfew/Vagrancy	0	0	
Disorderly Conduct	0	0	
DUI	32	0	
Drunkenness	0	0	
Family Offense-nonviolent	4	0	
Liquor Law Violation	0	0	
Peeping Tom	0	0	
Runaways	0	5	
Trespass	0	0	
All Other Offenses	25	0	
Total Group "B"	61	5	

## Agency 2011 Crime Report

## **Elmore County Total**

Population: 27,337 County: Elmore

Offense Overview	
<ul> <li>Offense total</li> </ul>	1,058

% change from 2010# of cleared offensesPercent cleared32.5

• Group "A" Crime Rate per 100,000 population 3870.2

 Summary based reporting crime rate per 100,000 population is calculated for other state crime comparisons only. 1401.0

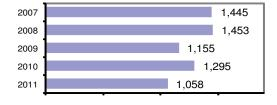
#### **Arrest Overview**

<ul> <li>Arrest total</li> </ul>	686
% change from 2010	-0.4
<ul> <li>Adult arrest total</li> </ul>	575
<ul> <li>Juvenile arrest total</li> </ul>	111

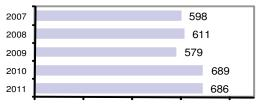
Arrest Rate per 100,000 population 2509.4

	Offenses			ests
Group "A" Offenses	# Reported	# Cleared	Adult	Juvenile
Murder	0	0	1	0
Negligent Manslaughter	0	0	0	0
Forcible Rape	5	1	0	0
Robbery	0	0	0	0
Aggravated Assault	52	29	16	2
Burglary	58	3	5	0
Larceny	256	26	13	5
Motor Vehicle Theft	6	1	1	0
Arson	6	2	1	3
Simple Assault	245	163	79	12
Intimidation	23	9	1	0
Bribery	1	0	0	0
Counterfeiting/Forgery	8	0	0	0
Vandalism	220	12	2	0
Drug/Narcotics	42	35	23	3
Drug Equipment	46	43	17	3
Embezzlement	1	0	0	0
Extortion/Blackmail	0	0	0	0
Fraud	52	3	2	0
Gambling	0	0	0	0
Kidnapping	6	4	2	0
Pornography	1	0	0	0
Prostitution	0	0	0	0
Forcible Sodomy	0	0	0	0
Sexual Assault w/Object	0	0	0	0
Forcible Fondling	10	5	3	1
Incest	0	0	0	0
Statutory Rape	2	0	0	0
Stolen Property	4	1	1	0
Weapon Law Violation	14	7	2	1
Total Group "A"	1,058	344	169	30

### Total Offenses - 5 year trend



### Total Arrests - 5 year trend



	Arrests		
Group "B" Arrests	Adult	Juvenile	
Bad Checks	0	0	
Curfew/Vagrancy	1	12	
Disorderly Conduct	13	0	
DUI	161	2	
Drunkenness	0	0	
Family Offense-nonviolent	4	0	
Liquor Law Violation	69	20	
Peeping Tom	0	0	
Runaways	0	27	
Trespass	6	2	
All Other Offenses	152	18	
Total Group "B"	406	81	

Agency/County Information

page 147