# Agency 2011 Crime Report

# **Preston Police Department**

Population: 5,262 County: Franklin

#### Offense Overview

<ul> <li>Offense total</li> </ul>	155
<ul><li>% change from 2010</li></ul>	78.2
<ul><li># of cleared offenses</li></ul>	74
<ul> <li>Percent cleared</li> </ul>	47.7

- Group "A" Crime Rate per 100,000 population 2945.6
- Summary based reporting crime rate per 100,000 population is calculated for other state crime comparisons only.

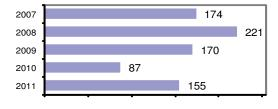
#### **Arrest Overview**

<ul> <li>Arrest total</li> </ul>	131
% change from 2010	21.3
<ul> <li>Adult arrest total</li> </ul>	96
<ul> <li>Juvenile arrest total</li> </ul>	35

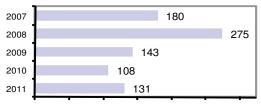
Arrest Rate per 100,000 population 2489.5

	Offenses		Arre	ests
Group "A" Offenses	# Reported	# Cleared	Adult	Juvenile
Murder	0	0	0	0
Negligent Manslaughter	0	0	0	0
Forcible Rape	1	1	2	0
Robbery	0	0	0	0
Aggravated Assault	5	5	3	0
Burglary	28	0	0	0
Larceny	48	15	3	18
Motor Vehicle Theft	1	1	0	2
Arson	0	0	0	0
Simple Assault	16	16	15	2
Intimidation	1	1	1	0
Bribery	0	0	0	0
Counterfeiting/Forgery	1	0	0	0
Vandalism	20	6	3	3
Drug/Narcotics	7	7	5	2
Drug Equipment	1	1	0	0
Embezzlement	3	3	3	0
Extortion/Blackmail	0	0	0	0
Fraud	7	2	2	0
Gambling	0	0	0	0
Kidnapping	0	0	0	0
Pornography	0	0	0	0
Prostitution	0	0	0	0
Forcible Sodomy	0	0	0	0
Sexual Assault w/Object	0	0	0	0
Forcible Fondling	12	12	4	1
Incest	0	0	0	0
Statutory Rape	3	3	2	0
Stolen Property	0	0	0	0
Weapon Law Violation	1	1	1	0
Total Group "A"	155	74	44	28

### Total Offenses - 5 year trend



### Total Arrests - 5 year trend



	Arrests	
Group "B" Arrests	Adult	Juvenile
Bad Checks	0	0
Curfew/Vagrancy	0	0
Disorderly Conduct	12	4
DUI	9	0
Drunkenness	0	0
Family Offense-nonviolent	1	0
Liquor Law Violation	12	1
Peeping Tom	0	0
Runaways	0	1
Trespass	1	0
All Other Offenses	17	1
Total Group "B"	52	7

page 148

# Agency 2011 Crime Report

# **Franklin County Sheriff**

Population: County:

7,665 Franklin

#### Offense Overview

<ul> <li>Offense total</li> </ul>	72
<ul><li>% change from 2010</li></ul>	-24.2
<ul><li># of cleared offenses</li></ul>	3
<ul> <li>Percent cleared</li> </ul>	4.2

• Group "A" Crime Rate per 100,000 population 939.3

 Summary based reporting crime rate per 100,000 population is calculated for other state crime comparisons only.
 743.6

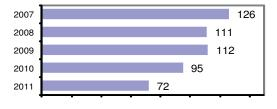
#### **Arrest Overview**

<ul> <li>Arrest total</li> </ul>	64
<ul><li>% change from 2010</li></ul>	-36.0
<ul> <li>Adult arrest total</li> </ul>	57
<ul> <li>Juvenile arrest total</li> </ul>	7

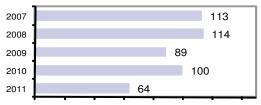
Arrest Rate per 100,000 population 835.0

		nses		ests
Group "A" Offenses	# Reported	# Cleared	Adult	Juvenile
Murder	0	0	0	0
Negligent Manslaughter	0	0	0	0
Forcible Rape	0	0	0	0
Robbery	0	0	0	0
Aggravated Assault	0	0	0	0
Burglary	6	0	0	0
Larceny	49	1	1	0
Motor Vehicle Theft	2	1	0	0
Arson	0	0	0	0
Simple Assault	1	0	0	0
Intimidation	0	0	0	0
Bribery	0	0	0	0
Counterfeiting/Forgery	0	0	0	0
Vandalism	2	0	0	0
Drug/Narcotics	4	0	0	0
Drug Equipment	0	0	0	0
Embezzlement	0	0	0	0
Extortion/Blackmail	0	0	0	0
Fraud	1	0	0	0
Gambling	0	0	0	0
Kidnapping	0	0	0	0
Pornography	0	0	0	0
Prostitution	0	0	0	0
Forcible Sodomy	0	0	0	0
Sexual Assault w/Object	0	0	0	0
Forcible Fondling	7	1	2	0
Incest	0	0	0	0
Statutory Rape	0	0	0	0
Stolen Property	0	0	0	0
Weapon Law Violation	0	0	0	0
Total Group "A"	72	3	3	0

### Total Offenses - 5 year trend



### Total Arrests - 5 year trend



	Α.	
	Ar	rests
Group "B" Arrests	Adult	Juvenile
Bad Checks	0	0
Curfew/Vagrancy	0	0
Disorderly Conduct	4	0
DUI	26	1
Drunkenness	0	0
Family Offense-nonviolent	0	0
Liquor Law Violation	23	5
Peeping Tom	0	0
Runaways	0	0
Trespass	0	1
All Other Offenses	1	0
Total Group "B"	54	7

Agency/County Information

page 149

## Agency 2011 Crime Report

# **Franklin County Total**

Population: 12,927 County: Franklin

Offense Overview    Offense total    % change from 2010    # of cleared offenses    Percent cleared	227 24.7 77 33.9
Group "A" Crime Rate per 100,000 population	1756.0
<ul> <li>Summary based reportin crime rate per 100,000 population is calculated for other state crime comparisons only.</li> </ul>	g 1083.0

Arrest Overview	
<ul> <li>Arrest total</li> </ul>	195
<ul><li>% change from 2010</li></ul>	-6.3
<ul> <li>Adult arrest total</li> </ul>	153

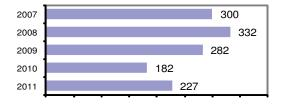
• Juvenile arrest total

Arrest Rate per 100,000 population 1508.5

		nses	Arre	ests
Group "A" Offenses	# Reported	# Cleared	Adult	Juvenile
Murder	0	0	0	0
Negligent Manslaughter	0	0	0	0
Forcible Rape	1	1	2	0
Robbery	0	0	0	0
Aggravated Assault	5	5	3	0
Burglary	34	0	0	0
Larceny	97	16	4	18
Motor Vehicle Theft	3	2	0	2
Arson	0	0	0	0
Simple Assault	17	16	15	2
Intimidation	1	1	1	0
Bribery	0	0	0	0
Counterfeiting/Forgery	1	0	0	0
Vandalism	22	6	3	3
Drug/Narcotics	11	7	5	2
Drug Equipment	1	1	0	0
Embezzlement	3	3	3	0
Extortion/Blackmail	0	0	0	0
Fraud	8	2	2	0
Gambling	0	0	0	0
Kidnapping	0	0	0	0
Pornography	0	0	0	0
Prostitution	0	0	0	0
Forcible Sodomy	0	0	0	0
Sexual Assault w/Object	0	0	0	0
Forcible Fondling	19	13	6	1
Incest	0	0	0	0
Statutory Rape	3	3	2	0
Stolen Property	0	0	0	0
Weapon Law Violation	1	1	1	0
Total Group "A"	227	77	47	28

### Total Offenses - 5 year trend

42



Total Arrests - 5 year trend

293

389

232

208

195

	Arrests	
Group "B" Arrests	Adult	Juvenile
Bad Checks	0	0
Curfew/Vagrancy	0	0
Disorderly Conduct	16	4
DUI	35	1
Drunkenness	0	0
Family Offense-nonviolent	1	0
Liquor Law Violation	35	6
Peeping Tom	0	0
Runaways	0	1
Trespass	1	1
All Other Offenses	18	1
Total Group "B"	106	14

200720082009

2010

2011