Agency 2011 Crime Report

Emmett Police Department

Population: 6,629 County: Gem

Offense Overview

 Offense total 	310
% change from 2010	19.2
# of cleared offenses	207
 Percent cleared 	66.8

- Group "A" Crime Rate per 100,000 population 4676.4
- Summary based reporting crime rate per 100,000 population is calculated for other state crime comparisons only. 1930.9

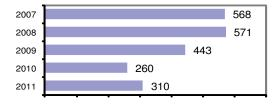
Arrest Overview

 Arrest total 	546
% change from 2010	15.4
 Adult arrest total 	446
 Juvenile arrest total 	100

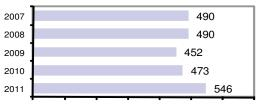
Arrest Rate per 100,000 population 8236.5

	Offenses		Arrests	
Group "A" Offenses	# Reported	# Cleared	Adult	Juvenile
Murder	0	0	0	0
Negligent Manslaughter	0	0	0	0
Forcible Rape	1	1	0	0
Robbery	0	0	0	0
Aggravated Assault	13	13	5	0
Burglary	18	13	6	0
Larceny	91	33	3	1
Motor Vehicle Theft	4	4	0	2
Arson	1	1	1	0
Simple Assault	63	60	33	1
Intimidation	1	1	0	0
Bribery	0	0	0	0
Counterfeiting/Forgery	5	1	0	0
Vandalism	35	9	1	1
Drug/Narcotics	35	32	21	4
Drug Equipment	30	27	13	2
Embezzlement	1	1	0	0
Extortion/Blackmail	0	0	0	0
Fraud	2	1	0	0
Gambling	0	0	0	0
Kidnapping	0	0	0	0
Pornography	5	5	1	0
Prostitution	0	0	0	0
Forcible Sodomy	0	0	0	0
Sexual Assault w/Object	0	0	0	0
Forcible Fondling	3	3	0	0
Incest	0	0	0	0
Statutory Rape	0	0	0	0
Stolen Property	0	0	0	0
Weapon Law Violation	2	2	0	0
Total Group "A"	310	207	84	11

Total Offenses - 5 year trend



Total Arrests - 5 year trend



	Arrests	
Group "B" Arrests	Adult	Juvenile
Bad Checks	0	0
Curfew/Vagrancy	0	3
Disorderly Conduct	20	1
DUI	33	0
Drunkenness	1	0
Family Offense-nonviolent	8	0
Liquor Law Violation	40	18
Peeping Tom	0	0
Runaways	0	4
Trespass	2	0
All Other Offenses	258	63
Total Group "B"	362	89

page 154

Agency 2011 Crime Report

Gem County Sheriff

Population: County: 10,275 Gem

\sim	£		^		riew
OI	ıen	se	Uν	erv	new

 Offense total 	138
% change from 2010	12.2
# of cleared offenses	102
 Percent cleared 	73.9

- Group "A" Crime Rate per 100,000 population 1343.1
- Summary based reporting crime rate per 100,000 population is calculated for other state crime comparisons only.

Arrest Overview

 Arrest total 	198
% change from 2010	36.6
 Adult arrest total 	183
 Juvenile arrest total 	15

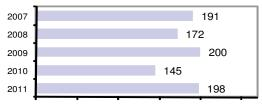
Arrest Rate per 100,000 population 1927.0

	Offenses		Arrests	
Group "A" Offenses	# Reported	# Cleared	Adult	Juvenile
Murder	0	0	0	0
Negligent Manslaughter	0	0	0	0
Forcible Rape	1	1	1	0
Robbery	0	0	0	0
Aggravated Assault	12	12	7	2
Burglary	22	13	11	1
Larceny	16	6	6	1
Motor Vehicle Theft	3	2	0	2
Arson	0	0	0	0
Simple Assault	23	21	14	0
Intimidation	2	2	1	0
Bribery	0	0	0	0
Counterfeiting/Forgery	1	0	0	0
Vandalism	9	4	1	0
Drug/Narcotics	20	17	14	0
Drug Equipment	18	16	10	2
Embezzlement	0	0	0	0
Extortion/Blackmail	0	0	0	0
Fraud	2	1	0	1
Gambling	0	0	0	0
Kidnapping	0	0	0	0
Pornography	1	1	1	0
Prostitution	0	0	0	0
Forcible Sodomy	0	0	0	0
Sexual Assault w/Object	0	0	0	0
Forcible Fondling	5	5	1	0
Incest	0	0	0	0
Statutory Rape	0	0	0	0
Stolen Property	2	0	0	0
Weapon Law Violation	1	1	1	0
Total Group "A"	138	102	68	9

Total Offenses - 5 year trend



Total Arrests - 5 year trend



	Arrests		
Group "B" Arrests	Adult	Juvenile	
Bad Checks	0	0	
Curfew/Vagrancy	0	0	
Disorderly Conduct	0	0	
DUI	28	1	
Drunkenness	0	0	
Family Offense-nonviolent	1	0	
Liquor Law Violation	9	0	
Peeping Tom	0	0	
Runaways	0	2	
Trespass	0	0	
All Other Offenses	77	3	
Total Group "B"	115	6	

Agency/County Information

page 155

2011 Crime In Idaho

Agency 2011 Crime Report

Gem County Total

Population: 16,904 County: Gem

Offense Overview	
 Offense total 	448
% change from 2010	17.0
# of cleared offenses	309
 Percent cleared 	69.0
• Group "A" Crime Rate	
per 100,000 population	2650.3

 Summary based reporting crime rate per 100,000 population is calculated for other state crime comparisons only. 1076.7

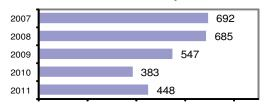
Arrest Overview

 Arrest total 	744
• % change from 2010	20.4
 Adult arrest total 	629
 Juvenile arrest total 	115

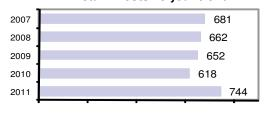
Arrest Rate per 100,000 population 4401.3

	Offenses		Arrests Adult Juvenile	
Group "A" Offenses	# Reported	# Reported # Cleared		Juvenile
Murder	0	0	0	0
Negligent Manslaughter	0	0	0	0
Forcible Rape	2	2	1	0
Robbery	0	0	0	0
Aggravated Assault	25	25	12	2
Burglary	40	26	17	1
Larceny	107	39	9	2
Motor Vehicle Theft	7	6	0	4
Arson	1	1	1	0
Simple Assault	86	81	47	1
Intimidation	3	3	1	0
Bribery	0	0	0	0
Counterfeiting/Forgery	6	1	0	0
Vandalism	44	13	2	1
Drug/Narcotics	55	49	35	4
Drug Equipment	48	43	23	4
Embezzlement	1	1	0	0
Extortion/Blackmail	0	0	0	0
Fraud	4	2	0	1
Gambling	0	0	0	0
Kidnapping	0	0	0	0
Pornography	6	6	2	0
Prostitution	0	0	0	0
Forcible Sodomy	0	0	0	0
Sexual Assault w/Object	0	0	0	0
Forcible Fondling	8	8	1	0
Incest	0	0	0	0
Statutory Rape	0	0	0	0
Stolen Property	2	0	0	0
Weapon Law Violation	3	3	1	0
Total Group "A"	448	309	152	20

Total Offenses - 5 year trend



Total Arrests - 5 year trend



	Arrests	
Group "B" Arrests	Adult	Juvenile
Bad Checks	0	0
Curfew/Vagrancy	0	3
Disorderly Conduct	20	1
DUI	61	1
Drunkenness	1	0
Family Offense-nonviolent	9	0
Liquor Law Violation	49	18
Peeping Tom	0	0
Runaways	0	6
Trespass	2	0
All Other Offenses	335	66
Total Group "B"	477	95