# **Cottonwood Police Department**

Population: 910 County: Idaho

#### Offense Overview

<ul> <li>Offense total</li> </ul>	29
<ul><li>% change from 2010</li></ul>	16.0
<ul><li># of cleared offenses</li></ul>	11
<ul> <li>Percent cleared</li> </ul>	37.9

- Group "A" Crime Rate per 100,000 population 3186.8
- Summary based reporting crime rate per 100,000 population is calculated for other state crime comparisons only.

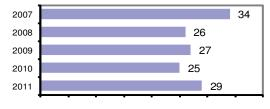
#### **Arrest Overview**

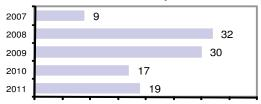
<ul> <li>Arrest total</li> </ul>	19
<ul><li>% change from 2010</li></ul>	11.8
<ul> <li>Adult arrest total</li> </ul>	12
<ul> <li>Juvenile arrest total</li> </ul>	7

Arrest Rate per 100,000 population 2087.9

	Offe	nses	Arre	ests
Group "A" Offenses	# Reported	# Cleared	Adult	Juvenile
Murder	0	0	0	0
Negligent Manslaughter	0	0	0	0
Forcible Rape	0	0	0	0
Robbery	0	0	0	0
Aggravated Assault	0	0	0	0
Burglary	3	1	0	1
Larceny	8	4	1	2
Motor Vehicle Theft	1	0	0	0
Arson	0	0	0	0
Simple Assault	7	5	0	1
Intimidation	0	0	0	0
Bribery	0	0	0	0
Counterfeiting/Forgery	0	0	0	0
Vandalism	7	0	0	0
Drug/Narcotics	0	0	0	0
Drug Equipment	0	0	0	0
Embezzlement	0	0	0	0
Extortion/Blackmail	0	0	0	0
Fraud	2	1	2	2
Gambling	0	0	0	0
Kidnapping	0	0	0	0
Pornography	1	0	0	0
Prostitution	0	0	0	0
Forcible Sodomy	0	0	0	0
Sexual Assault w/Object	0	0	0	0
Forcible Fondling	0	0	0	0
Incest	0	0	0	0
Statutory Rape	0	0	0	0
Stolen Property	0	0	0	0
Weapon Law Violation	0	0	0	0
Total Group "A"	29	11	3	6

### Total Offenses - 5 year trend





	Arrests	
Group "B" Arrests	Adult	Juvenile
Bad Checks	0	0
Curfew/Vagrancy	0	0
Disorderly Conduct	0	0
DUI	4	0
Drunkenness	0	0
Family Offense-nonviolent	2	0
Liquor Law Violation	0	0
Peeping Tom	0	0
Runaways	0	0
Trespass	0	0
All Other Offenses	3	1
Total Group "B"	9	1

Agency/County Information

page 162

2011 Crime In Idaho

# **Grangeville Police Department**

Population: 3,176 County: Idaho

#### Offense Overview

Offense total	100
<ul><li>% change from 2010</li></ul>	-50.5
<ul><li># of cleared offenses</li></ul>	30
<ul> <li>Percent cleared</li> </ul>	30.0

- Group "A" Crime Rate per 100,000 population 3148.6
- Summary based reporting crime rate per 100,000 population is calculated for other state crime comparisons only.

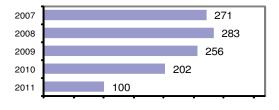
#### **Arrest Overview**

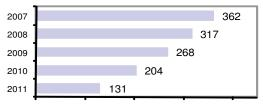
<ul> <li>Arrest total</li> </ul>	131
<ul><li>% change from 2010</li></ul>	-35.8
<ul> <li>Adult arrest total</li> </ul>	110
<ul> <li>Juvenile arrest total</li> </ul>	21

Arrest Rate per 100,000 population 4124.7

	Offenses			ests
Group "A" Offenses	# Reported	# Cleared	Adult	Juvenile
Murder	1	1	0	0
Negligent Manslaughter	0	0	0	0
Forcible Rape	0	0	0	0
Robbery	0	0	0	0
Aggravated Assault	3	2	0	0
Burglary	16	1	1	0
Larceny	32	4	2	1
Motor Vehicle Theft	0	0	0	0
Arson	0	0	0	0
Simple Assault	23	15	11	2
Intimidation	0	0	0	0
Bribery	0	0	0	0
Counterfeiting/Forgery	2	1	1	0
Vandalism	13	2	2	0
Drug/Narcotics	3	2	2	0
Drug Equipment	1	1	1	0
Embezzlement	0	0	0	0
Extortion/Blackmail	0	0	0	0
Fraud	4	0	0	0
Gambling	0	0	0	0
Kidnapping	0	0	0	0
Pornography	0	0	0	0
Prostitution	0	0	0	0
Forcible Sodomy	0	0	0	0
Sexual Assault w/Object	0	0	0	0
Forcible Fondling	0	0	0	0
Incest	0	0	0	0
Statutory Rape	0	0	0	0
Stolen Property	2	1	2	0
Weapon Law Violation	0	0	0	0
Total Group "A"	100	30	22	3

### Total Offenses - 5 year trend





	Arrests	
Group "B" Arrests	Adult	Juvenile
Bad Checks	5	0
Curfew/Vagrancy	0	0
Disorderly Conduct	2	0
DUI	14	1
Drunkenness	0	0
Family Offense-nonviolent	0	0
Liquor Law Violation	11	9
Peeping Tom	0	0
Runaways	0	0
Trespass	3	0
All Other Offenses	53	8
Total Group "B"	88	18

# **Idaho County Sheriff**

Population: 12,361 County: Idaho

Offense Overview	
<ul> <li>Offense total</li> </ul>	293
<ul><li>% change from 2010</li></ul>	13.6
<ul><li># of cleared offenses</li></ul>	163
<ul> <li>Percent cleared</li> </ul>	55.6

- Group "A" Crime Rate per 100,000 population 2370.4
- Summary based reporting crime rate per 100,000 population is calculated for other state crime comparisons only. 1019.3

### **Arrest Overview**

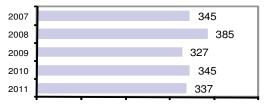
<ul> <li>Arrest total</li> </ul>	337
% change from 2010	-2.3
<ul> <li>Adult arrest total</li> </ul>	303
<ul> <li>Juvenile arrest total</li> </ul>	34

Arrest Rate per 100,000 population 2726.3

	Offenses			ests
Group "A" Offenses	# Reported	# Cleared	Adult	Juvenile
Murder	0	0	0	0
Negligent Manslaughter	0	0	0	0
Forcible Rape	1	0	0	0
Robbery	0	0	0	0
Aggravated Assault	12	11	11	0
Burglary	31	11	9	1
Larceny	78	13	9	2
Motor Vehicle Theft	3	1	0	1
Arson	1	0	0	0
Simple Assault	37	36	29	1
Intimidation	2	2	1	0
Bribery	0	0	0	0
Counterfeiting/Forgery	3	3	1	0
Vandalism	48	14	9	4
Drug/Narcotics	34	33	26	0
Drug Equipment	28	28	5	0
Embezzlement	0	0	0	0
Extortion/Blackmail	1	0	0	0
Fraud	5	2	0	0
Gambling	0	0	0	0
Kidnapping	0	0	0	0
Pornography	1	1	0	0
Prostitution	0	0	0	0
Forcible Sodomy	0	0	0	0
Sexual Assault w/Object	0	0	0	0
Forcible Fondling	1	1	0	0
Incest	1	1	0	0
Statutory Rape	2	2	1	0
Stolen Property	2	2	3	0
Weapon Law Violation	2	2	1	0
Total Group "A"	293	163	105	9

### Total Offenses - 5 year trend





	Arrests	
Group "B" Arrests	Adult	Juvenile
Bad Checks	2	0
Curfew/Vagrancy	0	0
Disorderly Conduct	14	0
DUI	45	0
Drunkenness	0	0
Family Offense-nonviolent	0	0
Liquor Law Violation	32	16
Peeping Tom	0	0
Runaways	0	0
Trespass	1	0
All Other Offenses	104	9
Total Group "B"	198	25

## **Idaho County Total**

Population: 16,447 County: Idaho

# Offense Overview • Offense total

Offense total
% change from 2010
# of cleared offenses
Percent cleared
422
-13.0
204
48.3

• Group "A" Crime Rate per 100,000 population 2565.8

 Summary based reporting crime rate per 100,000 population is calculated for other state crime comparisons only.

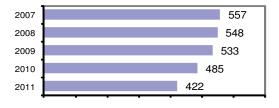
### **Arrest Overview**

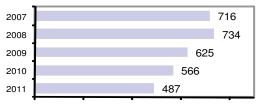
Arrest total 487
% change from 2010 -14.0
Adult arrest total 425
Juvenile arrest total 62

Arrest Rate per 100,000 population 2961.0

	Offenses		Arrests	
Group "A" Offenses	# Reported	# Cleared	Adult	Juvenile
Murder	1	1	0	0
Negligent Manslaughter	0	0	0	0
Forcible Rape	1	0	0	0
Robbery	0	0	0	0
Aggravated Assault	15	13	11	0
Burglary	50	13	10	2
Larceny	118	21	12	5
Motor Vehicle Theft	4	1	0	1
Arson	1	0	0	0
Simple Assault	67	56	40	4
Intimidation	2	2	1	0
Bribery	0	0	0	0
Counterfeiting/Forgery	5	4	2	0
Vandalism	68	16	11	4
Drug/Narcotics	37	35	28	0
Drug Equipment	29	29	6	0
Embezzlement	0	0	0	0
Extortion/Blackmail	1	0	0	0
Fraud	11	3	2	2
Gambling	0	0	0	0
Kidnapping	0	0	0	0
Pornography	2	1	0	0
Prostitution	0	0	0	0
Forcible Sodomy	0	0	0	0
Sexual Assault w/Object	0	0	0	0
Forcible Fondling	1	1	0	0
Incest	1	1	0	0
Statutory Rape	2	2	1	0
Stolen Property	4	3	5	0
Weapon Law Violation	2	2	1	0
Total Group "A"	422	204	130	18

### Total Offenses - 5 year trend





	Arrests		
Group "B" Arrests	Adult	Juvenile	
Bad Checks	7	0	
Curfew/Vagrancy	0	0	
Disorderly Conduct	16	0	
DUI	63	1	
Drunkenness	0	0	
Family Offense-nonviolent	2	0	
Liquor Law Violation	43	25	
Peeping Tom	0	0	
Runaways	0	0	
Trespass	4	0	
All Other Offenses	160	18	
Total Group "B"	295	44	