Agency 2011 Crime Report

Moscow Police Department

Population: 24,063 County: Latah

Offense Overview

 Offense total 	1,422
• % change from 2010	26.9
# of cleared offenses	451
 Percent cleared 	31.7

- Group "A" Crime Rate per 100,000 population 5909.5
- Summary based reporting crime rate per 100,000 population is calculated for other state crime comparisons only.
 3137.6

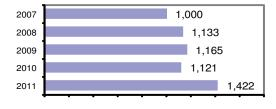
Arrest Overview

 Arrest total 	806
% change from 2010	-1.1
Adult arrest total	727
 Juvenile arrest total 	79


Arrest Rate per 100,000 population 3349.5

	Offenses		Arre	ests
Group "A" Offenses	# Reported	# Cleared	Adult	Juvenile
Murder	1	1	0	0
Negligent Manslaughter	0	0	0	0
Forcible Rape	3	2	0	0
Robbery	3	2	1	1
Aggravated Assault	12	11	6	0
Burglary	110	20	13	2
Larceny	600	101	87	15
Motor Vehicle Theft	14	2	3	1
Arson	12	1	0	2
Simple Assault	119	97	71	6
Intimidation	1	1	0	0
Bribery	0	0	0	0
Counterfeiting/Forgery	10	2	1	0
Vandalism	275	37	29	5
Drug/Narcotics	84	76	72	15
Drug Equipment	78	72	28	2
Embezzlement	4	1	0	0
Extortion/Blackmail	1	0	0	0
Fraud	81	15	3	0
Gambling	0	0	0	0
Kidnapping	0	0	0	0
Pornography	2	2	2	0
Prostitution	0	0	0	0
Forcible Sodomy	0	0	0	0
Sexual Assault w/Object	1	0	0	0
Forcible Fondling	3	3	0	1
Incest	0	0	0	0
Statutory Rape	3	1	1	0
Stolen Property	2	2	2	0
Weapon Law Violation	3	2	0	0
Total Group "A"	1,422	451	319	50

Total Offenses - 5 year trend



Total Arrests - 5 year trend



	Arrests	
Group "B" Arrests	Adult	Juvenile
Bad Checks	0	0
Curfew/Vagrancy	0	0
Disorderly Conduct	27	0
DUI	84	1
Drunkenness	0	0
Family Offense-nonviolent	2	0
Liquor Law Violation	161	7
Peeping Tom	0	0
Runaways	0	7
Trespass	24	2
All Other Offenses	110	12
Total Group "B"	408	29

Agency/County Information

page 178

Agency 2011 Crime Report

Latah County Sheriff

Population: 13,593 County: Latah

Offense Overview	
 Offense total 	511
% change from 2010	6.5
• # of cleared offenses	197
 Percent cleared 	38.6
• Group "A" Crimo Poto	

• Group "A" Crime Rate per 100,000 population 3759.3

 Summary based reporting crime rate per 100,000 population is calculated for other state crime comparisons only.

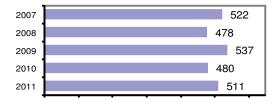
Arrest Overview

 Arrest total 	325
% change from 2010	5.2
 Adult arrest total 	298
 Juvenile arrest total 	27

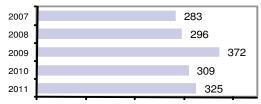
Arrest Rate per 100,000 population 2390.9

	Offenses		Arre	ests
Group "A" Offenses	# Reported	# Cleared	Adult	Juvenile
Murder	0	0	0	0
Negligent Manslaughter	0	0	0	0
Forcible Rape	4	0	0	0
Robbery	0	0	0	0
Aggravated Assault	15	14	5	2
Burglary	87	17	6	3
Larceny	104	14	3	2
Motor Vehicle Theft	6	1	1	0
Arson	0	0	0	0
Simple Assault	98	67	26	4
Intimidation	3	3	1	0
Bribery	0	0	0	0
Counterfeiting/Forgery	1	1	0	0
Vandalism	75	12	4	1
Drug/Narcotics	34	31	24	3
Drug Equipment	36	31	9	1
Embezzlement	0	0	0	0
Extortion/Blackmail	0	0	0	0
Fraud	35	2	1	0
Gambling	0	0	0	0
Kidnapping	0	0	0	0
Pornography	1	1	0	0
Prostitution	0	0	0	0
Forcible Sodomy	1	0	0	0
Sexual Assault w/Object	2	1	0	0
Forcible Fondling	3	1	2	0
Incest	0	0	0	0
Statutory Rape	2	0	0	0
Stolen Property	3	1	0	0
Weapon Law Violation	1	0	0	0
Total Group "A"	511	197	82	16

Total Offenses - 5 year trend



Total Arrests - 5 year trend



	Arrests	
Group "B" Arrests	Adult	Juvenile
Bad Checks	3	0
Curfew/Vagrancy	0	0
Disorderly Conduct	0	0
DUI	69	0
Drunkenness	1	0
Family Offense-nonviolent	0	0
Liquor Law Violation	63	7
Peeping Tom	0	0
Runaways	0	1
Trespass	3	0
All Other Offenses	77	3
Total Group "B"	216	11

Agency/County Information

page 179

Agency 2011 Crime Report

Latah County Total

Population: 37,656 County: Latah

Offense Overview	
 Offense total 	1,

,933 20.7 • % change from 2010 • # of cleared offenses 648 Percent cleared 33.5

• Group "A" Crime Rate per 100,000 population 5133.3

• Summary based reporting crime rate per 100,000 population is calculated for other state crime comparisons only. 2578.6

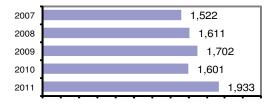
Arrest Overview

1,131
0.6
1,025
106

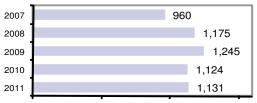
• Arrest Rate per 100,000 population 3003.5

	Offenses			ests
Group "A" Offenses	# Reported	# Cleared	Adult	Juvenile
Murder	1	1	0	0
Negligent Manslaughter	0	0	0	0
Forcible Rape	7	2	0	0
Robbery	3	2	1	1
Aggravated Assault	27	25	11	2
Burglary	197	37	19	5
Larceny	704	115	90	17
Motor Vehicle Theft	20	3	4	1
Arson	12	1	0	2
Simple Assault	217	164	97	10
Intimidation	4	4	1	0
Bribery	0	0	0	0
Counterfeiting/Forgery	11	3	1	0
Vandalism	350	49	33	6
Drug/Narcotics	118	107	96	18
Drug Equipment	114	103	37	3
Embezzlement	4	1	0	0
Extortion/Blackmail	1	0	0	0
Fraud	116	17	4	0
Gambling	0	0	0	0
Kidnapping	0	0	0	0
Pornography	3	3	2	0
Prostitution	0	0	0	0
Forcible Sodomy	1	0	0	0
Sexual Assault w/Object	3	1	0	0
Forcible Fondling	6	4	2	1
Incest	0	0	0	0
Statutory Rape	5	1	1	0
Stolen Property	5	3	2	0
Weapon Law Violation	4	2	0	0
Total Group "A"	1,933	648	401	66

Total Offenses - 5 year trend



Total Arrests - 5 year trend



,			
	Arrests		
Group "B" Arrests	Adult	Juvenile	
Bad Checks	3	0	
Curfew/Vagrancy	0	0	
Disorderly Conduct	27	0	
DUI	153	1	
Drunkenness	1	0	
Family Offense-nonviolent	2	0	
Liquor Law Violation	224	14	
Peeping Tom	0	0	
Runaways	0	8	
Trespass	27	2	
All Other Offenses	187	15	
Total Group "B"	624	40	