Agency 2011 Crime Report

American Falls Police Department

Population: County: 4,506 Power

Offense Overview

 Offense total 	216
% change from 2010	23.4
# of cleared offenses	106
 Percent cleared 	49.1

- Group "A" Crime Rate per 100,000 population 4793.6
- Summary based reporting crime rate per 100,000 population is calculated for other state crime comparisons only. 2219.3

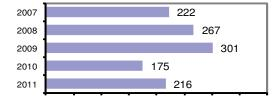
Arrest Overview

5
0
6
(

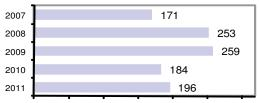
Arrest Rate per 100,000 population 4349.8

	Offe	nses		ests
Group "A" Offenses	# Reported	# Cleared	Adult	Juvenile
Murder	0	0	0	0
Negligent Manslaughter	0	0	0	0
Forcible Rape	2	2	2	0
Robbery	0	0	0	0
Aggravated Assault	9	8	8	1
Burglary	10	3	1	0
Larceny	78	22	9	3
Motor Vehicle Theft	1	1	1	0
Arson	0	0	0	0
Simple Assault	49	39	25	2
Intimidation	0	0	0	0
Bribery	0	0	0	0
Counterfeiting/Forgery	0	0	0	0
Vandalism	38	6	3	5
Drug/Narcotics	13	12	4	9
Drug Equipment	8	7	1	1
Embezzlement	1	1	0	0
Extortion/Blackmail	0	0	0	0
Fraud	1	0	0	0
Gambling	0	0	0	0
Kidnapping	0	0	0	0
Pornography	1	1	0	1
Prostitution	0	0	0	0
Forcible Sodomy	0	0	0	0
Sexual Assault w/Object	0	0	0	0
Forcible Fondling	3	3	2	1
Incest	0	0	0	0
Statutory Rape	0	0	0	0
Stolen Property	1	0	0	0
Weapon Law Violation	1	1	0	0
Total Group "A"	216	106	56	23

Total Offenses - 5 year trend



Total Arrests - 5 year trend



	Arrests	
Group "B" Arrests	Adult	Juvenile
Bad Checks	3	0
Curfew/Vagrancy	0	0
Disorderly Conduct	1	1
DUI	11	1
Drunkenness	0	0
Family Offense-nonviolent	0	0
Liquor Law Violation	13	10
Peeping Tom	0	0
Runaways	0	1
Trespass	3	9
All Other Offenses	53	11
Total Group "B"	84	33

Agency 2011 Crime Report

Power County Sheriff

Population: 3,397 County: Power

Offense Overview	
 Offense total 	117
% change from 2010	4.5

% change from 2010 4.5# of cleared offenses 62Percent cleared 53.0

• Group "A" Crime Rate per 100,000 population 3444.2

 Summary based reporting crime rate per 100,000 population is calculated for other state crime comparisons only.

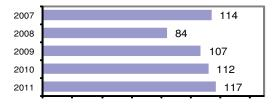
Arrest Overview

 Arrest total 	189
% change from 2010	53.7
 Adult arrest total 	169
 Juvenile arrest total 	20

Arrest Rate per 100,000 population 5563.7

	Offe	enses	Arre	ests
Group "A" Offenses	# Reported	# Cleared	Adult	Juvenile
Murder	0	0	0	0
Negligent Manslaughter	0	0	0	0
Forcible Rape	0	0	0	0
Robbery	0	0	0	0
Aggravated Assault	2	2	2	0
Burglary	6	4	2	1
Larceny	36	14	10	4
Motor Vehicle Theft	3	2	0	2
Arson	0	0	0	0
Simple Assault	20	16	11	0
Intimidation	0	0	0	0
Bribery	0	0	0	0
Counterfeiting/Forgery	0	0	0	0
Vandalism	23	2	2	0
Drug/Narcotics	12	10	11	2
Drug Equipment	8	8	6	0
Embezzlement	0	0	0	0
Extortion/Blackmail	0	0	0	0
Fraud	0	0	0	0
Gambling	0	0	0	0
Kidnapping	0	0	0	0
Pornography	0	0	0	0
Prostitution	0	0	0	0
Forcible Sodomy	0	0	0	0
Sexual Assault w/Object	0	0	0	0
Forcible Fondling	3	1	1	0
Incest	0	0	0	0
Statutory Rape	0	0	0	0
Stolen Property	3	2	1	0
Weapon Law Violation	1	1	1	0
Total Group "A"	117	62	47	9

Total Offenses - 5 year trend



Total Arrests - 5 year trend



	Arrests	
Group "B" Arrests	Adult	Juvenile
Bad Checks	0	0
Curfew/Vagrancy	0	0
Disorderly Conduct	1	0
DUI	35	1
Drunkenness	0	0
Family Offense-nonviolent	0	0
Liquor Law Violation	13	8
Peeping Tom	0	0
Runaways	0	0
Trespass	8	1
All Other Offenses	65	1
Total Group "B"	122	11

Agency 2011 Crime Report

Power County Total

Population: 7,903 County: Power

Offense	Overview
- Offens	o total

Offense total 333
% change from 2010 16.0
of cleared offenses 168
Percent cleared 50.5

• Group "A" Crime Rate per 100,000 population 4213.6

 Summary based reporting crime rate per 100,000 population is calculated for other state crime comparisons only. 1860.1

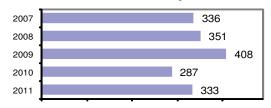
Arrest Overview

 Arrest total 	385
% change from 2010	25.4
 Adult arrest total 	309
 Juvenile arrest total 	76

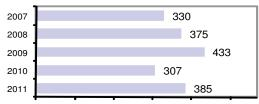
Arrest Rate per 100,000 population 4871.6

		nses		ests
Group "A" Offenses	# Reported	# Cleared	Adult	Juvenile
Murder	0	0	0	0
Negligent Manslaughter	0	0	0	0
Forcible Rape	2	2	2	0
Robbery	0	0	0	0
Aggravated Assault	11	10	10	1
Burglary	16	7	3	1
Larceny	114	36	19	7
Motor Vehicle Theft	4	3	1	2
Arson	0	0	0	0
Simple Assault	69	55	36	2
Intimidation	0	0	0	0
Bribery	0	0	0	0
Counterfeiting/Forgery	0	0	0	0
Vandalism	61	8	5	5
Drug/Narcotics	25	22	15	11
Drug Equipment	16	15	7	1
Embezzlement	1	1	0	0
Extortion/Blackmail	0	0	0	0
Fraud	1	0	0	0
Gambling	0	0	0	0
Kidnapping	0	0	0	0
Pornography	1	1	0	1
Prostitution	0	0	0	0
Forcible Sodomy	0	0	0	0
Sexual Assault w/Object	0	0	0	0
Forcible Fondling	6	4	3	1
Incest	0	0	0	0
Statutory Rape	0	0	0	0
Stolen Property	4	2	1	0
Weapon Law Violation	2	2	1	0
Total Group "A"	333	168	103	32

Total Offenses - 5 year trend



Total Arrests - 5 year trend



	Arrests	
Group "B" Arrests	Adult	Juvenile
Bad Checks	3	0
Curfew/Vagrancy	0	0
Disorderly Conduct	2	1
DUI	46	2
Drunkenness	0	0
Family Offense-nonviolent	0	0
Liquor Law Violation	26	18
Peeping Tom	0	0
Runaways	0	1
Trespass	11	10
All Other Offenses	118	12
Total Group "B"	206	44