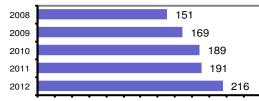
## Agency 2012 Crime Report

## Montpelier Police Department

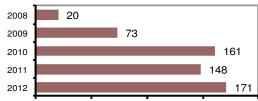
Population: 2,622 County: Bear Lake

|  |        |                         | Offenses   |           | Arrests |          |
|--|--------|-------------------------|------------|-----------|---------|----------|
|  |        | Group "A" Offenses      | # Reported | # Cleared | Adult   | Juvenile |
|  |        | Murder                  | 0          | 0         | 0       | 0        |
| Offense Overview                           |        | Negligent Manslaughter  | 0          | 0         | 0       | 0        |
| <ul> <li>Offense total</li> </ul>          | 216    | Forcible Rape           | 1          | 1         | 1       | 0        |
| <ul> <li>% change from 2011</li> </ul>     | 13.1   | Robbery                 | 0          | 0         | 0       | 0        |
| <ul> <li># of cleared offenses</li> </ul>  | 92     | Aggravated Assault      | 2          | 2         | 0       | 1        |
| <ul> <li>Percent cleared</li> </ul>        | 42.6   | Burglary                | 12         | 1         | 1       | 0        |
|  |        | Larceny                 | 60         | 13        | 6       | 2        |
| <ul> <li>Group "A" Crime Rate</li> </ul>   |        | Motor Vehicle Theft     | 0          | 0         | 0       | 0        |
| per 100,000 population                     | 8238.0 | Arson                   | 0          | 0         | 0       | 0        |
|  |        | Simple Assault          | 44         | 31        | 13      | 9        |
| <ul> <li>Summary based reportir</li> </ul> | ng     | Intimidation            | 12         | 4         | 2       | 0        |
| crime rate per 100,000                     |        | Bribery                 | 0          | 0         | 0       | 0        |
| population is calculated                   |        | Counterfeiting/Forgery  | 4          | 1         | 0       | 0        |
| for other state crime                      |        | Vandalism               | 35         | 5         | 4       | 3        |
| comparisons only.                          | 2860.4 | Drug/Narcotics          | 20         | 18        | 8       | 4        |
|  |        | Drug Equipment          | 15         | 13        | 3       | 0        |
|  |        | Embezzlement            | 0          | 0         | 0       | 0        |
|  |        | Extortion/Blackmail     | 0          | 0         | 0       | 0        |
| Arrest Overview                            |        | Fraud                   | 9          | 2         | 1       | 0        |
| <ul> <li>Arrest total</li> </ul>           | 171    | Gambling                | 0          | 0         | 0       | 0        |
| <ul> <li>% change from 2011</li> </ul>     | 15.5   | Kidnapping              | 0          | 0         | 0       | 0        |
| <ul> <li>Adult arrest total</li> </ul>     | 123    | Pornography             | 1          | 0         | 0       | 0        |
| <ul> <li>Juvenile arrest total</li> </ul>  | 48     | Prostitution            | 0          | 0         | 0       | 0        |
|  |        | Forcible Sodomy         | 0          | 0         | 0       | 0        |
| <ul> <li>Arrest Rate per</li> </ul>        |        | Sexual Assault w/Object | 0          | 0         | 0       | 0        |
| 100,000 population                         | 6521.7 | Forcible Fondling       | 1          | 1         | 0       | 1        |
|  |        | Incest                  | 0          | 0         | 0       | 0        |
|  |        | Statutory Rape          | 0          | 0         | 0       | 0        |
|  |        | Stolen Property         | 0          | 0         | 0       | 0        |
|  |        | Weapon Law Violation    | 0          | 0         | 0       | 0        |
|  |        | Total Group "A"         | 216        | 92        | 39      | 20       |

#### Total Offenses - 5 year trend



Total Arrests - 5 year trend



Agency/County Information

|                           | Arrests |          |  |
|---------------------------|---------|----------|--|
| Group "B" Arrests         | Adult   | Juvenile |  |
| Bad Checks                | 1       | 0        |  |
| Curfew/Vagrancy           | 0       | 6        |  |
| Disorderly Conduct        | 19      | 2        |  |
| DUI                       | 23      | 1        |  |
| Drunkenness               | 1       | 0        |  |
| Family Offense-nonviolent | 0       | 0        |  |
| Liquor Law Violation      | 15      | 9        |  |
| Peeping Tom               | 0       | 0        |  |
| Runaways                  | 0       | 0        |  |
| Trespass                  | 1       | 3        |  |
| All Other Offenses        | 24      | 7        |  |
| Total Group "B"           | 84      | 28       |  |

### Agency 2012 Crime Report

# Bear Lake County Sheriff

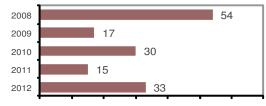
3,420 Population: County: Bear Lake

|  |        |                         | Offenses   |           | Arrests |          |
|--|--------|-------------------------|------------|-----------|---------|----------|
|  |        | Group "A" Offenses      | # Reported | # Cleared | Adult   | Juvenile |
|  |        | Murder                  | 0          | 0         | 0       | 0        |
| Offense Overview                           |        | Negligent Manslaughter  | 0          | 0         | 0       | 0        |
| <ul> <li>Offense total</li> </ul>          | 75     | Forcible Rape           | 0          | 0         | 0       | 0        |
| <ul> <li>% change from 2011</li> </ul>     | 27.1   | Robbery                 | 0          | 0         | 0       | 0        |
| <ul> <li># of cleared offenses</li> </ul>  | 14     | Aggravated Assault      | 2          | 2         | 2       | 0        |
| <ul> <li>Percent cleared</li> </ul>        | 18.7   | Burglary                | 6          | 0         | 0       | 0        |
|  |        | Larceny                 | 22         | 3         | 4       | 0        |
| <ul> <li>Group "A" Crime Rate</li> </ul>   |        | Motor Vehicle Theft     | 1          | 0         | 0       | 0        |
| per 100,000 population                     | 2193.0 | Arson                   | 1          | 0         | 0       | 0        |
|  |        | Simple Assault          | 9          | 4         | 3       | 0        |
| <ul> <li>Summary based reportir</li> </ul> | ıg     | Intimidation            | 0          | 0         | 0       | 0        |
| crime rate per 100,000                     |        | Bribery                 | 0          | 0         | 0       | 0        |
| population is calculated                   |        | Counterfeiting/Forgery  | 0          | 0         | 0       | 0        |
| for other state crime                      |        | Vandalism               | 17         | 2         | 1       | 0        |
| comparisons only.                          | 935.7  | Drug/Narcotics          | 3          | 2         | 1       | 0        |
|  |        | Drug Equipment          | 0          | 0         | 0       | 0        |
|  |        | Embezzlement            | 0          | 0         | 0       | 0        |
|  |        | Extortion/Blackmail     | 0          | 0         | 0       | 0        |
| Arrest Overview                            |        | Fraud                   | 7          | 0         | 0       | 0        |
| <ul> <li>Arrest total</li> </ul>           | 33     | Gambling                | 0          | 0         | 0       | 0        |
| <ul> <li>% change from 2011</li> </ul>     | 120.0  | Kidnapping              | 0          | 0         | 0       | 0        |
| <ul> <li>Adult arrest total</li> </ul>     | 28     | Pornography             | 0          | 0         | 0       | 0        |
| <ul> <li>Juvenile arrest total</li> </ul>  | 5      | Prostitution            | 0          | 0         | 0       | 0        |
|  |        | Forcible Sodomy         | 3          | 0         | 0       | 0        |
| <ul> <li>Arrest Rate per</li> </ul>        |        | Sexual Assault w/Object | 0          | 0         | 0       | 0        |
| 100,000 population                         | 964.9  | Forcible Fondling       | 2          | 1         | 0       | 1        |
|  |        | Incest                  | 0          | 0         | 0       | 0        |
|  |        | Statutory Rape          | 2          | 0         | 0       | 0        |
|  |        | Stolen Property         | 0          | 0         | 0       | 0        |
|  |        | Weapon Law Violation    | 0          | 0         | 0       | 0        |
|  |        | Total Group "A"         | 75         | 14        | 11      | 1        |

Total Offenses - 5 year trend



Total Arrests - 5 year trend



Agency/County Information

|                           | Arrests |          |
|---------------------------|---------|----------|
| Group "B" Arrests         | Adult   | Juvenile |
| Bad Checks                | 0       | 0        |
| Curfew/Vagrancy           | 0       | 0        |
| Disorderly Conduct        | 1       | 0        |
| DUI                       | 5       | 1        |
| Drunkenness               | 0       | 0        |
| Family Offense-nonviolent | 0       | 0        |
| Liquor Law Violation      | 6       | 3        |
| Peeping Tom               | 0       | 0        |
| Runaways                  | 0       | 0        |
| Trespass                  | 1       | 0        |
| All Other Offenses        | 4       | 0        |
| Total Group "B"           | 17      | 4        |

2012 Crime In Idaho


### Agency 2012 Crime Report

# Bear Lake County Total

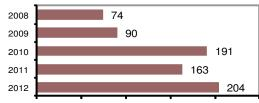
Population: 6,042 County: Bear Lake

|  | 2      |                         |            |           |         |          |
|--|--------|-------------------------|------------|-----------|---------|----------|
|  |        |                         | Offenses   |           | Arrests |          |
|  |        | Group "A" Offenses      | # Reported | # Cleared | Adult   | Juvenile |
|  |        | Murder                  | 0          | 0         | 0       | 0        |
| Offense Overview                           |        | Negligent Manslaughter  | 0          | 0         | 0       | 0        |
| <ul> <li>Offense total</li> </ul>          | 291    | Forcible Rape           | 1          | 1         | 1       | 0        |
| <ul> <li>% change from 2011</li> </ul>     | 16.4   | Robbery                 | 0          | 0         | 0       | 0        |
| <ul> <li># of cleared offenses</li> </ul>  | 106    | Aggravated Assault      | 4          | 4         | 2       | 1        |
| <ul> <li>Percent cleared</li> </ul>        | 36.4   | Burglary                | 18         | 1         | 1       | 0        |
|  |        | Larceny                 | 82         | 16        | 10      | 2        |
| <ul> <li>Group "A" Crime Rate</li> </ul>   |        | Motor Vehicle Theft     | 1          | 0         | 0       | 0        |
| per 100,000 population                     | 4816.3 | Arson                   | 1          | 0         | 0       | 0        |
|  |        | Simple Assault          | 53         | 35        | 16      | 9        |
| <ul> <li>Summary based reportir</li> </ul> | ng     | Intimidation            | 12         | 4         | 2       | 0        |
| crime rate per 100,000                     |        | Bribery                 | 0          | 0         | 0       | 0        |
| population is calculated                   |        | Counterfeiting/Forgery  | 4          | 1         | 0       | 0        |
| for other state crime                      |        | Vandalism               | 52         | 7         | 5       | 3        |
| comparisons only.                          | 1770.9 | Drug/Narcotics          | 23         | 20        | 9       | 4        |
|  |        | Drug Equipment          | 15         | 13        | 3       | 0        |
|  |        | Embezzlement            | 0          | 0         | 0       | 0        |
|  |        | Extortion/Blackmail     | 0          | 0         | 0       | 0        |
| Arrest Overview                            |        | Fraud                   | 16         | 2         | 1       | 0        |
| <ul> <li>Arrest total</li> </ul>           | 204    | Gambling                | 0          | 0         | 0       | 0        |
| <ul> <li>% change from 2011</li> </ul>     | 25.2   | Kidnapping              | 0          | 0         | 0       | 0        |
| <ul> <li>Adult arrest total</li> </ul>     | 151    | Pornography             | 1          | 0         | 0       | 0        |
| <ul> <li>Juvenile arrest total</li> </ul>  | 53     | Prostitution            | 0          | 0         | 0       | 0        |
|  |        | Forcible Sodomy         | 3          | 0         | 0       | 0        |
| <ul> <li>Arrest Rate per</li> </ul>        |        | Sexual Assault w/Object | 0          | 0         | 0       | 0        |
| 100,000 population                         | 3376.4 | Forcible Fondling       | 3          | 2         | 0       | 2        |
|  |        | Incest                  | 0          | 0         | 0       | 0        |
|  |        | Statutory Rape          | 2          | 0         | 0       | 0        |
|  |        | Stolen Property         | 0          | 0         | 0       | 0        |
|  |        | Weapon Law Violation    | 0          | 0         | 0       | 0        |
|  |        | Total Group "A"         | 291        | 106       | 50      | 21       |

#### Total Offenses - 5 year trend



Total Arrests - 5 year trend



Agency/County Information

|                           | Arrests |          |  |
|---------------------------|---------|----------|--|
| Group "B" Arrests         | Adult   | Juvenile |  |
| Bad Checks                | 1       | 0        |  |
| Curfew/Vagrancy           | 0       | 6        |  |
| Disorderly Conduct        | 20      | 2        |  |
| DUI                       | 28      | 2        |  |
| Drunkenness               | 1       | 0        |  |
| Family Offense-nonviolent | 0       | 0        |  |
| Liquor Law Violation      | 21      | 12       |  |
| Peeping Tom               | 0       | 0        |  |
| Runaways                  | 0       | 0        |  |
| Trespass                  | 2       | 3        |  |
| All Other Offenses        | 28      | 7        |  |
| Total Group "B"           | 101     | 32       |  |