Agency 2012 Crime Report

St. Maries Police Department

Population: 2,398 County: Benewah

Offense Overview	
------------------	--

 Offense total 	144
% change from 2011	125.0
# of cleared offenses	97
 Percent cleared 	67.4

- Group "A" Crime Rate per 100,000 population 6005.0
- Summary based reporting crime rate per 100,000 population is calculated for other state crime comparisons only.

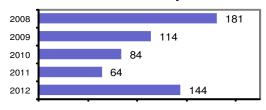
Arrest Overview

Arrest total	116
• % change from 2011	132.0
 Adult arrest total 	99
 Juvenile arrest total 	17

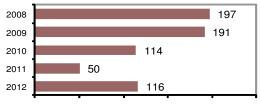
Arrest Rate per 100,000 population 4837.4

	Offe	nses	Arre	ests
Group "A" Offenses	# Reported	# Cleared	Adult	Juvenile
Murder	0	0	0	0
Negligent Manslaughter	0	0	0	0
Forcible Rape	0	0	0	0
Robbery	1	1	1	0
Aggravated Assault	12	6	6	0
Burglary	9	3	4	1
Larceny	14	2	1	0
Motor Vehicle Theft	0	0	0	0
Arson	0	0	0	0
Simple Assault	29	22	15	2
Intimidation	4	2	1	1
Bribery	0	0	0	0
Counterfeiting/Forgery	1	1	0	0
Vandalism	11	7	4	3
Drug/Narcotics	31	27	21	2
Drug Equipment	21	21	7	0
Embezzlement	1	1	1	0
Extortion/Blackmail	0	0	0	0
Fraud	4	0	0	0
Gambling	0	0	0	0
Kidnapping	2	2	2	0
Pornography	0	0	0	0
Prostitution	0	0	0	0
Forcible Sodomy	1	0	0	0
Sexual Assault w/Object	0	0	0	0
Forcible Fondling	0	0	0	0
Incest	0	0	0	0
Statutory Rape	2	1	0	0
Stolen Property	0	0	0	0
Weapon Law Violation	1	1	0	0
Total Group "A"	144	97	63	9

Total Offenses - 5 year trend



Total Arrests - 5 year trend



	Arrests	
Group "B" Arrests	Adult	Juvenile
Bad Checks	0	0
Curfew/Vagrancy	0	0
Disorderly Conduct	2	0
DUI	12	0
Drunkenness	0	0
Family Offense-nonviolent	0	0
Liquor Law Violation	4	3
Peeping Tom	0	0
Runaways	0	4
Trespass	0	0
All Other Offenses	18	1
Total Group "B"	36	8

Agency 2012 Crime Report

Benewah County Sheriff

Population: 6,873 County: Benewah

Offense C	verview
-----------	---------

 Offense total 	168
% change from 2011	57.0
• # of cleared offenses	116
 Percent cleared 	69.0

- Group "A" Crime Rate per 100,000 population 2444.3
- Summary based reporting crime rate per 100,000 population is calculated for other state crime comparisons only. 1003.9

Arrest Overview

 Arrest total 	260
% change from 2011	15.0
 Adult arrest total 	244
 Juvenile arrest total 	16

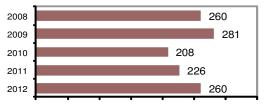
Arrest Rate per 100,000 population 3782.9

		nses		ests
Group "A" Offenses	# Reported	# Cleared	Adult	Juvenile
Murder	0	0	0	0
Negligent Manslaughter	0	0	0	0
Forcible Rape	0	0	0	0
Robbery	0	0	0	0
Aggravated Assault	12	12	9	0
Burglary	28	15	21	0
Larceny	22	5	5	2
Motor Vehicle Theft	5	3	3	0
Arson	2	2	2	0
Simple Assault	31	20	20	0
Intimidation	0	0	0	0
Bribery	0	0	0	0
Counterfeiting/Forgery	1	1	1	0
Vandalism	9	5	5	1
Drug/Narcotics	24	22	14	3
Drug Equipment	29	26	7	0
Embezzlement	0	0	0	0
Extortion/Blackmail	0	0	0	0
Fraud	0	0	0	0
Gambling	0	0	0	0
Kidnapping	0	0	0	0
Pornography	0	0	0	0
Prostitution	0	0	0	0
Forcible Sodomy	0	0	0	0
Sexual Assault w/Object	0	0	0	0
Forcible Fondling	0	0	0	0
Incest	0	0	0	0
Statutory Rape	0	0	0	0
Stolen Property	0	0	0	0
Weapon Law Violation	5	5	5	1
Total Group "A"	168	116	92	7

Total Offenses - 5 year trend



Total Arrests - 5 year trend



	Arrests	
Group "B" Arrests	Adult	Juvenile
Bad Checks	1	0
Curfew/Vagrancy	0	0
Disorderly Conduct	0	0
DUI	30	0
Drunkenness	0	0
Family Offense-nonviolent	2	0
Liquor Law Violation	7	1
Peeping Tom	0	0
Runaways	0	0
Trespass	3	0
All Other Offenses	109	8
Total Group "B"	152	9

page 101

2012 Crime In Idaho

Agency 2012 Crime Report

Benewah County Total

Population: 9,271 County: Benewah

Offense Overview	
 Offense total 	312
% change from 2011	82.5
# of cleared offenses	213
 Percent cleared 	68.3

• Group "A" Crime Rate per 100,000 population 3365.3

 Summary based reporting crime rate per 100,000 population is calculated for other state crime comparisons only.

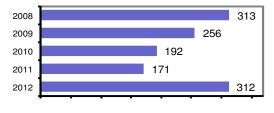
Arrest Overview

 Arrest total 	376
% change from 2011	36.2
 Adult arrest total 	343
 Juvenile arrest total 	33

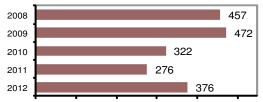
Arrest Rate per 100,000 population 4055.7

	Offenses		Arrests	
Group "A" Offenses	# Reported	# Cleared	Adult	Juvenile
Murder	0	0	0	0
Negligent Manslaughter	0	0	0	0
Forcible Rape	0	0	0	0
Robbery	1	1	1	0
Aggravated Assault	24	18	15	0
Burglary	37	18	25	1
Larceny	36	7	6	2
Motor Vehicle Theft	5	3	3	0
Arson	2	2	2	0
Simple Assault	60	42	35	2
Intimidation	4	2	1	1
Bribery	0	0	0	0
Counterfeiting/Forgery	2	2	1	0
Vandalism	20	12	9	4
Drug/Narcotics	55	49	35	5
Drug Equipment	50	47	14	0
Embezzlement	1	1	1	0
Extortion/Blackmail	0	0	0	0
Fraud	4	0	0	0
Gambling	0	0	0	0
Kidnapping	2	2	2	0
Pornography	0	0	0	0
Prostitution	0	0	0	0
Forcible Sodomy	1	0	0	0
Sexual Assault w/Object	0	0	0	0
Forcible Fondling	0	0	0	0
Incest	0	0	0	0
Statutory Rape	2	1	0	0
Stolen Property	0	0	0	0
Weapon Law Violation	6	6	5	1
Total Group "A"	312	213	155	16

Total Offenses - 5 year trend



Total Arrests - 5 year trend



	Arrests		
Group "B" Arrests	Adult	Juvenile	
Bad Checks	1	0	
Curfew/Vagrancy	0	0	
Disorderly Conduct	2	0	
DUI	42	0	
Drunkenness	0	0	
Family Offense-nonviolent	2	0	
Liquor Law Violation	11	4	
Peeping Tom	0	0	
Runaways	0	4	
Trespass	3	0	
All Other Offenses	127	9	
Total Group "B"	188	17	