Bellevue Marshal

Population: 2,283 County: Blaine

Offense Overview

| Offense total | 64 |
|--------------------------------------|------|
| % change from 2011 | 6.7 |
| • # of cleared offenses | 41 |
| Percent cleared | 64.1 |

- Group "A" Crime Rate per 100,000 population 2803.3
- Summary based reporting crime rate per 100,000 population is calculated for other state crime comparisons only. 1708.3

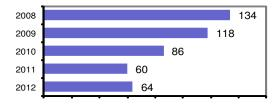
Arrest Overview

| Arrest total | 79 |
|---|------|
| % change from 2011 | 41.1 |
| Adult arrest total | 71 |
| Juvenile arrest total | 8 |

Arrest Rate per 100,000 population 3460.4

| | Offenses | | | ests |
|-------------------------|------------|-----------|-------|----------|
| Group "A" Offenses | # Reported | # Cleared | Adult | Juvenile |
| Murder | 1 | 1 | 1 | 0 |
| Negligent Manslaughter | 0 | 0 | 0 | 0 |
| Forcible Rape | 0 | 0 | 1 | 0 |
| Robbery | 0 | 0 | 0 | 0 |
| Aggravated Assault | 14 | 13 | 10 | 0 |
| Burglary | 11 | 3 | 4 | 0 |
| Larceny | 10 | 3 | 1 | 0 |
| Motor Vehicle Theft | 3 | 0 | 0 | 0 |
| Arson | 0 | 0 | 0 | 0 |
| Simple Assault | 3 | 3 | 3 | 0 |
| Intimidation | 1 | 1 | 1 | 0 |
| Bribery | 0 | 0 | 0 | 0 |
| Counterfeiting/Forgery | 3 | 3 | 3 | 0 |
| Vandalism | 7 | 3 | 1 | 2 |
| Drug/Narcotics | 4 | 4 | 4 | 0 |
| Drug Equipment | 3 | 3 | 0 | 0 |
| Embezzlement | 0 | 0 | 0 | 0 |
| Extortion/Blackmail | 0 | 0 | 1 | 0 |
| Fraud | 2 | 2 | 1 | 0 |
| Gambling | 0 | 0 | 0 | 0 |
| Kidnapping | 0 | 0 | 0 | 0 |
| Pornography | 0 | 0 | 0 | 0 |
| Prostitution | 0 | 0 | 0 | 0 |
| Forcible Sodomy | 0 | 0 | 0 | 0 |
| Sexual Assault w/Object | 0 | 0 | 0 | 0 |
| Forcible Fondling | 2 | 2 | 1 | 1 |
| Incest | 0 | 0 | 0 | 0 |
| Statutory Rape | 0 | 0 | 0 | 0 |
| Stolen Property | 0 | 0 | 0 | 0 |
| Weapon Law Violation | 0 | 0 | 0 | 0 |
| Total Group "A" | 64 | 41 | 32 | 3 |

Total Offenses - 5 year trend





| | Arrests | |
|---------------------------|---------|----------|
| Group "B" Arrests | Adult | Juvenile |
| Bad Checks | 1 | 0 |
| Curfew/Vagrancy | 0 | 0 |
| Disorderly Conduct | 1 | 0 |
| DUI | 27 | 0 |
| Drunkenness | 0 | 0 |
| Family Offense-nonviolent | 0 | 0 |
| Liquor Law Violation | 2 | 1 |
| Peeping Tom | 0 | 0 |
| Runaways | 0 | 0 |
| Trespass | 1 | 0 |
| All Other Offenses | 7 | 4 |
| Total Group "B" | 39 | 5 |

Hailey Police Department

Population: County: 7,946 Blaine

Offense Overview

| Offense total | 225 |
|-------------------------------------|------|
| • % change from 2011 | 9.8 |
| • # of cleared offenses | 144 |
| Percent cleared | 64.0 |

- Group "A" Crime Rate per 100,000 population 2831.6
- Summary based reporting crime rate per 100,000 population is calculated for other state crime comparisons only.

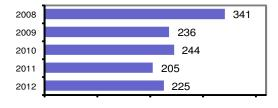
Arrest Overview

| Arrest total | 259 |
|---|-----|
| % change from 2011 | 1.2 |
| Adult arrest total | 176 |
| Juvenile arrest total | 83 |
| | |

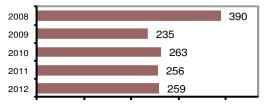
Arrest Rate per 100,000 population 3259.5

| | Offenses | | Arre | ests |
|-------------------------|------------|-----------|-------|----------|
| Group "A" Offenses | # Reported | # Cleared | Adult | Juvenile |
| Murder | 0 | 0 | 0 | 0 |
| Negligent Manslaughter | 0 | 0 | 0 | 0 |
| Forcible Rape | 4 | 2 | 1 | 0 |
| Robbery | 0 | 0 | 0 | 0 |
| Aggravated Assault | 29 | 28 | 22 | 7 |
| Burglary | 21 | 6 | 4 | 0 |
| Larceny | 35 | 13 | 8 | 3 |
| Motor Vehicle Theft | 10 | 4 | 4 | 2 |
| Arson | 1 | 0 | 0 | 0 |
| Simple Assault | 16 | 16 | 11 | 0 |
| Intimidation | 3 | 3 | 4 | 0 |
| Bribery | 0 | 0 | 0 | 0 |
| Counterfeiting/Forgery | 2 | 2 | 3 | 0 |
| Vandalism | 53 | 21 | 8 | 8 |
| Drug/Narcotics | 22 | 22 | 8 | 21 |
| Drug Equipment | 13 | 13 | 4 | 3 |
| Embezzlement | 0 | 0 | 0 | 0 |
| Extortion/Blackmail | 0 | 0 | 0 | 0 |
| Fraud | 9 | 7 | 4 | 0 |
| Gambling | 0 | 0 | 0 | 0 |
| Kidnapping | 0 | 0 | 0 | 0 |
| Pornography | 0 | 0 | 0 | 0 |
| Prostitution | 0 | 0 | 0 | 0 |
| Forcible Sodomy | 0 | 0 | 0 | 0 |
| Sexual Assault w/Object | 0 | 0 | 0 | 0 |
| Forcible Fondling | 1 | 1 | 1 | 0 |
| Incest | 0 | 0 | 0 | 0 |
| Statutory Rape | 0 | 0 | 0 | 0 |
| Stolen Property | 2 | 2 | 0 | 2 |
| Weapon Law Violation | 4 | 4 | 1 | 1 |
| Total Group "A" | 225 | 144 | 83 | 47 |

Total Offenses - 5 year trend



Total Arrests - 5 year trend



| | Arrests | |
|---------------------------|---------|----------|
| Group "B" Arrests | Adult | Juvenile |
| Bad Checks | 1 | 0 |
| Curfew/Vagrancy | 0 | 0 |
| Disorderly Conduct | 4 | 0 |
| DUI | 42 | 4 |
| Drunkenness | 0 | 0 |
| Family Offense-nonviolent | 0 | 0 |
| Liquor Law Violation | 20 | 15 |
| Peeping Tom | 0 | 0 |
| Runaways | 0 | 0 |
| Trespass | 2 | 1 |
| All Other Offenses | 24 | 16 |
| Total Group "B" | 93 | 36 |

Agency/County Information

page 109

2012 Crime In Idaho

Ketchum Police Department

Population: County: 2,712 Blaine

Offense Overview

| Offense total | 151 |
|---|------|
| % change from 2011 | 31.3 |
| # of cleared offenses | 70 |
| Percent cleared | 46.4 |

- Group "A" Crime Rate per 100,000 population 5567.8
- Summary based reporting crime rate per 100,000 population is calculated for other state crime comparisons only. 2765.5

Arrest Overview

| Arrest total | 87 |
|---|------|
| % change from 2011 | 11.5 |
| Adult arrest total | 82 |
| Juvenile arrest total | 5 |

Arrest Rate per 100,000 population 3208.0

| | Offenses | | | ests |
|-------------------------|------------|-----------|-------|----------|
| Group "A" Offenses | # Reported | # Cleared | Adult | Juvenile |
| Murder | 0 | 0 | 0 | 0 |
| Negligent Manslaughter | 0 | 0 | 0 | 0 |
| Forcible Rape | 0 | 0 | 0 | 0 |
| Robbery | 0 | 0 | 0 | 0 |
| Aggravated Assault | 13 | 11 | 3 | 2 |
| Burglary | 11 | 4 | 1 | 1 |
| Larceny | 47 | 10 | 6 | 0 |
| Motor Vehicle Theft | 4 | 1 | 0 | 0 |
| Arson | 0 | 0 | 0 | 0 |
| Simple Assault | 13 | 12 | 5 | 0 |
| Intimidation | 2 | 2 | 0 | 0 |
| Bribery | 0 | 0 | 0 | 0 |
| Counterfeiting/Forgery | 2 | 1 | 0 | 0 |
| Vandalism | 44 | 18 | 3 | 0 |
| Drug/Narcotics | 5 | 5 | 2 | 0 |
| Drug Equipment | 4 | 3 | 2 | 0 |
| Embezzlement | 1 | 0 | 0 | 0 |
| Extortion/Blackmail | 0 | 0 | 0 | 0 |
| Fraud | 4 | 2 | 0 | 0 |
| Gambling | 0 | 0 | 0 | 0 |
| Kidnapping | 0 | 0 | 0 | 0 |
| Pornography | 0 | 0 | 0 | 0 |
| Prostitution | 0 | 0 | 0 | 0 |
| Forcible Sodomy | 0 | 0 | 0 | 0 |
| Sexual Assault w/Object | 0 | 0 | 0 | 0 |
| Forcible Fondling | 0 | 0 | 0 | 0 |
| Incest | 0 | 0 | 0 | 0 |
| Statutory Rape | 0 | 0 | 0 | 0 |
| Stolen Property | 0 | 0 | 0 | 0 |
| Weapon Law Violation | 1 | 1 | 1 | 0 |
| Total Group "A" | 151 | 70 | 23 | 3 |

Total Offenses - 5 year trend





| | Arrests | |
|---------------------------|---------|----------|
| Group "B" Arrests | Adult | Juvenile |
| Bad Checks | 0 | 0 |
| Curfew/Vagrancy | 0 | 0 |
| Disorderly Conduct | 3 | 0 |
| DUI | 28 | 0 |
| Drunkenness | 2 | 0 |
| Family Offense-nonviolent | 0 | 0 |
| Liquor Law Violation | 5 | 0 |
| Peeping Tom | 0 | 0 |
| Runaways | 0 | 0 |
| Trespass | 7 | 0 |
| All Other Offenses | 14 | 2 |
| Total Group "B" | 59 | 2 |

Agency/County Information

page 110

Sun Valley Police Department

Population: County:

1,404 Blaine

Offense Overview

Offense total
% change from 2011
of cleared offenses
Percent cleared
20.0

• Group "A" Crime Rate per 100,000 population 2492.9

 Summary based reporting crime rate per 100,000 population is calculated for other state crime comparisons only.

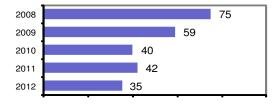
Arrest Overview

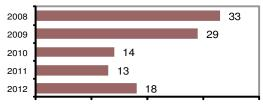
| Arrest total | 18 |
|---|------|
| • % change from 2011 | 38.5 |
| Adult arrest total | 18 |
| Juvenile arrest total | 0 |

Arrest Rate per 100,000 population 1282.1

| | | nses | | ests |
|-------------------------|------------|-----------|-------|----------|
| Group "A" Offenses | # Reported | # Cleared | Adult | Juvenile |
| Murder | 0 | 0 | 0 | 0 |
| Negligent Manslaughter | 0 | 0 | 0 | 0 |
| Forcible Rape | 0 | 0 | 0 | 0 |
| Robbery | 0 | 0 | 0 | 0 |
| Aggravated Assault | 1 | 1 | 3 | 0 |
| Burglary | 3 | 0 | 0 | 0 |
| Larceny | 10 | 1 | 1 | 0 |
| Motor Vehicle Theft | 2 | 1 | 0 | 0 |
| Arson | 0 | 0 | 0 | 0 |
| Simple Assault | 4 | 2 | 2 | 0 |
| Intimidation | 0 | 0 | 0 | 0 |
| Bribery | 0 | 0 | 0 | 0 |
| Counterfeiting/Forgery | 0 | 0 | 0 | 0 |
| Vandalism | 6 | 0 | 0 | 0 |
| Drug/Narcotics | 2 | 2 | 1 | 0 |
| Drug Equipment | 1 | 0 | 0 | 0 |
| Embezzlement | 0 | 0 | 0 | 0 |
| Extortion/Blackmail | 0 | 0 | 0 | 0 |
| Fraud | 4 | 0 | 0 | 0 |
| Gambling | 0 | 0 | 0 | 0 |
| Kidnapping | 0 | 0 | 0 | 0 |
| Pornography | 0 | 0 | 0 | 0 |
| Prostitution | 0 | 0 | 0 | 0 |
| Forcible Sodomy | 0 | 0 | 0 | 0 |
| Sexual Assault w/Object | 0 | 0 | 0 | 0 |
| Forcible Fondling | 0 | 0 | 0 | 0 |
| Incest | 0 | 0 | 0 | 0 |
| Statutory Rape | 0 | 0 | 0 | 0 |
| Stolen Property | 1 | 0 | 0 | 0 |
| Weapon Law Violation | 1 | 0 | 0 | 0 |
| Total Group "A" | 35 | 7 | 7 | 0 |

Total Offenses - 5 year trend





| | Arrests | | |
|---------------------------|---------|----------|--|
| Group "B" Arrests | Adult | Juvenile | |
| Bad Checks | 0 | 0 | |
| Curfew/Vagrancy | 0 | 0 | |
| Disorderly Conduct | 0 | 0 | |
| DUI | 8 | 0 | |
| Drunkenness | 0 | 0 | |
| Family Offense-nonviolent | 0 | 0 | |
| Liquor Law Violation | 1 | 0 | |
| Peeping Tom | 0 | 0 | |
| Runaways | 0 | 0 | |
| Trespass | 0 | 0 | |
| All Other Offenses | 2 | 0 | |
| Total Group "B" | 11 | 0 | |

Agency/County Information

page 111

Blaine County Sheriff

Population: 6,998 County: Blaine

| Offense Overview | |
|---|--------|
| Offense total | 111 |
| % change from 2011 | -5.1 |
| # of cleared offenses | 57 |
| Percent cleared | 51.4 |
| Group "A" Crime Rate | |
| per 100,000 population | 1586.2 |

 Summary based reporting crime rate per 100,000 population is calculated for other state crime comparisons only.

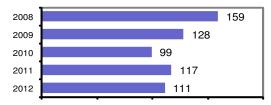
Arrest Overview


| Arrest total | 166 |
|---|-----|
| % change from 2011 | 7.8 |
| Adult arrest total | 149 |
| Juvenile arrest total | 17 |

• Arrest Rate per 100,000 population 2372.1

| | | nses | | ests |
|-------------------------|------------|-----------|-------|----------|
| Group "A" Offenses | # Reported | # Cleared | Adult | Juvenile |
| Murder | 0 | 0 | 0 | 0 |
| Negligent Manslaughter | 0 | 0 | 0 | 0 |
| Forcible Rape | 0 | 0 | 0 | 0 |
| Robbery | 0 | 0 | 0 | 0 |
| Aggravated Assault | 8 | 7 | 4 | 0 |
| Burglary | 14 | 3 | 1 | 2 |
| Larceny | 16 | 4 | 1 | 0 |
| Motor Vehicle Theft | 5 | 2 | 1 | 0 |
| Arson | 1 | 0 | 0 | 0 |
| Simple Assault | 14 | 9 | 9 | 0 |
| Intimidation | 4 | 2 | 1 | 0 |
| Bribery | 0 | 0 | 0 | 0 |
| Counterfeiting/Forgery | 2 | 1 | 0 | 0 |
| Vandalism | 16 | 4 | 0 | 0 |
| Drug/Narcotics | 11 | 11 | 8 | 1 |
| Drug Equipment | 10 | 10 | 4 | 0 |
| Embezzlement | 0 | 0 | 0 | 0 |
| Extortion/Blackmail | 0 | 0 | 0 | 0 |
| Fraud | 5 | 1 | 1 | 1 |
| Gambling | 0 | 0 | 0 | 0 |
| Kidnapping | 0 | 0 | 0 | 0 |
| Pornography | 0 | 0 | 0 | 0 |
| Prostitution | 0 | 0 | 0 | 0 |
| Forcible Sodomy | 0 | 0 | 0 | 0 |
| Sexual Assault w/Object | 0 | 0 | 0 | 0 |
| Forcible Fondling | 1 | 0 | 0 | 0 |
| Incest | 0 | 0 | 0 | 0 |
| Statutory Rape | 1 | 0 | 0 | 0 |
| Stolen Property | 0 | 0 | 0 | 0 |
| Weapon Law Violation | 3 | 3 | 3 | 0 |
| Total Group "A" | 111 | 57 | 33 | 4 |

Total Offenses - 5 year trend





| | Arrests | | |
|---------------------------|---------|----------|--|
| Group "B" Arrests | Adult | Juvenile | |
| Bad Checks | 0 | 0 | |
| Curfew/Vagrancy | 0 | 0 | |
| Disorderly Conduct | 3 | 0 | |
| DUI | 28 | 1 | |
| Drunkenness | 0 | 0 | |
| Family Offense-nonviolent | 0 | 0 | |
| Liquor Law Violation | 13 | 5 | |
| Peeping Tom | 0 | 0 | |
| Runaways | 0 | 0 | |
| Trespass | 3 | 0 | |
| All Other Offenses | 69 | 7 | |
| Total Group "B" | 116 | 13 | |

Agency/County Information

page 112

Blaine County Total

Population: 21,343 County: Blaine

Offense Overview

| Offense total | 586 |
|--------------------------------------|------|
| % change from 2011 | 8.7 |
| • # of cleared offenses | 319 |
| Percent cleared | 54.4 |

- Group "A" Crime Rate per 100,000 population 2745.6
- Summary based reporting crime rate per 100,000 population is calculated for other state crime comparisons only.

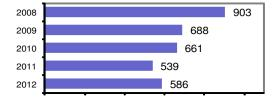
Arrest Overview

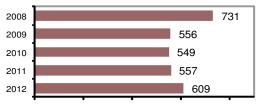
| Arrest total | 609 |
|---|-----|
| % change from 2011 | 9.3 |
| Adult arrest total | 496 |
| Juvenile arrest total | 113 |

Arrest Rate per 100,000 population 2853.4

| | Offe | nses | Arre | ests |
|-------------------------|------------|-----------|-------|----------|
| Group "A" Offenses | # Reported | # Cleared | Adult | Juvenile |
| Murder | 1 | 1 | 1 | 0 |
| Negligent Manslaughter | 0 | 0 | 0 | 0 |
| Forcible Rape | 4 | 2 | 2 | 0 |
| Robbery | 0 | 0 | 0 | 0 |
| Aggravated Assault | 65 | 60 | 42 | 9 |
| Burglary | 60 | 16 | 10 | 3 |
| Larceny | 118 | 31 | 17 | 3 |
| Motor Vehicle Theft | 24 | 8 | 5 | 2 |
| Arson | 2 | 0 | 0 | 0 |
| Simple Assault | 50 | 42 | 30 | 0 |
| Intimidation | 10 | 8 | 6 | 0 |
| Bribery | 0 | 0 | 0 | 0 |
| Counterfeiting/Forgery | 9 | 7 | 6 | 0 |
| Vandalism | 126 | 46 | 12 | 10 |
| Drug/Narcotics | 44 | 44 | 23 | 22 |
| Drug Equipment | 31 | 29 | 10 | 3 |
| Embezzlement | 1 | 0 | 0 | 0 |
| Extortion/Blackmail | 0 | 0 | 1 | 0 |
| Fraud | 24 | 12 | 6 | 1 |
| Gambling | 0 | 0 | 0 | 0 |
| Kidnapping | 0 | 0 | 0 | 0 |
| Pornography | 0 | 0 | 0 | 0 |
| Prostitution | 0 | 0 | 0 | 0 |
| Forcible Sodomy | 0 | 0 | 0 | 0 |
| Sexual Assault w/Object | 0 | 0 | 0 | 0 |
| Forcible Fondling | 4 | 3 | 2 | 1 |
| Incest | 0 | 0 | 0 | 0 |
| Statutory Rape | 1 | 0 | 0 | 0 |
| Stolen Property | 3 | 2 | 0 | 2 |
| Weapon Law Violation | 9 | 8 | 5 | 1 |
| Total Group "A" | 586 | 319 | 178 | 57 |

Total Offenses - 5 year trend





| | Arrests | | |
|---------------------------|---------|----------|--|
| Group "B" Arrests | Adult | Juvenile | |
| Bad Checks | 2 | 0 | |
| Curfew/Vagrancy | 0 | 0 | |
| Disorderly Conduct | 11 | 0 | |
| DUI | 133 | 5 | |
| Drunkenness | 2 | 0 | |
| Family Offense-nonviolent | 0 | 0 | |
| Liquor Law Violation | 41 | 21 | |
| Peeping Tom | 0 | 0 | |
| Runaways | 0 | 0 | |
| Trespass | 13 | 1 | |
| All Other Offenses | 116 | 29 | |
| Total Group "B" | 318 | 56 | |