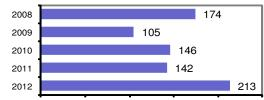
Ponderay Police Department

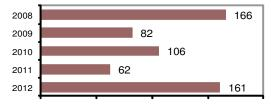
Population: 1,143 County: Bonner

					-7	
			Offenses		Arre	ests
		Group "A" Offenses	# Reported	# Cleared	Adult	Juvenile
		Murder	0	0	0	0
Offense Overview		Negligent Manslaughter	0	0	0	0
 Offense total 	213	Forcible Rape	2	1	0	0
 % change from 2011 	50.0	Robbery	0	0	0	0
 # of cleared offenses 	89	Aggravated Assault	0	0	1	0
 Percent cleared 	41.8	Burglary	15	1	3	1
		Larceny	110	40	30	6
 Group "A" Crime Rate 		Motor Vehicle Theft	4	1	0	0
per 100,000 population	18635.2	Arson	0	0	0	0
		Simple Assault	12	10	6	0
 Summary based reporti 	ng	Intimidation	1	0	0	0
crime rate per 100,000		Bribery	0	0	0	0
population is calculated	l	Counterfeiting/Forgery	3	0	0	0
for other state crime		Vandalism	20	2	2	0
comparisons only.	11461.1	Drug/Narcotics	23	21	16	0
		Drug Equipment	12	10	5	1
		Embezzlement	0	0	0	0
		Extortion/Blackmail	0	0	0	0
Arrest Overview		Fraud	6	0	0	0
 Arrest total 	161	Gambling	0	0	0	0
 % change from 2011 	159.7	Kidnapping	0	0	0	0
 Adult arrest total 	147	Pornography	0	0	0	0
 Juvenile arrest total 	14	Prostitution	0	0	0	0
		Forcible Sodomy	0	0	0	0
 Arrest Rate per 		Sexual Assault w/Object	0	0	0	0
100,000 population	14085.7	Forcible Fondling	2	1	0	0
		Incest	0	0	0	0
		Statutory Rape	0	0	0	0
		Stolen Property	0	0	0	0
		Weapon Law Violation	3	2	1	0
		Total Group "A"	213	89	64	8

Total Offenses - 5 year trend



Total Arrests - 5 year trend

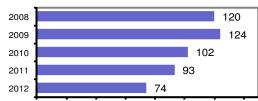


Agency/County Information

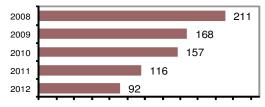
	Arrests		
Group "B" Arrests	Adult	Juvenile	
Bad Checks	0	0	
Curfew/Vagrancy	0	0	
Disorderly Conduct	0	0	
DUI	27	0	
Drunkenness	0	0	
Family Offense-nonviolent	1	0	
Liquor Law Violation	4	2	
Peeping Tom	0	0	
Runaways	0	0	
Trespass	2	0	
All Other Offenses	49	4	
Total Group "B"	83	6	

			Popu	lation:	1,759	
Priest River Police D	epartment		Οοι	inty:	Bonner	
	_	Offe	nses	Arre	Arrests	
	Group "A" Offenses	# Reported	# Cleared	Adult	Juvenile	
	Murder	1	1	1	0	
Offense Overview	Negligent Manslaughter	0	0	0	0	
Offense total 74	Forcible Rape	0	0	0	0	
 % change from 2011 -20.4 	Robbery	0	0	0	0	
• # of cleared offenses 49	Aggravated Assault	0	0	0	0	
 Percent cleared 66.2 	Burglary	5	0	0	0	
	Larceny	15	7	4	1	
 Group "A" Crime Rate 	Motor Vehicle Theft	3	0	0	0	
per 100,000 population 4206.9	Arson	0	0	0	0	
	Simple Assault	16	15	10	2	
 Summary based reporting 	Intimidation	3	3	2	1	
crime rate per 100,000	Bribery	0	0	0	0	
population is calculated	Counterfeiting/Forgery	1	0	0	0	
for other state crime	Vandalism	8	3	3	0	
comparisons only. 1364.4	Drug/Narcotics	12	11	11	1	
	Drug Equipment	7	7	4	0	
	Embezzlement	0	0	0	0	
	Extortion/Blackmail	0	0	0	0	
Arrest Overview	Fraud	2	1	0	0	
Arrest total 92	Gambling	0	0	0	0	
• % change from 2011 -20.7	Kidnapping	0	0	0	0	
Adult arrest total 79	Pornography	0	0	0	0	
Juvenile arrest total	Prostitution	0	0	0	0	
	Forcible Sodomy	0	0	0	0	
 Arrest Rate per 	Sexual Assault w/Object	-	0	0	0	
100,000 population 5230.2	Forcible Fondling	0	0	0	0	
	Incest	0	0	0	0	
	Statutory Rape	0	0	0	0	
	Stolen Property	0 0	0	0	0	
	Weapon Law Violation	1	1	1	0	
	Total Group "A"	74	49	36	5	

Total Offenses - 4 year trend



Total Arrests - 4 year trend




Agency/County Information

	Arrests		
Group "B" Arrests	Adult	Juvenile	
Bad Checks	0	0	
Curfew/Vagrancy	0	0	
Disorderly Conduct	0	0	
DUI	12	0	
Drunkenness	0	0	
Family Offense-nonviolent	1	0	
Liquor Law Violation	3	1	
Peeping Tom	0	0	
Runaways	0	0	
Trespass	0	0	
All Other Offenses	27	7	
Total Group "B"	43	8	

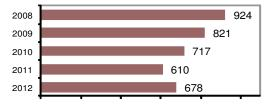
2012 Crime In Idaho

Carallar a tart Da	L. D.	4 4		Popu	lation:	7,404
Sandpoint Po	lice De	partment		Coι	unty:	Bonner
			Offe	nses	Arre	ests
		Group "A" Offenses	# Reported	# Cleared	Adult	Juvenile
		Murder	0	0	0	0
Offense Overview		Negligent Manslaughter	0	0	0	0
 Offense total 	784	Forcible Rape	0	0	1	0
 % change from 2011 	21.0	Robbery	1	1	0	1
 # of cleared offenses 	347	Aggravated Assault	6	6	4	2
 Percent cleared 	44.3	Burglary	86	15	11	6
		Larceny	260	44	18	18
 Group "A" Crime Rate 		Motor Vehicle Theft	12	2	0	0
per 100,000 population	10588.9	Arson	1	0	0	0
		Simple Assault	117	85	28	16
 Summary based reporti 	ing	Intimidation	1	1	0	0
crime rate per 100,000		Bribery	0	0	0	0
population is calculated	ł	Counterfeiting/Forgery	5	1	0	0
for other state crime		Vandalism	76	14	4	4
comparisons only.	4943.3	Drug/Narcotics	99	96	71	20
		Drug Equipment	64	63	15	10
		Embezzlement	0	0	0	0
		Extortion/Blackmail	0	0	0	0
Arrest Overview		Fraud	25	0	0	0
 Arrest total 	678	Gambling	0	0	0	0
 % change from 2011 	11.1	Kidnapping	0	0	0	0
 Adult arrest total 	522	Pornography	0	0	0	0
 Juvenile arrest total 	156	Prostitution	0	0	0	0
		Forcible Sodomy	0	0	0	0
 Arrest Rate per 		Sexual Assault w/Object	0	0	0	0
100,000 population	9157.2	Forcible Fondling	19	11	2	3
		Incest	0	0	0	0
		Statutory Rape	0	0	0	0
		Stolen Property	1	1	2	1
		Weapon Law Violation	11	7	6	1
		Total Group "A"	784	347	162	82

Total Offenses - 5 year trend



Total Arrests - 5 year trend



Agency/County Information


	Arrests		
Group "B" Arrests	Adult	Juvenile	
Bad Checks	0	0	
Curfew/Vagrancy	0	0	
Disorderly Conduct	1	0	
DUI	82	3	
Drunkenness	0	7	
Family Offense-nonviolent	5	0	
Liquor Law Violation	38	28	
Peeping Tom	0	0	
Runaways	0	1	
Trespass	11	2	
All Other Offenses	223	33	
Total Group "B"	360	74	

D		1.00		Popul	ation:	30,779
Bonner Coun	ty Sher	itt		Cou	inty:	Bonner
			Offenses		Arre	ests
		Group "A" Offenses	# Reported	# Cleared	Adult	Juvenile
		Murder	1	1	1	0
Offense Overview		Negligent Manslaughter	0	0	0	0
 Offense total 	987	Forcible Rape	2	0	2	0
 % change from 2011 	-6.9	Robbery	1	0	1	0
 # of cleared offenses 	349	Aggravated Assault	26	20	12	0
 Percent cleared 	35.4	Burglary	184	11	9	2
		Larceny	230	19	9	1
 Group "A" Crime Rate 		Motor Vehicle Theft	39	3	0	0
per 100,000 population	3206.7	Arson	0	0	0	0
		Simple Assault	123	75	39	1
 Summary based reportir 	ıg	Intimidation	17	0	0	0
crime rate per 100,000		Bribery	0	0	0	0
population is calculated		Counterfeiting/Forgery	3	0	0	0
for other state crime		Vandalism	60	4	0	2
comparisons only.	1569.3	Drug/Narcotics	119	108	63	2
		Drug Equipment	92	79	11	2
		Embezzlement	2	0	0	0
		Extortion/Blackmail	0	0	0	0
Arrest Overview		Fraud	41	2	0	0
 Arrest total 	985	Gambling	0	0	0	0
 % change from 2011 	8.8	Kidnapping	1	1	0	0
 Adult arrest total 	951	Pornography	0	0	0	0
 Juvenile arrest total 	34	Prostitution	0	0	0	0
		Forcible Sodomy	2	0	0	0
 Arrest Rate per 		Sexual Assault w/Object		0	0	0
100,000 population	3200.2	Forcible Fondling	28	14	5	0
		Incest	1	0	0	0
		Statutory Rape	1	1	0	0
		Stolen Property	0	0	2	0
		Weapon Law Violation	14	11	6	0
		Total Group "A"	987	349	160	10

Total Offenses - 5 year trend



Total Arrests - 5 year trend




Agency/County Information

	Arrests		
Group "B" Arrests	Adult	Juvenile	
Bad Checks	1	0	
Curfew/Vagrancy	0	0	
Disorderly Conduct	3	0	
DUI	120	4	
Drunkenness	4	0	
Family Offense-nonviolent	6	0	
Liquor Law Violation	17	4	
Peeping Tom	0	0	
Runaways	0	0	
Trespass	5	0	
All Other Offenses	635	16	
Total Group "B"	791	24	

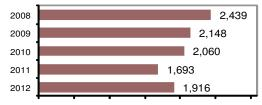
2012 Crime In Idaho

D C		1			lation:	41,085
Bonner Coun	ty Tota	al		Cou	inty:	Bonner
			Offe	nses	Arre	ests
		Group "A" Offenses	# Reported	# Cleared	Adult	Juvenile
		Murder	2	2	2	0
Offense Overview		Negligent Manslaughter	0	0	0	0
 Offense total 	2,058	Forcible Rape	4	1	3	0
 % change from 2011 	5.9	Robbery	2	1	1	1
 # of cleared offenses 	834	Aggravated Assault	32	26	17	2
 Percent cleared 	40.5	Burglary	290	27	23	9
		Larceny	615	110	61	26
 Group "A" Crime Rate 		Motor Vehicle Theft	58	6	0	0
per 100,000 population	5009.1	Arson	1	0	0	0
		Simple Assault	268	185	83	19
 Summary based reportir 	ng	Intimidation	22	4	2	1
crime rate per 100,000		Bribery	0	0	0	0
population is calculated		Counterfeiting/Forgery	12	1	0	0
for other state crime		Vandalism	164	23	9	6
comparisons only.	2443.7	Drug/Narcotics	253	236	161	23
		Drug Equipment	175	159	35	13
		Embezzlement	2	0	0	0
		Extortion/Blackmail	0	0	0	0
Arrest Overview		Fraud	74	3	0	0
 Arrest total 	1,916	Gambling	0	0	0	0
 % change from 2011 	13.2	Kidnapping	1	1	0	0
 Adult arrest total 	1,699	Pornography	0	0	0	0
 Juvenile arrest total 	217	Prostitution	0	0	0	0
		Forcible Sodomy	2	0	0	0
 Arrest Rate per 		Sexual Assault w/Object	0	0	0	0
100,000 population	4663.5	Forcible Fondling	49	26	7	3
		Incest	1	0	0	0
		Statutory Rape	1	1	0	0
		Stolen Property	1	1	4	1
		Weapon Law Violation	29	21	14	1
		Total Group "A"	2,058	834	422	105

Total Offenses - 5 year trend



Total Arrests - 5 year trend



Agency/County Information

	Arrests		
Group "B" Arrests	Adult	Juvenile	
Bad Checks	1	0	
Curfew/Vagrancy	0	0	
Disorderly Conduct	4	0	
DUI	241	7	
Drunkenness	4	7	
Family Offense-nonviolent	13	0	
Liquor Law Violation	62	35	
Peeping Tom	0	0	
Runaways	0	1	
Trespass	18	2	
All Other Offenses	934	60	
Total Group "B"	1,277	112	

2012 Crime In Idaho