Agency 2012 Crime Report

Bonners Ferry Police Department

Population: 2,524 County: Boundary

Offense Overview

 Offense total 	133
% change from 2011	26.7
# of cleared offenses	99
 Percent cleared 	74.4

- Group "A" Crime Rate per 100,000 population 5269.4
- Summary based reporting crime rate per 100,000 population is calculated for other state crime comparisons only.

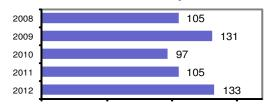
Arrest Overview

 Arrest total 	185
% change from 2011	-3.1
 Adult arrest total 	148
 Juvenile arrest total 	37

Arrest Rate per 100,000 population 7329.6

	Offenses		Arre	ests
Group "A" Offenses	# Reported	# Cleared	Adult	Juvenile
Murder	0	0	0	0
Negligent Manslaughter	0	0	0	0
Forcible Rape	0	0	0	0
Robbery	0	0	0	0
Aggravated Assault	3	3	1	0
Burglary	10	0	0	0
Larceny	25	15	11	5
Motor Vehicle Theft	1	0	0	0
Arson	0	0	0	0
Simple Assault	15	15	10	5
Intimidation	5	1	3	0
Bribery	0	0	0	0
Counterfeiting/Forgery	0	0	0	0
Vandalism	10	1	1	0
Drug/Narcotics	34	34	35	11
Drug Equipment	27	27	8	1
Embezzlement	1	1	1	0
Extortion/Blackmail	0	0	0	0
Fraud	0	0	0	0
Gambling	0	0	0	0
Kidnapping	0	0	0	0
Pornography	0	0	0	0
Prostitution	0	0	0	0
Forcible Sodomy	0	0	0	0
Sexual Assault w/Object	0	0	0	0
Forcible Fondling	0	0	0	0
Incest	0	0	0	0
Statutory Rape	1	1	1	0
Stolen Property	0	0	0	0
Weapon Law Violation	1	1	1	0
Total Group "A"	133	99	72	22

Total Offenses - 5 year trend



Total Arrests - 5 year trend



	Arrests	
Group "B" Arrests	Adult	Juvenile
Bad Checks	0	0
Curfew/Vagrancy	0	1
Disorderly Conduct	2	0
DUI	26	0
Drunkenness	0	0
Family Offense-nonviolent	1	0
Liquor Law Violation	5	7
Peeping Tom	0	0
Runaways	0	0
Trespass	1	0
All Other Offenses	41	7
Total Group "B"	76	15

Agency 2012 Crime Report

Boundary County Sheriff

Population: 8,353 County: Boundary

Offense Overview	
 Offense total 	204
% change from 2011	5.7
# of cleared offenses	62
 Percent cleared 	30.4

- Group "A" Crime Rate per 100,000 population 2442.2
- Summary based reporting crime rate per 100,000 population is calculated for other state crime comparisons only.


Arrest Overview

 Arrest total 	102
% change from 2011	-32.5
 Adult arrest total 	84
 Juvenile arrest total 	18

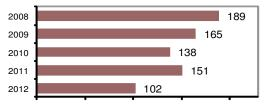
• Arrest Rate per 100,000 population 1221.1

	Offenses			ests
Group "A" Offenses	# Reported	# Cleared	Adult	Juvenile
Murder	0	0	0	0
Negligent Manslaughter	0	0	0	0
Forcible Rape	0	0	0	0
Robbery	0	0	0	0
Aggravated Assault	7	6	5	0
Burglary	67	6	3	5
Larceny	32	4	4	0
Motor Vehicle Theft	7	1	0	0
Arson	0	0	0	0
Simple Assault	14	7	6	0
Intimidation	0	0	0	0
Bribery	0	0	0	0
Counterfeiting/Forgery	0	0	0	0
Vandalism	36	4	0	0
Drug/Narcotics	24	23	20	2
Drug Equipment	7	7	2	0
Embezzlement	0	0	0	0
Extortion/Blackmail	0	0	0	0
Fraud	6	2	1	0
Gambling	0	0	0	0
Kidnapping	0	0	0	0
Pornography	0	0	0	0
Prostitution	0	0	0	0
Forcible Sodomy	0	0	0	0
Sexual Assault w/Object	0	0	0	0
Forcible Fondling	1	1	1	0
Incest	0	0	0	0
Statutory Rape	1	0	0	0
Stolen Property	0	0	0	0
Weapon Law Violation	2	1	1	0
Total Group "A"	204	62	43	7

Total Offenses - 5 year trend



Total Arrests - 5 year trend



	Arrests	
Group "B" Arrests	Adult	Juvenile
Bad Checks	0	0
Curfew/Vagrancy	0	0
Disorderly Conduct	0	0
DUI	15	0
Drunkenness	0	0
Family Offense-nonviolent	0	0
Liquor Law Violation	7	5
Peeping Tom	0	0
Runaways	0	6
Trespass	0	0
All Other Offenses	19	0
Total Group "B"	41	11

Agency 2012 Crime Report

Boundary County Total

Population: 10,877 County: Boundary

Offense Overview	
 Offense total 	337
% change from 2011	13.1
# of cleared offenses	161
Percent cleared	47.8
• Group "A" Crime Rate	
per 100,000 population	3098.3

 Summary based reporting crime rate per 100,000 population is calculated for other state crime comparisons only. 1397.4


Arrest Overview

 Arrest total 	287
% change from 2011	-16.1
Adult arrest total	232
 Juvenile arrest total 	55

Arrest Rate per 100,000 population 2638.6

	Offe	nses		ests
Group "A" Offenses	# Reported	# Cleared	Adult	Juvenile
Murder	0	0	0	0
Negligent Manslaughter	0	0	0	0
Forcible Rape	0	0	0	0
Robbery	0	0	0	0
Aggravated Assault	10	9	6	0
Burglary	77	6	3	5
Larceny	57	19	15	5
Motor Vehicle Theft	8	1	0	0
Arson	0	0	0	0
Simple Assault	29	22	16	5
Intimidation	5	1	3	0
Bribery	0	0	0	0
Counterfeiting/Forgery	0	0	0	0
Vandalism	46	5	1	0
Drug/Narcotics	58	57	55	13
Drug Equipment	34	34	10	1
Embezzlement	1	1	1	0
Extortion/Blackmail	0	0	0	0
Fraud	6	2	1	0
Gambling	0	0	0	0
Kidnapping	0	0	0	0
Pornography	0	0	0	0
Prostitution	0	0	0	0
Forcible Sodomy	0	0	0	0
Sexual Assault w/Object	0	0	0	0
Forcible Fondling	1	1	1	0
Incest	0	0	0	0
Statutory Rape	2	1	1	0
Stolen Property	0	0	0	0
Weapon Law Violation	3	2	2	0
Total Group "A"	337	161	115	29

Total Offenses - 5 year trend



Total Arrests - 5 year trend 2008 2009 391 2009 378 2010 339 2011 342 2012 287

	Arrests	
Group "B" Arrests	Adult	Juvenile
Bad Checks	0	0
Curfew/Vagrancy	0	1
Disorderly Conduct	2	0
DUI	41	0
Drunkenness	0	0
Family Offense-nonviolent	1	0
Liquor Law Violation	12	12
Peeping Tom	0	0
Runaways	0	6
Trespass	1	0
All Other Offenses	60	7
Total Group "B"	117	26

Agency/County Information

page 125