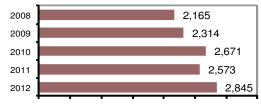
	D				lation:	47,223
Caldwell Polic	e Depa	artment		Cou	unty:	Canyon
			Offe	nses	Arre	ests
		Group "A" Offenses	# Reported	# Cleared	Adult	Juvenile
		Murder	1	1	2	0
Offense Overview		Negligent Manslaughter	0	0	0	0
 Offense total 	3,312	Forcible Rape	8	6	2	0
 % change from 2011 	-4.4	Robbery	7	3	4	1
 # of cleared offenses 	1,775	Aggravated Assault	106	85	52	8
 Percent cleared 	53.6	Burglary	219	29	30	10
		Larceny	841	252	172	88
 Group "A" Crime Rate 		Motor Vehicle Theft	47	6	4	1
per 100,000 population	7013.5	Arson	9	2	0	5
		Simple Assault	385	320	187	42
 Summary based reporting 	ıg	Intimidation	10	4	0	0
crime rate per 100,000		Bribery	0	0	0	0
population is calculated		Counterfeiting/Forgery	31	10	1	0
for other state crime		Vandalism	518	78	23	23
comparisons only.	2621.6	Drug/Narcotics	388	371	321	87
		Drug Equipment	454	442	150	18
		Embezzlement	0	0	0	0
		Extortion/Blackmail	0	0	0	0
Arrest Overview		Fraud	108	16	4	0
 Arrest total 	2,845	Gambling	0	0	0	0
 % change from 2011 	10.6	Kidnapping	5	3	0	0
 Adult arrest total 	2,305	Pornography	2	1	0	0
 Juvenile arrest total 	540	Prostitution	7	7	5	0
		Forcible Sodomy	0	0	0	0
 Arrest Rate per 		Sexual Assault w/Object	3	3	1	0
100,000 population	6024.6	Forcible Fondling	23	20	5	1
		Incest	0	0	0	0
		Statutory Rape	1	0	0	0
		Stolen Property	21	5	1	0
		Weapon Law Violation	118	111	74	28
		Total Group "A"	3,312	1,775	1,038	312

Total Offenses - 5 year trend



Total Arrests - 5 year trend



Agency/County Information

	Arrests			
Group "B" Arrests	Adult	Juvenile		
Bad Checks	1	0		
Curfew/Vagrancy	0	18		
Disorderly Conduct	230	30		
DUI	232	1		
Drunkenness	152	38		
Family Offense-nonviolent	85	1		
Liquor Law Violation	0	0		
Peeping Tom	0	0		
Runaways	0	39		
Trespass	9	2		
All Other Offenses	558	99		
Total Group "B"	1,267	228		


2012 Crime In Idaho

Nampa Police Department

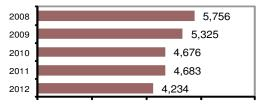
Population: 83,316 County: Canyon

A A					
		Offe	nses	Arre	ests
	Group "A" Offenses	# Reported	# Cleared	Adult	Juvenile
	Murder	2	1	1	0
Offense Overview	Negligent Manslaughter	1	0	0	0
Offense total 5,124	Forcible Rape	45	18	3	0
• % change from 2011 -6.4	Robbery	20	4	3	2
• # of cleared offenses 2,065	Aggravated Assault	143	98	54	11
 Percent cleared 40.3 	Burglary	471	66	70	30
	Larceny	1,602	436	314	200
 Group "A" Crime Rate 	Motor Vehicle Theft	78	9	1	3
per 100,000 population 6150.1	Arson	20	10	2	19
	Simple Assault	871	611	280	115
 Summary based reporting 	Intimidation	12	6	1	0
crime rate per 100,000	Bribery	0	0	0	0
population is calculated	Counterfeiting/Forgery	32	5	7	0
for other state crime	Vandalism	640	99	41	35
comparisons only. 2857.8	Drug/Narcotics	324	283	213	76
	Drug Equipment	293	274	94	28
	Embezzlement	5	0	0	0
	Extortion/Blackmail	0	0	0	0
Arrest Overview	Fraud	301	19	6	2
Arrest total 4,234	Gambling	0	0	0	0
• % change from 2011 -9.6	Kidnapping	14	8	1	0
Adult arrest total 3,227	Pornography	11	1	1	0
 Juvenile arrest total 1,007 	Prostitution	1	0	0	0
	Forcible Sodomy	3	1	0	0
 Arrest Rate per 	Sexual Assault w/Object	0	0	0	0
100,000 population 5081.9	Forcible Fondling	136	55	15	2
	Incest	0	0	0	0
	Statutory Rape	7	2	0	0
	Stolen Property	22	6	2	0
	Weapon Law Violation	70	53	25	22
	Total Group "A"	5,124	2,065	1,134	545

Total Offenses - 5 year trend



Total Arrests - 5 year trend



Agency/County Information

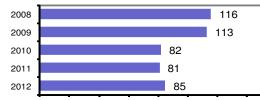
	Arrests		
Group "B" Arrests	Adult	Juvenile	
Bad Checks	3	0	
Curfew/Vagrancy	0	45	
Disorderly Conduct	159	31	
DUI	542	6	
Drunkenness	24	0	
Family Offense-nonviolent	109	0	
Liquor Law Violation	116	40	
Peeping Tom	0	0	
Runaways	0	202	
Trespass	23	10	
All Other Offenses	1,117	128	
Total Group "B"	2,093	462	

Parma Police Department

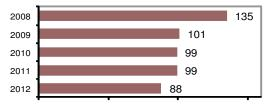
2,026 Population: County: Canyon

I di illu I once	Depui					
				nses	Arre	ests
		Group "A" Offenses	# Reported	# Cleared	Adult	Juvenile
		Murder	0	0	0	0
Offense Overview		Negligent Manslaughter	0	0	0	0
 Offense total 	85	Forcible Rape	0	0	0	0
 % change from 2011 	4.9	Robbery	0	0	0	0
 # of cleared offenses 	47	Aggravated Assault	3	3	4	0
 Percent cleared 	55.3	Burglary	8	4	4	1
		Larceny	22	2	2	0
 Group "A" Crime Rate 		Motor Vehicle Theft	6	0	0	0
per 100,000 population	4195.5	Arson	0	0	0	0
		Simple Assault	17	17	12	6
 Summary based reportir 	ng	Intimidation	0	0	0	0
crime rate per 100,000	0	Bribery	0	0	0	0
population is calculated		Counterfeiting/Forgery	0	0	0	0
for other state crime		Vandalism	7	2	1	1
comparisons only.	1925.0	Drug/Narcotics	7	7	6	1
, ,		Drug Equipment	10	9	4	2
		Embezzlement	0	0	0	0
		Extortion/Blackmail	0	0	0	0
Arrest Overview		Fraud	4	2	2	0
 Arrest total 	88	Gambling	0	0	0	0
 % change from 2011 	-11.1	Kidnapping	0	0	0	0
 Adult arrest total 	71	Pornography	0	0	0	0
 Juvenile arrest total 	17	Prostitution	0	0	0	0
		Forcible Sodomy	0	0	0	0
 Arrest Rate per 		Sexual Assault w/Object	0	0	0	0
100,000 population	4343.5	Forcible Fondling	0	0	0	0
		Incest	0	0	0	0
		Statutory Rape	0	0	0	0
		Stolen Property	0	0	0	0
		Weapon Law Violation	1	1	0	Ő
		Total Group "A"	85	47	35	11

Total Offenses - 5 year trend



Total Arrests - 5 year trend

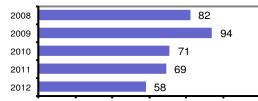


Agency/County Information

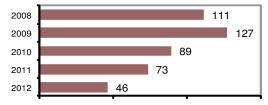
	Arrests		
Group "B" Arrests	Adult	Juvenile	
Bad Checks	1	0	
Curfew/Vagrancy	0	0	
Disorderly Conduct	8	2	
DUI	11	0	
Drunkenness	1	0	
Family Offense-nonviolent	9	0	
Liquor Law Violation	6	3	
Peeping Tom	0	0	
Runaways	0	1	
Trespass	0	0	
All Other Offenses	0	0	
Total Group "B"	36	6	

				Popul	ation:	1,568
Wilder Police	Depa	rtment		Col	inty:	Canyon
			Offe	nses	Arre	ests
		Group "A" Offenses	# Reported	# Cleared	Adult	Juvenile
		Murder	0	0	0	0
Offense Overview		Negligent Manslaughter	0	0	0	0
 Offense total 	58	Forcible Rape	1	1	0	0
 % change from 2011 	-15.9	Robbery	1	0	0	0
 # of cleared offenses 	31	Aggravated Assault	2	2	2	0
 Percent cleared 	53.4	Burglary	5	0	0	0
		Larceny	7	1	1	2
 Group "A" Crime Rate 		Motor Vehicle Theft	2	1	0	0
per 100,000 population	3699.0	Arson	0	0	0	0
		Simple Assault	9	8	5	0
 Summary based reportir 	ıg	Intimidation	0	0	0	0
crime rate per 100,000		Bribery	0	0	0	0
population is calculated		Counterfeiting/Forgery	0	0	0	0
for other state crime		Vandalism	3	0	0	0
comparisons only.	1148.0	Drug/Narcotics	9	7	7	0
		Drug Equipment	11	8	2	0
		Embezzlement	0	0	0	0
		Extortion/Blackmail	0	0	0	0
Arrest Overview		Fraud	2	1	0	0
 Arrest total 	46	Gambling	0	0	0	0
 % change from 2011 	-37.0	Kidnapping	0	0	0	0
 Adult arrest total 	40	Pornography	0	0	0	0
 Juvenile arrest total 	6	Prostitution	0	0	0	0
		Forcible Sodomy	0	0	0	0
 Arrest Rate per 		Sexual Assault w/Object	1	1	1	0
100,000 population	2933.7	Forcible Fondling	2	0	0	0
		Incest	0	0	0	0
		Statutory Rape	0	0	0	0
		Stolen Property	1	0	0	0
		Weapon Law Violation	2	1	0	1
		Total Group "A"	58	31	18	3

Total Offenses - 5 year trend



Total Arrests - 5 year trend



Agency/County Information

	Arrests		
Group "B" Arrests	Adult	Juvenile	
Bad Checks	0	0	
Curfew/Vagrancy	0	0	
Disorderly Conduct	1	0	
DUI	11	0	
Drunkenness	1	1	
Family Offense-nonviolent	3	0	
Liquor Law Violation	0	0	
Peeping Tom	0	0	
Runaways	0	0	
Trespass	0	0	
All Other Offenses	6	2	
Total Group "B"	22	3	

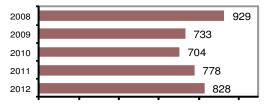
2012 Crime In Idaho

~ ~		1.00		Popu	lation:	58,860
Canyon Coun	ty Sher	iff		Coι	unty:	Canyon
			Offe	nses	Arre	ests
	Group "A" Offenses # Reported # Cleared		Adult	Juvenile		
		Murder	1	1	3	0
Offense Overview		Negligent Manslaughter	0	0	0	0
 Offense total 	1,507	Forcible Rape	14	7	1	0
 % change from 2011 	-5.6	Robbery	5	3	5	0
 # of cleared offenses 	648	Aggravated Assault	72	60	32	
 Percent cleared 	43.0	Burglary	249	38	25	7
		Larceny	311	60	31	10
 Group "A" Crime Rate 		Motor Vehicle Theft	42	6	3	1
per 100,000 population	2560.3	Arson	5	2	0	2
		Simple Assault	211	151	75	20
 Summary based reporting 	ıg	Intimidation	13	7	3	1
crime rate per 100,000		Bribery	0	0	0	0
population is calculated		Counterfeiting/Forgery	10	6	5	0
for other state crime		Vandalism	176	48	18	
comparisons only.	1187.6	Drug/Narcotics	111	106	86	
		Drug Equipment	100	96	26	6
		Embezzlement	2	1	0	0
		Extortion/Blackmail	1	1	0	0
Arrest Overview		Fraud	100	12	2	0
 Arrest total 	828	Gambling	0	0	0	0
 % change from 2011 	6.4	Kidnapping	11	6	0	0
 Adult arrest total 	681	Pornography	4	1	0	0
 Juvenile arrest total 	147	Prostitution	0	0	0	0
		Forcible Sodomy	0	0	0	0
 Arrest Rate per 		Sexual Assault w/Object	12	8	2	0
100,000 population	1406.7	Forcible Fondling	40	15	8	3
		Incest	0	0	0	0
		Statutory Rape	2	0	0	0
		Stolen Property	5	3	0	4
		Weapon Law Violation	10	10	7	1
		Total Group "A"	1,507	648	332	78

Total Offenses - 5 year trend



Total Arrests - 5 year trend




Agency/County Information

	Arrests		
Group "B" Arrests	Adult	Juvenile	
Bad Checks	2	0	
Curfew/Vagrancy	0	3	
Disorderly Conduct	18	3	
DUI	140	3	
Drunkenness	10	16	
Family Offense-nonviolent	41	0	
Liquor Law Violation	0	0	
Peeping Tom	0	0	
Runaways	0	28	
Trespass	10	0	
All Other Offenses	128	16	
Total Group "B"	349	69	

a a				Popu	ation:	192,993
Canyon Coun	ty Tota	d		Coι	inty:	Canyon
			Offe	nses	Arre	ests
		Group "A" Offenses	# Reported	# Cleared	Adult	Juvenile
		Murder	4	3	6	0
Offense Overview		Negligent Manslaughter	1	0	0	0
 Offense total 	10,086	Forcible Rape	68	32	6	0
 % change from 2011 	-5.6	Robbery	33	10	12	3
 # of cleared offenses 	4,566	Aggravated Assault	326	248	144	25
 Percent cleared 	45.3	Burglary	952	137	129	48
		Larceny	2,783	751	520	300
 Group "A" Crime Rate 		Motor Vehicle Theft	175	22	8	5
per 100,000 population	5226.1	Arson	34	14	2	26
		Simple Assault	1,493	1,107	559	183
 Summary based reportir 	ig	Intimidation	35	17	4	1
crime rate per 100,000		Bribery	0	0	0	0
population is calculated		Counterfeiting/Forgery	73	21	13	0
for other state crime		Vandalism	1,344	227	83	63
comparisons only.	2266.9	Drug/Narcotics	839	774	633	177
		Drug Equipment	868	829	276	54
		Embezzlement	7	1	0	0
		Extortion/Blackmail	1	1	0	0
Arrest Overview		Fraud	515	50	14	2
 Arrest total 	8,041	Gambling	0	0	0	0
 % change from 2011 	-2.0	Kidnapping	30	17	1	0
 Adult arrest total 	6,324	Pornography	17	3	1	0
 Juvenile arrest total 	1,717	Prostitution	8	7	5	0
		Forcible Sodomy	3	1	0	0
 Arrest Rate per 		Sexual Assault w/Object	16	12	4	0
100,000 population	4166.5	Forcible Fondling	201	90	28	6
		Incest	0	0	0	0
		Statutory Rape	10	2	0	0
		Stolen Property	49	14	3	4
		Weapon Law Violation	201	176	106	52
		Total Group "A"	10,086	4,566	2,557	949

Total Offenses - 5 year trend



Total Arrests - 5 year trend



Agency/County Information

	Arrests			
Group "B" Arrests	Adult	Juvenile		
Bad Checks	7	0		
Curfew/Vagrancy	0	66		
Disorderly Conduct	416	66		
DUI	936	10		
Drunkenness	188	55		
Family Offense-nonviolent	247	1		
Liquor Law Violation	122	43		
Peeping Tom	0	0		
Runaways	0	270		
Trespass	42	12		
All Other Offenses	1,809	245		
Total Group "B"	3,767	768		