Agency 2012 Crime Report

Soda Springs Police Department

Population:
County: C

3,029 Caribou

Offense Overview

 Offense total 	90
% change from 2011	-8.2
# of cleared offenses	68
 Percent cleared 	75.6

- Group "A" Crime Rate per 100,000 population 2971.3
- Summary based reporting crime rate per 100,000 population is calculated for other state crime comparisons only.

Arrest Overview

 Arrest total 	131
% change from 2011	-7.7
 Adult arrest total 	124
 Juvenile arrest total 	7


Arrest Rate per 100,000 population 4324.9

	Offenses		Arre	ests
Group "A" Offenses	# Reported	# Cleared	Adult	Juvenile
Murder	0	0	0	0
Negligent Manslaughter	0	0	0	0
Forcible Rape	0	0	0	0
Robbery	0	0	0	0
Aggravated Assault	11	10	5	1
Burglary	1	0	1	0
Larceny	10	4	4	1
Motor Vehicle Theft	0	0	0	0
Arson	0	0	0	0
Simple Assault	14	13	10	0
Intimidation	2	2	2	0
Bribery	0	0	0	0
Counterfeiting/Forgery	0	0	0	0
Vandalism	9	2	2	0
Drug/Narcotics	24	21	26	0
Drug Equipment	15	12	1	0
Embezzlement	0	0	0	0
Extortion/Blackmail	0	0	0	0
Fraud	0	0	0	0
Gambling	0	0	0	0
Kidnapping	0	0	0	0
Pornography	0	0	0	0
Prostitution	0	0	0	0
Forcible Sodomy	0	0	0	0
Sexual Assault w/Object	0	0	0	0
Forcible Fondling	0	0	0	0
Incest	0	0	0	0
Statutory Rape	0	0	0	0
Stolen Property	0	0	0	0
Weapon Law Violation	4	4	4	0
Total Group "A"	90	68	55	2

Total Offenses - 5 year trend



Total Arrests - 5 year trend



	Arrests	
Group "B" Arrests	Adult	Juvenile
Bad Checks	0	0
Curfew/Vagrancy	0	0
Disorderly Conduct	5	1
DUI	34	0
Drunkenness	0	0
Family Offense-nonviolent	2	0
Liquor Law Violation	9	0
Peeping Tom	0	0
Runaways	0	2
Trespass	1	0
All Other Offenses	18	2
Total Group "B"	69	5

Agency/County Information

page 134

Agency 2012 Crime Report

Caribou County Sheriff

Population: 3,867 County: Caribou

Offense Overview	
 Offense total 	73
% change from 2011	30.4
# of cleared offenses	40
 Percent cleared 	54.8

- Group "A" Crime Rate per 100,000 population 1887.8
- Summary based reporting crime rate per 100,000 population is calculated for other state crime comparisons only.

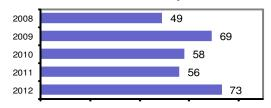
Arrest Overview

 Arrest total 	115
% change from 2011	7.5
 Adult arrest total 	104
 Juvenile arrest total 	11

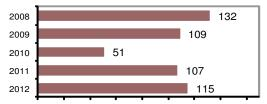
Arrest Rate per 100,000 population 2973.9

	Offenses			ests
Group "A" Offenses	# Reported	# Cleared	Adult	Juvenile
Murder	0	0	0	0
Negligent Manslaughter	0	0	0	0
Forcible Rape	1	0	0	0
Robbery	0	0	0	0
Aggravated Assault	1	1	1	0
Burglary	9	1	0	1
Larceny	13	4	1	1
Motor Vehicle Theft	1	0	0	0
Arson	0	0	0	0
Simple Assault	8	7	5	0
Intimidation	0	0	0	0
Bribery	0	0	0	0
Counterfeiting/Forgery	0	0	0	0
Vandalism	16	4	3	0
Drug/Narcotics	13	12	14	1
Drug Equipment	10	10	2	0
Embezzlement	0	0	0	0
Extortion/Blackmail	0	0	0	0
Fraud	0	0	0	0
Gambling	0	0	0	0
Kidnapping	0	0	0	0
Pornography	0	0	0	0
Prostitution	0	0	0	0
Forcible Sodomy	0	0	0	0
Sexual Assault w/Object	0	0	0	0
Forcible Fondling	0	0	0	0
Incest	0	0	0	0
Statutory Rape	0	0	0	0
Stolen Property	0	0	0	2
Weapon Law Violation	1	1	1	0
Total Group "A"	73	40	27	5

Total Offenses - 5 year trend



Total Arrests - 5 year trend



	Arrests	
Group "B" Arrests	Adult	Juvenile
Bad Checks	0	0
Curfew/Vagrancy	0	0
Disorderly Conduct	2	0
DUI	16	0
Drunkenness	0	0
Family Offense-nonviolent	0	0
Liquor Law Violation	4	2
Peeping Tom	0	0
Runaways	0	0
Trespass	2	0
All Other Offenses	53	4
Total Group "B"	77	6

Agency/County Information

page 135

Agency 2012 Crime Report

Caribou County Total

Population: 6,896 County: Caribou

Offense Overview	
 Offense total 	163
% change from 2011	5.8
# of cleared offenses	108
 Percent cleared 	66.3
Group "A" Crime Rate	

per 100,000 population	2363.7
• Summary based reportin	a

 Summary based reporting crime rate per 100,000 population is calculated for other state crime comparisons only.
 681.6


Arrest Overview

246
-1.2
228
18

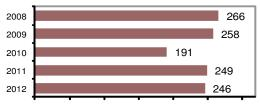
Arrest Rate per 100,000 population 3567.3

	Offenses		Arre	ests
Group "A" Offenses	# Reported	# Cleared	Adult	Juvenile
Murder	0	0	0	0
Negligent Manslaughter	0	0	0	0
Forcible Rape	1	0	0	0
Robbery	0	0	0	0
Aggravated Assault	12	11	6	1
Burglary	10	1	1	1
Larceny	23	8	5	2
Motor Vehicle Theft	1	0	0	0
Arson	0	0	0	0
Simple Assault	22	20	15	0
Intimidation	2	2	2	0
Bribery	0	0	0	0
Counterfeiting/Forgery	0	0	0	0
Vandalism	25	6	5	0
Drug/Narcotics	37	33	40	1
Drug Equipment	25	22	3	0
Embezzlement	0	0	0	0
Extortion/Blackmail	0	0	0	0
Fraud	0	0	0	0
Gambling	0	0	0	0
Kidnapping	0	0	0	0
Pornography	0	0	0	0
Prostitution	0	0	0	0
Forcible Sodomy	0	0	0	0
Sexual Assault w/Object	0	0	0	0
Forcible Fondling	0	0	0	0
Incest	0	0	0	0
Statutory Rape	0	0	0	0
Stolen Property	0	0	0	2
Weapon Law Violation	5	5	5	0
Total Group "A"	163	108	82	7

Total Offenses - 5 year trend



Total Arrests - 5 year trend



	Arrests	
Group "B" Arrests	Adult	Juvenile
Bad Checks	0	0
Curfew/Vagrancy	0	0
Disorderly Conduct	7	1
DUI	50	0
Drunkenness	0	0
Family Offense-nonviolent	2	0
Liquor Law Violation	13	2
Peeping Tom	0	0
Runaways	0	2
Trespass	3	0
All Other Offenses	71	6
Total Group "B"	146	11

Agency/County Information

page 136