Crimes Against Persons

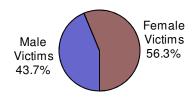


Statewide Profile

Data counts represent the number of victims within a reported incident.

Crimes Against Pe	ersons
Offenses Reported	17,523
Change from 2011	-1.3%
Rate per 100,000*	1098.5
Total Arrests	7,224

Crimes Against Persons in 2012 Gender Comparison

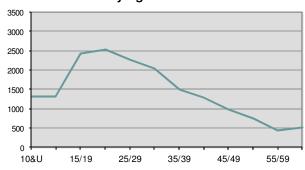


23.6% of victims of crimes against persons were under 18 years of age.

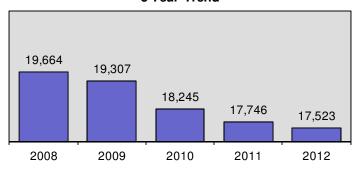
Most frequent month of crime occurrence was August; least frequent was November.



Victims of Crimes Against Persons by Age in 2012



Total Crimes Against Persons 5 Year Trend



Victims by Age and Gender

_		Neg. Man-	Forc.	Forcible	Sex. Asslt.	Forc.		Agg.	Simple	Intimi-		Stat.	
Age	Murder	Slaughter	Rape	Sodomy	w/Object	Fondle	Kidnap	Assault	Assault	dation	Incest	Rape	Total
10 & Under													
Male	1	0	0	16	4	140	20	68	409	9			669
Female	0	0	12	10	10	266	18	33	278	15	3	1	646
11/12													
Male	0	0	0	2	0	28	2	35	204	15	1	1	286
Female	0	0	10	2	1	63	3	8	118	6	2	1	214
13/14													
Male	0	0	1	5	0	23	1	40	265	15	0	1	351
Female	0	0	48	3	7	147	2	19	197	15	1	35	474
15													
Male	0	0	1	3	0	11	2	20	145	15	0	7	204
Female	0	0	27	3	4	88	5	14	116	13	1	28	299
16													
Male	0	0	1	1	0	5	0	38	147	8	1	1	202
Female	0	0	43	2	6	56	3	14	124	24	1		302
17				_		30		- 1	,,				
Male	0	0	0	2	1	9	1	27	136	7	1	2	186
Female	ő	0	37	0	2	40	2	26	148	22	1	1	298
18/19			0,			10	_		1.0				
Male	2	1	0	2	0	6	2	90	247	23	0	0	373
Female	0	Ö	51	2	6	11	12	83	357	35	1	1	561
20/24	-	- 0	- 31		0	11	12	00	337	33	4	0	301
Male	2	1	0	3	1	3	8	232	750	33	0	0	1,033
	2 0	0	81	4	12	3 18					0	1	
Female 25/29	U	U	01	4	12	10	27	223	1,019	117	U	U	1,501
				_			_	000	044			_	005
Male	2	1	1	0	0	1	5	209	644	62	0	1	925
Female	3	0	48	1	6	8	21	191	922	137	0	0	1,337
30/34			_	_			10	107	054				000
Male	1	0	0	1	0	3	10	167	651	53	0		886
Female	0	0	38	3	2	15	15	155	833	98	0	0	1,159
35/39													
Male .	0	0	1	1	0	2	6	120	458	34	0	1	622
Female	2	0	24	3	5	4	4	99	641	101	0	0	883
40/44													
Male	1	0	0	0	0	0	3	95	435	48	0		582
Female	1	0	14	0	0	2	8	90	517	84	0	0	716
45/49													
Male	1	0	0	0	0	0	1	82	336	29	0	1	449
Female	1	0	8	1	1	1	5	64	389	61	0	0	531
50/54													
Male	4	0	0	0	0	0	1	69	256	34	1		364
Female	0	0	8	2	2	4	5	50	271	46	0	0	388
55/59													
Male	0	0	0	0	0	1	1	33	157	18	0	0	210
Female	2	0	7	1	0	3	1	24				0	
60/Over													
Male	1	0	1	0	0	0	2	37	190	23	0	0	254
Female	2	0	3	0	1	3		25	194		1	0	263
Unk Age													
Male	0	0	0	0	0	2	1	8	17	0	0	0	28
Female	o o	o	1	0	0	4		8	14		1	1	27
Total	3				Ů								
Male	15	3	6	36	6	234	66	1,370	5,447	426	4	11	7,624
Female	11	0	460	37	65	733					1		9,819
i dinaid	11	U	+00	3/	บอ	133	133	1,120	0,233	032	13	114	9,019

Note: chart does not reflect 80 victim counts due to "gender unknown".

Victim Injury by Type

Up to five different types of injuries can be entered for each victim.

			Severe	Other			
Offense	Broken Bones	Internal	Lacerations	Major	Loss of Teeth	Unconscious	Minor
Forcible Rape	0	23	1	5	1	4	100
Forcible Sodomy	1	4	0	1	0	1	7
Sexual Assault w/Object	1	3	0	1	0	1	10
Forcible Fondling	0	6	0	0	0	0	50
Aggravated Assault	167	215	254	254	34	116	615
Kidnapping/Abduction	4	6	1	8	1	6	50
Total	173	257	256	269	36	128	832

Type of Weapon Used in Commission of Crime

Up to three different types of injuries can be entered for each offense.

	Hand	Rifle/	Other	Firearm		Blunt			Fire/			
Offense	Gun	Shotgun	Firearm	(unk type)	Knife	Object	Vehicle	Personal	Explosive	Drug	Asphyx.	Other
Murder	11	4	0	2	3	2	1	2	0	0	0	2
Neg. Manslaughter	1	0	0	0	1	0	0	1	0	0	0	0
Forcible Rape	2	0	0	0	3	1	1	425	0	3	2	27
Forcible Sodomy	0	0	0	0	1	0	0	65	0	0	0	3
Sexual Assault w/Obj	0	0	0	0	0	1	0	54	0	0	0	16
Forcible Fondling	0	0	0	0	1	0	0	669	0	1	0	35
Aggravated Assault	175	45	18	52	377	251	110	776	5	4	165	260
Kidnapping/Abduction	15	1	0	5	8	4	1	96	0	0	1	12
Total	204	50	18	59	394	259	113	2,088	5	8	168	355

Idaho Victims by Race/Ethnicity

			American					
			Indian/				Non	
Offense	White	Black	Alaskan Native	Asian	Unk	Hispanic	Hispanic	Unk
Murder	25	0	0	0	2	4	20	3
Negligent Manslaughter	2	0	0	1	0	2	1	0
Forcible Rape	429	5	3	0	29	48	384	34
Forcible Sodomy	58	5	1	0	9	5	61	7
Sexual Assault w/Object	60	2	1	0	8	5	56	10
Forcible Fondling	833	8	5	5	124	128	706	141
Aggravated Assault	2,246	52	34	11	159	273	2,035	194
Simple Assault	10,476	211	202	55	819	1,145	9,656	962
Intimidation	1,117	21	10	7	117	83	1,057	132
Kidnapping/Abduction	197	1	1	1	12	27	163	22
Incest	15	0	0	0	2	1	14	2
Statutory Rape	112	0	1	3	10	12	101	13
Total	15,570	305	258	83	1,291	1,733	14,254	1,520

Relationship of Victim to Offender (s) by Offense

Count represents the victim's relationship to single or multiple offenders within each incident.

Relationship	Murder	Neg. Man- Slaughter	Forc. Rape	Forcible Sodomy	Sex. Asslt. w/Object	Forc. Fondle	Kidnap	Agg. Asslt.	Simple Asslt.	Intimi- dation	Incest	Stat. Rape
Spouse	6	0	21	1	2	2	18	254	1,636	84	0	0
Common-law Spouse	0	0	0	0	0	1	2	43	230	9	0	0
Parent	3	0	0	0	0	0	3	74	573	31	0	0
Sibling	1	1	6	6	3	69	0	74	398	24	6	0
Child	2	0	9	3	6	113	36	109	800	42	3	0
Grandparent	1	0	0	0	0	0	0	4	49	1	0	0
Grandchild	0	0	1	0	0	30	12	0	34	5	2	0
In-Law	0	0	2	0	0	6	2	16	80	13	0	0
Stepparent	0	0	1	0	0	3	1	5	75	3	0	0
Stepchild	0	0	7	2	2	55	4	11	126	4	0	0
Stepsibling	0	0	0	4	0	23	0	3	10	1	0	0
Other Family	1	0	11	8	3	101	2	33	259	25	9	1
Acquaintance	9	0	180	19	32	214	45	679	2,727	335	0	35
Friend	1	0	62	17	7	102	6	100	392	63	0	18
Neighbor	0	0	4	4	0	25	4	76	207	93	0	0
Babysittee	0	0	1	0	1	18	1	3	10	0	0	0
Boy/Girlfriend	0	0	49	2	7	75	49	416	2,053	159	0	60
Child of Boy/Girlfriend	0	0	1	1	0	31	0	10	60	6	0	1
Homosexual Relation	0	0	0	0	1	2	0	9	43	2	0	0
Ex-Spouse	1	0	2	0	0	0	20	40	245	104	0	0
Employee	0	0	0	0	0	1	1	1	33	4	0	0
Employer	0	0	0	0	0	0	0	0	10	4	0	0
Otherw ise Know n	0	1	35	6	5	74	19	260	1,091	160	0	9
Unknow n	6	3	74	4	2	81	22	422	943	146	0	5
Stranger	2	0	33	0	3	22	24	529	1,138	168	0	0
Victim is Offender	0	0	2	2	0	20	2	127	1,647	34	2	0

Relational Category

Intimate Partner Violence

<u>2011</u> <u>2012</u> 5,715 5,648

down 1.2%

Data counts indicate those relationships in which two individuals now have or have had an intimate relationship with one another.

Intimate Part	ner Violence	
Victim Type	Reported	<u>Distribution</u>
Spouse	2,024	35.8
Boy/Girlfriend	2,870	50.8
Common-law Spouse	285	5.0
Ex-Spouse	412	7.3
Homosexual Relation	57	1.0)

Violence Against Children

<u>2011</u> <u>2012</u> 1,562

up 8.9%

Data counts indicate those relationships in which the offender is identified as having a parental, guardian, or caretaker role with the victim.

Violence Against Children							
Victim Type	Reported	Distribution					
Child	1,123	73.3					
Stepchild	211	13.5					
Child of Boy/Girlfriend	110	7.0					
Grandchild	84	5.4					
Babysittee	34	2.2					

Family Violence

<u>2011</u> <u>2012</u> 2,029

down 5.1%

Data counts indicate those relationships in which the victim and the offender are related by blood or marriage. Excluded are those relationships listed in another category.

Family	Violence

Victim Type Parent Sibling Other Family In-Law Stepparent Stepsibling Grandparent	Reported 684 589 453 119 88 41 55	Distribution 33.7 29.0 22.3 5.9 4.3 2.0 2.7
Grandparent	55	2.7
•		/

Other Relational Violence

<u>2011</u> <u>2012</u> 5,866 5,509

down 6.1%

Data counts indicate those relationships that are not classified under the other categories listed above.

Other Relational Violence

Victim Type	Reported	Distribution
Acquaintance	4,274	77.6
Friend	768	13.9
Neighbor	413	7.5
Employee/Employer	54	1.0

Murder

Definition - The willful killing of one human being by another -

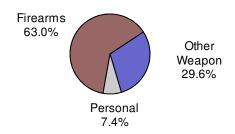
Murder	
Offenses Reported	27
Change from 2011	-12.9%
Rate per 100,000*	1.7
Total Arrests	20

The classification of this offense is based solely on police investigation as opposed to the determination of a court, medical examiner, coroner, jury, or other judicial body. Deaths caused by negligence, suicide, accident, or justifiable homicide are not included in the offense of murder. Attempts and assaults to murder are classified as aggravated assaults and not as murder.

Relationship of Victim to Off	ender(s)
Acquaintance	33.3%
Family Relationship	29.6%
(excluding relationships identified in another cate	egory)
Intimate Partner	25.9%
Stranger	7.4%
\	

66.7% of murder incidents occurred at a residence.

Murder Incidents by Type of Weapons Used in 2012



Arrestee Information				
	Adult		Juvenile	
Race	Male	Female	Male	Female
White	16	3	1	0
Black	0	0	0	0
Indian	0	0	0	0
Asian	0	0	0	0
Unknown	0	0	0	0
Ethnicity				
Non Hispanic	12	2	1	0
Hispanic	4	1	0	0
Unknown	0	0	0	0
		ı		' /

5 Year Trend 25 21 23 27 2008 2009 2010 2011 2012

Murder

Forcible Sex Offenses

Definition

Any sexual act directed against another person, forcible and/or against that person's will; or not forcible or against the person's will where the victim is incapable of giving consent -

Forcible Sex Offenses

Offenses Reported	1,585
Change from 2011	8.1%
Rate per 100,000*	99.4
Total Arrests	355

25.1% of forcible sex offense arrestees were juveniles.

Relationship of Victim to Offender(s)

Family Relationship (excluding relationships identified in another category)	29.9%
Acquaintance	28.1%
Otherwise Known	7.6%
Friend	11.9%
Intimate Partner	10.4%

Forcible Sex Offenses Category

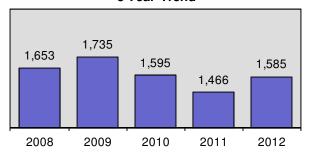
Offenses	<u>Distribution</u>
Forcible Rape	29.4
Forcible Sodomy	4.6
Sexual Assault w/Object	4.5
Forcible Fondling	61.5

27.6% of victims of forcible sex offenses were 10 years of age or younger.

Arrestee Information

<i>f</i>				\
	A	dult	Ju	venile (
Race	Male	Female	Male	Female
White	236	10	78	6
Black	4	0	0	0
Indian	1	0	0	0
Asian	3	0	0	0
Unknown	11	1	5	0
Ethnicity				
Non Hispanic	188	8	65	5
Hispanic	50	2	10	1
Unknown	17	1	8	0/
\				' /

Total Forcible Sex Offenses 5 Year Trend



Forcible Rape

Definition

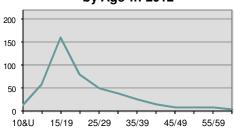
- The carnal knowledge of a person, forcible and/or against that person's will; or not forcible or against the person's will where the victim is incapable of giving consent -

<u> </u>	Forcible Rape	
Offenses	Reported	466
Change ¹	from 2011	7.4%
Rate per	from 2011 100,000*	29.2
Total Arr	ests	91,
_		

Attempts to rape are included in this category. Statutory rape (without force) is not included, having a classification of its own.

Arrestee Information				
	Α	dult	Ju	enile/
Race White Black Indian Asian Unknown	Male 79 2 0 0 2	Female 0 0 0 0 0 0 0	Male 8 0 0 0	Female 0 0 0 0 0 0 0
Ethnicity Non Hispanic Hispanic Unknown	67 13 3	0 0 0	4 4 0	0 0 0

Victims of Forcible Rape by Age in 2012

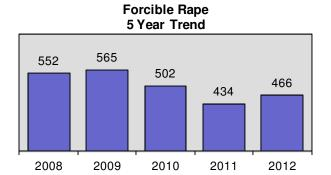


38.6% of rape victims were under 18 years of age.

Relationship	٥f	Victim	tο	Offender	e١
neialionsnip	ΟI	VICUITI	ιO	Onender (>)

Acquaintance Otherwise Known Intimate Partner Friend	38.6% 7.5% 15.5% 13.3%
Family Relationship	7.9%
(excluding relationships identified in another category))

8.8% of forcible 72.3% of rapes rape arrestees occurred at a were juveniles. residence.



^{*} Adjusted population base: 1,595,241.

Forcible Sodomy

Definition - The oral or anal sexual intercourse with another person, forcible and/or against that person's will; or not forcible or against the person's will where the victim is incapable of giving consent -

Forcible Sodomy

Offenses Reported	73
Change from 2011	-2.7%
Rate per 100,000*	4.6
Total Arrests	23
•	

56.5% of forcible sodomy offense arrestees were juveniles.

	$\overline{}$
Relationship of Victim t	o Offender(s) \
Family Relationship	31.5%
Acquaintance	26.0%
Intimate Partner	4.1%
Friend	23.3%
Stranger	5.5%,
`	,

Arrestee Information				
,	А	Adult		renile
Race White Black Indian Asian Unknown	Male 8 0 0 0	Female 1 0 0 0 0 0	Male 10 0 0 0 2	Female 1 0 0 0 0 0 0 0
Ethnicity Non Hispanic Hispanic Unknown	8 0 1	1 0 0	10 0 2	1 0 0

35.6% of forcible sodomy victims were under 10 years old.

Sexual Assault with an Object

Definition - To use an object or instrument (anything other than the offender's genitalia) to unlawfully penetrate the genital or anal opening of the body of another person, forcible and/or against that person's will; or not forcible or against the person's will where the victim is incapable of giving consent -

Sexual Assault w/Object

71
1.4%
4.5
15,

15.4% of sexual assault with an object arrestees were juveniles.

Relationship of	of Victim to	Offender(s)
Family Relations	ship	19.7% 45.1%
Acquaintance Intimate Partner	r	14.1%
Friend		9.9%

۱		Α	dult	Ju	enile/
	Race White	Male 12	Female 0	Male 2	Female 0
	Black	1	0	0	0
	Indian	0	0	0	0
ı	Asian	0	0	0	0
	Unknown	0	0	0	0
	Ethnicity Non Hispanic Hispanic Unknown	11 1 1	0 0 0	2 0 0	0 0 0

49.3% of sexual assault with an object victims were under 18 years old.

^{*} Adjusted population base: 1,595,241.

Forcible Fondling

Definition - The touching of the private body parts of another person for the purpose of sexual gratification, forcible and/or against that person's will; or not forcible or against the person's will where the victim is incapable of giving consent -

Forcible Fondling	`
Offenses Reported	975
Change from 2011 Rate per 100,000*	9.9%
Rate per 100,000*	61.1
Total Arrests	226

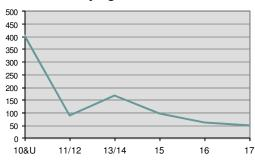
This offense is an element of forcible rape, forcible sodomy, and sexual assault with an object; therefore, only reported when it is the sole forcible sex offense committed against a victim.

Relationship of Victim to 0	Offender(s)
Family Relationship	41.0%
Acquaintance	21.9%
Otherwise Known	7.6%
Friend	10.5%
(Boy/girlfriend	7.7%

41.6% of forcible fondling victims were 10 years of age or younger.

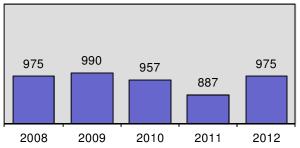
29.2% of forcible fondling arrestees were juveniles.

Juvenile Victims of Forcible Fondling by Age in 2012



Aı	rrestee I	nformatio	n	
	Α	dult	Ju	venile \
Race White Black Indian Asian Unknown	Male 137 1 1 3	Female 9 0 0 0 1	Male 58 0 0 0 3	Female 5 0 0 0 0 0
Ethnicity Non Hispanic Hispanic Unknown	102 36 12	7 2 1	49 6 6	4 1 0

Forcible Fondling 5 Year Trend



Aggravated Assault

Definition

- An unlawful attack by one person upon another wherein the offender uses a weapon or displays it in a threatening manner, or the victim suffers obvious severe or aggravated bodily injury involving apparent broken bones, loss of teeth, possible internal injury, severe laceration, or loss of consciousness -

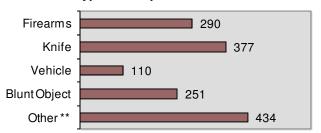
Aggravated Assault

Offenses Reported	2,510
Change from 2011	3.2%
Rate per 100,000*	157.3
Total Arrests	1,288
(1014171110010	.,

51.4% of aggravated assault incidents occurred at a residence.

Arrestee Information				
(Α	dult	Ju	venile
Race	Male	Female	Male	Female
White	936	125	116	15
Black	29	3	3	1
Indian	15	8	0	1
Asian	2	1	0	0
Unknown	26	2	4	1
Ethnicity				
Non Hispanic	813	115	96	14
Hispanic .	157	22	19	3
Unknown	38	2	8	l 1/

Aggravated Assault Incidents by Type of Weapons Used in 2012

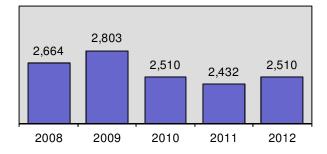


It is not necessary that a victim sustain an injury from an aggravated assault when the weapon used has the potential to cause serious personal injury. Attempted murders are included in this category.

Relationship of Victim to Offender(s)	
Acquaintance	27.1%
Intimate Partner	30.4%
Stranger	21.1%
Otherwise Known	10.4%
Family Relationship	13.1%
(excluding relationships identified in another category)	

10.9% of aggravated assault arrestees were juveniles.

Aggravated Assault 5 Year Trend



* Adjusted population base: 1,595,241. **Other excludes personal (hand, fist, feet, etc.) weapon.

Simple Assault

Definition

- An unlawful physical attack by one person upon another where neither the offender displays a weapon, nor the victim suffers obvious severe or aggravated bodily injury involving apparent broken bones, loss of teeth, possible internal injury, severe laceration, or loss of consciousness -

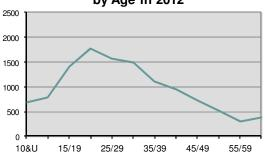
Simple Assault

11,771
-4.1%
737.9
5,198

54.3% of simple assaults occurred at a residence.

by Age in 2012

Simple Assault Victims



Relationship of Victim to Offender(s)

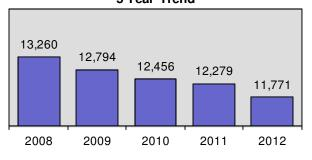
Intimate Partner	35.7%
Acquaintance	23.2%
Family Relationship	20.4%
(excluding relationships identified in another category)	
Otherwise Known	8.7%
Victim/Offender	14.0%
\	i -1 .U /0/

17.3% of simple assault arrestees were juveniles.

Arrestee Information

	Adult		Juvenile	
Race White	Male 2,794	Female 1,109	Male 536	Female 249
Black	87	20	36	/
Indian	80	31	14	9
Asian	18	9	1	3
Unknown	117	34	26	18
Ethnicity				
Non Hispanic	2,518	1,038	471	224
Hispanic	430	111	106	42
Unknown	148	54	36	20/

Simple Assault 5 Year Trend



Intimidation

Definition

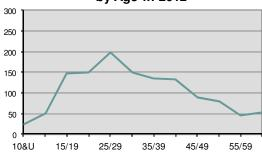
- To unlawfully place another person in reasonable fear of bodily harm through the use of threatening words and/or other conduct, but without displaying a weapon or subjecting the victim to actual physical attack -

(<u>Intimidation</u>	`
	Offenses Reported	1,272
	Change from 2011	4.0%
F	Change from 2011 Rate per 100,000*	79.7
(1	otal Arrests	290
Ι.	010.70010	

Intimidation can be made in person, by telephone, or in writing. Stalking incidents and bomb threats are included in this category.

Ar	restee I	nformatio	n	
(Α	dult	Ju	venile
Race	Male	Female	Male	Female
White	201	37	24	7
Black	8	2	1	0
Indian	1	2	0	0
Asian	0	1	0	0
Unknown	4	1	1	0
<u>Ethnicity</u>				
Non Hispanic	181	40	23	7
Hispanic	27	1	2	0
∖Unknown	6	2	1	0,
		ı		' /

Victims of Intimidation by Age in 2012



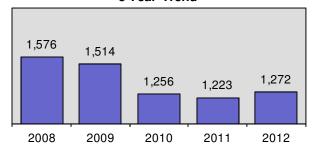
Relationship of Victim to Offender(s)

Acquaintance	26.3%
Otherwise Known	12.6%
Intimate Partner	28.1%
Family Relationship	11.7%
(excluding relationships identified in another category)	
Stranger	13.2%

11.4% of intimidation arrestees were juveniles.

56.1% of intimidation incidents occurred at a residence.

Intimidation 5 Year Trend



Kidnapping/Abduction

Definition

- The unlawful seizure, transportation, and/or detention of a person against his/her will, or a minor without the consent of his/her custodial parent(s) or legal guardian -

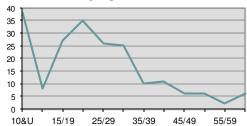
Kidnapping/Abduction

Reported Offenses	212
Change from 2011	16.5%
Rate per 100,000*	13.3
Total Arrests	31,

27.8% of kidnapping/ abduction victims were under 18 years old. money or property, kidnapping is a crime against persons. This offense includes not only kidnapping and abduction, but hostage taking as well. This category is intended to capture information on only the persons actually kidnapped or abducted, not those persons or organizations paying ransoms. Therefore, for each offense of kidnapping, the victims are only the persons taken or detained against their will.

Although the object of a kidnap may be to obtain

Kidnapping/Abduction Victims by Age in 2012

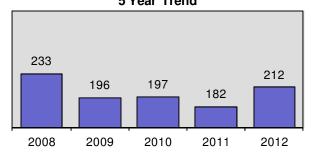


Relationship of Victim to Offer	nder(s)
Intimate Partner	42.0%
Acquaintance	21.2%
Child/Stepchild/Grandchild	24.5%
Otherwise Known	9.0%
Stranger	11.3%)
\	

Ar	restee Ir	nformation	า	
	Α	dult	Ju	venile
Race White	Male 24	Female	Male	Female
Black	2	0	0	0
Indian Asian	0	0	0	0
Unknown	0	0	0	0
Ethnicity				
Non Hispanic Hispanic	20 4	2 2	0 1	0
Unknown	2	0	0	0)

Kidnapping/Abduction 5 Year Trend

62.3% of incidents of kidnapping/abduction were from a residence.



Nonforcible Sex Offenses

<u>Incest</u>	
Offenses Reported	17
Change from 2011	30.8%
Rate per 100,000*	1.1
Total Arrests	7

Definition - Nonforcible sexual intercourse with persons who are related to each other within the degrees wherein marriage is prohibited by law -

Incest

Relationship of Victim to	o Offender(s)
Sibling	35.3%
Child	17.6%
Other Family Member	64.7%

Ar	restee Ir	nformatio	n	
	A	Adult		venile \
Race White Black Indian Asian Unknown	Male 4 0 0 0 0	Female 1 0 0 0 0 0 0	Male 1 0 0 0 0	Female 1 0 0 0 0
Ethnicity Non Hispanic Hispanic Unknown	3 1 0	1 0 0	1 0 0	0 1 0

Statutory Rape	`
Offenses Reported	126
Change from 2011	5.0%
Rate per 100,000*	7.9
Total Arrests	34
\	

Statutory age of consent in Idaho is 18 years of age.

Statutory Rape

Definition - Nonforcible sexual intercourse with a person who is under the statutory age of consent -

Arrestee Information				
(Adult		Juvenile	
Race	Male	Female	Male	Female
White	30	4	0	0
Black	0	0	0	0
Indian	0	0	0	0
Asian	0	0	0	0
Unknown	0	0	0	0
<u>Ethnicity</u>				
Non Hispanic	23	4	0	0
Hispanic	6	0	0	0
Unknown	1	0	0	0,
		l		' /

^{*} Adjusted population base: 1,595,241.