Crimes Against Property



Statewide Profile

Data counts represent each offense within a reported crime incident.

Offenses Reported 47,446

Change from 2011	-2.7%
Rate per 100,000*	2974.2
Total Arrests	9,302

18.5% of property loss recovered on stolen items.

4.2% decrease in stolen property 2 loss from 2011.

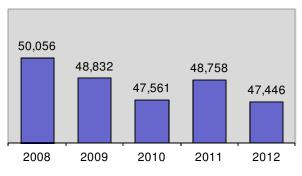
Crimes Against Property	by Category
<u>Offenses</u>	Distribution
Robbery	0.5
Burglary/B&E	14.2
Larceny/Theft	49.2
Motor Vehicle Theft	2.9
Arson	0.5
Destruction of Property	22.5
Counterfeiting/Forgery	1.6
Fraud Offenses	7.6
Embezzlement	0.2
Extortion/Blackmail	.03
Bribery	.01
Stolen Property	0.8/
\mathbf{i}	



Most frequent month of crime occurrence was July; least frequent was February.



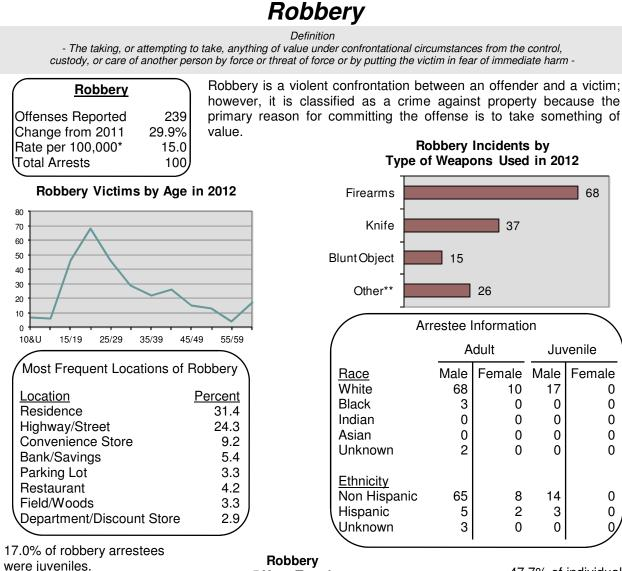
Total Crimes Against Property 5 Year Trend

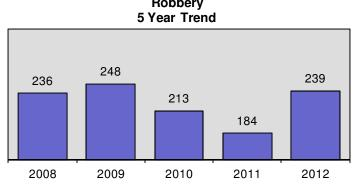


* Adjusted population base: 1,595,241.

Crimes Against Property

2012 Crimes Against Property





47.7% of individual victims of robbery were between the ages of 20 and 29.

33.9% of robberies occurred at a place of business.

* Adjusted population base: 1,595,241. **Other excludes personal (hand, fist, feet, etc.) weapon.

Crimes Against Property

page 38

2012 Crime In Idaho

Burglary/Breaking & Entering

Definition

- The unlawful entry of a structure to commit a theft or felony -

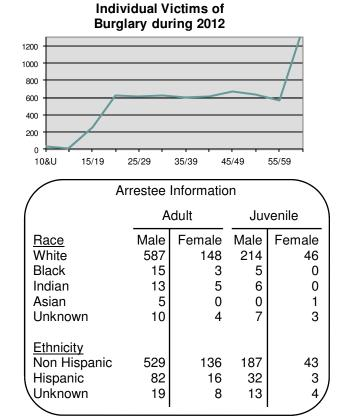
Burglary/B&E

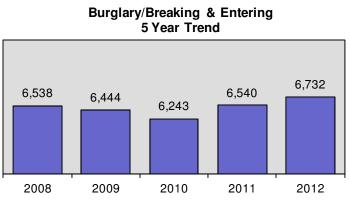
Offenses Reported	6,732
Offenses Reported Change from 2011 Rate per 100,000*	2.9%
Rate per 100,000*	422.0
Total Arrests	1,072
\	· /

The offense of burglary/breaking & entering in the UCR program is counted when there is forcible entry, unlawful entry (no force), or attempted forcible entry of a structure. A vehicle is not considered a structure; therefore, theft from a vehicle is not included in this category.

Most Frequent Locations of Burglary			
Location	Percent		
Residence	69.4		
Commercial/Office Building	5.0		
Specialty Store	4.4		
Rental Storage Facility	3.5		
School/College	1.7		

21.3% of burglary incidents occurred at a place of business.





26.3% of burglary arrestees were juveniles.

* Adjusted population base: 1,595,241.

Crimes Against Property

page 39

Larceny/Theft Offenses

Definition

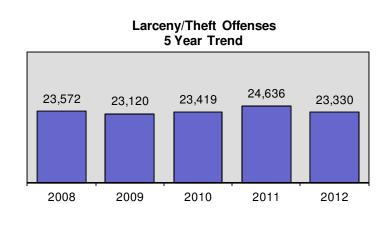
- The unlawful taking, carrying, leading, or riding away of property from the possession of another person -

Larceny/Theft Off	enses	Larceny/Theft Offenses Category		$\overline{}$
Offenses Reported Change from 2011	23,330 -5.3%	Classification	# Reported	Distribution
Rate per 100,000*	1462.5	All Other Larceny/Theft From Motor Vehicle	9,994 5,171	42.8 22.2
Total Arrests	5,921	Shoplifting	4,454	19.1
		From Buildings Motor Vehicle Parts/Accessories	3,019 556	12.9 2.4
21.1% of large y/t	boft	From Coin Operated Machines	35	0.2
31.1% of larceny/t offense arrestees		Purse Snatching	65	0.3
juveniles.		Pocket Picking	36	0.2
-				

Arrestee Information				
(A	dult	Juv	renile
<u>Race</u>	Male	Female	Male	Female
White	2,056	1,610	1,049	597
Black	75	28	28	13
Indian	33	41	14	12
Asian	22	11	7	4
Unknown	87	114	63	57
<u>Ethnicity</u>				
Non Hispanic	1,886	1,478	918	533
Hispanic	267	212	169	86
\Unknown	120	114	74	64
\mathbf{i}				- ノ

Most Frequent L of Larceny/Theft	
Location	Percent
Residence	44.4
Department Store	10.7
Grocery Store	6.5
Specialty Store	4.4
School/College	4.3

35.6% of larceny/theft incidents occurred at a place of business.



* Adjusted population base: 1,595,241.

Crimes Against Property

page 40

2012 Crime In Idaho

Motor Vehicle Theft

Definition
- The theft of a motor vehicle -

Motor Vehicle Theft

Offenses Reported	1.363
Change from 2011 Rate per 100,000*	6.7%
Rate per 100,000*	85.4
Total Arrests	197
(Total Arrests	19

14.6% of motor vehicle thefts occurred at a place of business.

A motor vehicle is defined for UCR purposes as a self-propelled vehicle that runs on land surface and not on rails, and whose primary purpose is to transport persons. Motorcycles, scooters, snowmobiles, golf carts, etc. are categorized under "other motor vehicles." Recreational vehicles are specifically designed to transport people and also provide them temporary lodging for recreational purposes. Tractors, farm and industrial equipment, and lawn mowers are not considered "motor vehicles," as their main purpose is not to transport persons. Motor vehicle theft includes the offense of "joy riding."

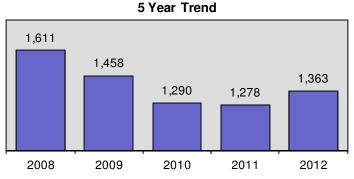
Most Frequent Location Motor Vehicle Thefts	
Location Residence Highway/Street Parking Lot Commercial/Office Building Specialty Store	Percent 56.1 11.7 10.5 3.4 3.3

Motor Vehicle Theft Category		
Type of Vehicle	Distribution	
Automobiles	78.7	
Other Motor Vehicles	14.5	
Recreational Vehicles	5.1	
Commercial Trucks	1.6	
Buses	0.1)	

Estimated amount stolen \$7,966,983; amount recovered \$5,005,925.

Arrestee Information				
/	A	dult	Ju	venile
<u>Race</u> White Black Indian Asian	Male 84 5 3	Female 24 0 1 0	51 1 2 1	19 0 0 0
Unknown <u>Ethnicity</u> Non Hispanic	5 79	0 22	0 46	0 16
Hispanic Unknown	13 6	3 0	8 1	2 1

Average estimated loss per vehicle amounted to \$5,521.



Motor Vehicle Theft

* Adjusted population base: 1,595,241.

Crimes Against Property

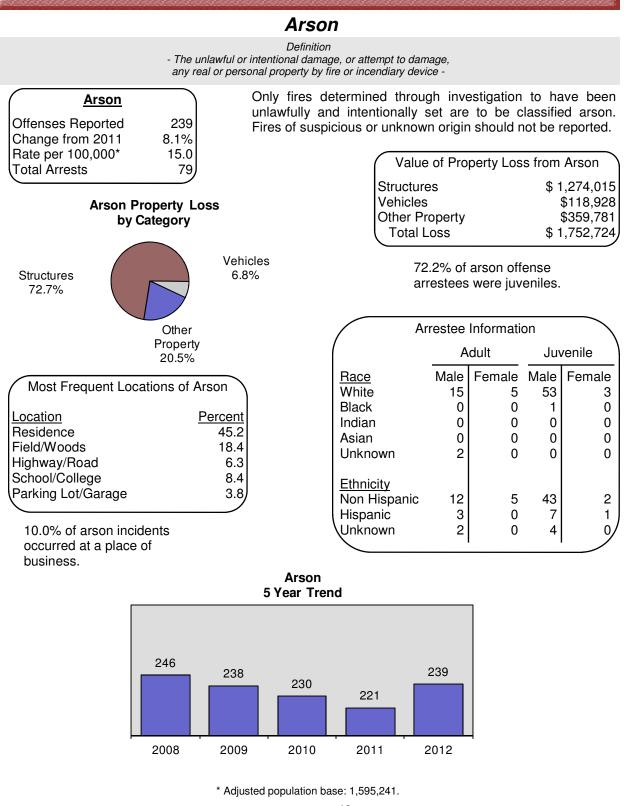


2012 Crime In Idaho

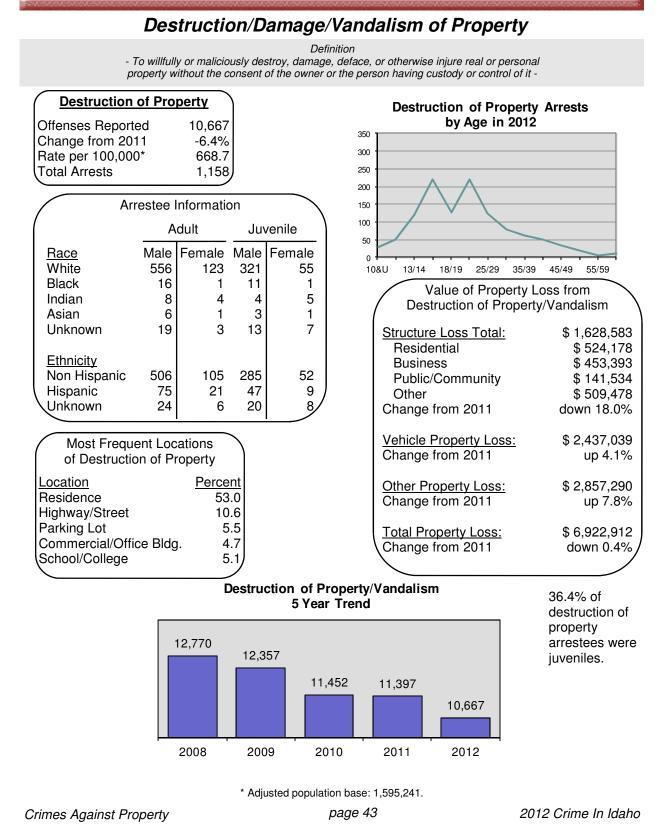
37.6% of motor vehicle

theft offense arrestees

were juveniles.



Crimes Against Property



Counterfeiting/Forgery

Definition

- The altering, copying, or imitation of something, without authority or right, with the intent to deceive or defraud by passing the copy or thing altered or imitated as that which is original or genuine; or the selling, buying, or possession of an altered, copied, or imitated thing with the intent to deceive or defraud -

Counterfeiting/Forgery

Offenses Reported759Change from 2011-4.3%Rate per 100,000*47.6Total Arrests161

The data collection objective for this offense is to identify what type of item was counterfeited or forged. Nonnegotiable items, such as checks, money orders, and traveler's checks which are not endorsed, are reported with a zero value as these documents require further action to become negotiable.

Most Frequent Location Counterfeiting/Forge	
Location	Percent
Residence	24.5
Convenience Store	10.4
Bank	14.1
Specialty Store	7.8
Department/Discount Store	5.9

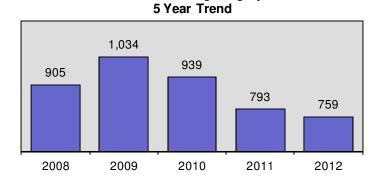
Type of Criminal Act	ivity
Activity	Distribution
Using/Consuming	40.4
Buying/Receiving	18.8
Possessing/Concealing	20.4
Distributing/Selling	11.5
Cultivating/Manufacturing	7.2
Transporting/Importing	0.7
Operating/Promoting	1.0
Exploiting Children	0/

66.0% of counterfeiting/
forgery incidents occurred
at a place of business.

Arrestee Information						
A	dult	Ju	venile			
Male			Female			
86 2	64 1	3	0			
0	2	0	0 0			
2	0	0	0			
	61 4		1			
2	2	0) 0/			
	A Male 86 2 0 0 2 79 9	Adult Male Female 86 64 2 1 0 2 0 0 2 0 79 61 9 4	Adult Juv Male Female Male 86 64 3 2 1 0 0 2 0 0 0 0 2 0 0 79 61 3 9 4 0			

2.5% of counterfeiting/ forgery arrestees were juveniles.

\$165,058 loss on reported counterfeit money.



Counterfeiting/Forgery

* Adjusted population base: 1,595,241.

Crimes Against Property

page 44

2012 Crime In Idaho

Fraud Offenses

Definition

- The intentional perversion of the truth for the purpose of inducing another person or other entity in reliance upon it to part with something of value or surrender a legal right -

Fraud	Offenses	
_		_

Offenses Reported	3,604
Change from 2011	16.4%
Rate per 100,000*	225.9
Total Arrests	337
`	

Fraud Adult Victims by Age in 2012

35/39

45/49

Percent

45.4

7.0

4.7

6.9

3.2

55/59

Fraud offenses are such as pyramid schemes, impersonating a police officer, and the use of electronic devices to intentionally deceive another to obtain personal gain.

Fraud Offenses By Category					
Classification # Reported Distribution					
Swindle/Con Games	1,336	37.1			
Credit Card	1,425	39.5			
Impersonation	713	19.8			
Wire	124	3.4			
Welfare	6	0.2			

Arrestee Information							
(A	dult	Ju	enile			
<u>Race</u>	Male	Female	Male	Female			
White	172	114	12	12			
Black	10	4	1	0			
Indian	6	1	0	0			
Asian	2	0	0	0			
Unknown	0	3	0	0			
Ethnicity							
Non Hispanic	173	111	12	11			
Hispanic	14	8	1	1			
Unknown	3	3	0	0,			
		I					

35.8% of fraud incidents occurred at a place of business.

25/29

Location

Residence

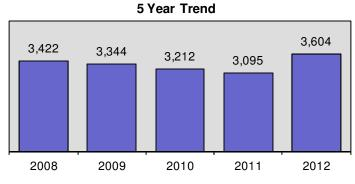
Bank/Savings

Specialty Store

Department Store

Convenience Store

Most Frequent Locations of Fraud Offenses



Fraud Offenses

7.4% of fraud arrestees were juveniles.

* Adjusted population base: 1,595,241.

Crimes Against Property

page 45

Multicle care, custody, or control - White 21 24 1 0 Multicle care, custody, or control - White 21 24 1 Offenses Reported 116 Change from 2011 -34.5% Rate per 100,000° 7.3 Total Arrests 51 White 21 24 1 Multicle care, custody, or control - White 21 24 1 Multicle care, custody, or control - Offenses Reported 116 Arrestee Information Adult Juvenile Adult Multicle care, custody, or control - Multicle care, custody, or control - Adult Juvenile Arrestee Information Adult Juvenile Arrestee Information Multicle care, custody, or control of period care contro	Embezzlement	A	rrestee	Informatio	on	$\overline{}$
Image:		(A	dult	Ju	venile
Embezziement Offenses Reported 116 Change from 2011 -34.5% Rate per 100,000° To 0 0	or purpose of money, property, or some other thing of value					_
Embezzlement Offenses Reported Change from 2011 Change from 2011 Total ArrestsIndian -34.5% Rate per 100,000°00 <t< th=""><th></th><th></th><th></th><th></th><th></th><th>-</th></t<>						-
Diffuses reported 110 Change from 2011 -34.5% Rate per 100,000* 7.3 Total Arrests 51 Unknown Lincity Non Hispanic One diminion Arrestee Information Male One diminion Active temperature Definition Concruce means - Definition Conc	<u>Embezzlement</u>		-	0		
Change from 2011 -34.5% Rate per 100,000* 7.3 Total Arrests 51 Unknown Linicity Non Hispanic 21 24 1 0 Linicity Non Hispanic 21 24 1 0 Hispanic 21 24 1 0 Linicity Non Hispanic 21 24 1 0 Linicity Non Hispanic 21 24 1 0 Linicity Adult Juvenile Male Male Male Female Male Female Male Male Female Male Female Male So 0	Offenses Reported 116	Asian	0	0	0	0
Bate per 100,000* 7.3 Total Arrests 7.3 51 Total Arrests 51 Ethnicity Non Hispanic 21 1 24 1 1 0 0 0 Extortion/Blackmail Arrestee Information Onlawfully obtain money, property, or any other thing of value, either tangible or intangible, through the use or thread of force, coercive means - Adult Juvenile Extortion/Blackmail Adult Juvenile Offenses Reported 13 Change from 2011 -31.6% rotal Arrests Adult Juvenile Ethnicity Non Hispanic Adult Juvenile Male Female Main Female Male Female Male Female Offenses Reported 13 0 0 0 0 0 0 Offenses Reported 13 0 O 0 0 0 0 Maine Female Male Female Male Female Maine Female Male Female Male Female Offenses Reported 2 2 Arrestee Information Male Female Maine Female Male		Unknown	1	3	0	0
Total Arrests 51 Image: the second						
Non Hispanic212410Hispanic212410Hispanic010DefinitionOutwardArrestee InformationAdultJuvenileBriberyOffenses Reported1300Offenses Reported1300Offenses Reported1300Offenses Reported1300Offenses Reported1300Offenses Reported13000Offenses Reported13000Offenses Reported130000Offenses Reported130000Offenses Reported130000Offenses Reported130000Offenses Reported2213000Offenses Reported23241000Offenses Reported2324100Offenses Reported2324100Offenses Reported2222100Offenses Reported222000 <th></th> <th>Ethnicity</th> <th></th> <th></th> <th></th> <th>_</th>		Ethnicity				_
Extortion/Blackmail - Unlawfully obtain money, property, or any other thing of value, either tangible or intangible, through the use or thread of force, minuse of authority, thread of criminal prosecution, thread of orden proceeding and the use or through other coercive means - Extortion/Blackmail Offenses Reported 13 Change from 2011 -31.6% Total Arrests Offenses Reported 13 Change from 2011 -31.6% Total Arrests Total Arrests O O O Bribery Arrestee Information Offenses Reported 13 Change from 2011 -31.6% Total Arrests O O O O Bribery Definition Arrestee Information Adult Juvenile Male per 100,000* 0.8 Change from 2011 -33.3% Rate per 100,000* Arrestee Information Mite O O O O O Offenses Reported 2 Change from 2011 -33.3% Rate per 100,000* O O O Offenses Reported 2 Change from 2011 -33.3% Rate per 100,000* O O O O Mone Hispanic O O O O O O O O O			-			
Image: state information Image: state information Extortion/Blackmail Arrestee Information - Unlawfully obtain money, property, or any other thing of value, either tangible or intangible, through the use or threat of force, misuse of authority, threat of corrective means - Adult Juvenile Male Female Male Female Male Female 0 0 0 0 Mitte 3 0 <th></th> <th></th> <th>0</th> <th></th> <th></th> <th></th>			0			
Definition - Unlawfully obtain money, property, or any other thing of value, either tangible or intangible, through the use or threat of force, misuse of authority, threat of criminal prosecution, threat of destruction of reputation or social standing, or through other coercive means - Adult Juvenile Image: Reported 13 Change from 2011 -31.6% Rate per 100,000* 0.8 Total Arrests 3 13 0 0 0 0 Image: Reported 13 Change from 2011 -31.6% Rate per 100,000* 0.8 Total Arrests 3 3 0 0 0 0 Image: Reported 13 Change from 2011 -31.6% Rate per 100,000* 0.8 Total Arrests 3 S 0 0 0 0 Image: Reported 13 Change from 2011 -31.6% Rate per 100,000* 0 Definition Arrestee Information Image: Reported 10 0 0 0 Image: Reported 10 3 0 0 0 0 0 Image: Reported 10 -33.3% Rate per 100,000* 0.1 Adult Image: Reported 1 Juvenile Image: Reported 10 -33.3% Rate per 100,000* 0.1 -33.3% Rate per 100,000* 0.1 Image: Reported 1 0 0 0 Image: Reported 10 -33.3% Rate per 100,000* 0.1 -33.3% Rate per 100,000* 0.1 Image: Reported 1 0 0 0 0 Image:		Unknown	1	3	0	9
Definition - Unlawfully obtain money, property, or any other thing of value, either tangible or intangible, through the use or threat of force, misuse of authority, threat of criminal prosecution, threat of destruction of reputation or social standing, or through other coercive means - Adult Juvenile Image: Reported 13 Change from 2011 -31.6% Rate per 100,000* 0.8 Total Arrests 3 13 0 0 0 0 Image: Reported 13 Change from 2011 -31.6% Rate per 100,000* 0.8 Total Arrests 3 3 0 0 0 0 Image: Reported 13 Change from 2011 -31.6% Rate per 100,000* 0.8 Total Arrests 3 S 0 0 0 0 Image: Reported 13 Change from 2011 -31.6% Rate per 100,000* 0 Definition Arrestee Information Image: Reported 10 0 0 0 Image: Reported 10 3 0 0 0 0 0 Image: Reported 10 -33.3% Rate per 100,000* 0.1 Adult Image: Reported 1 Juvenile Image: Reported 10 -33.3% Rate per 100,000* 0.1 -33.3% Rate per 100,000* 0.1 Image: Reported 1 0 0 0 Image: Reported 10 -33.3% Rate per 100,000* 0.1 -33.3% Rate per 100,000* 0.1 Image: Reported 1 0 0 0 0 Image:						
Definition - Unlawfully obtain money, property, or any other thing of value, either tangible or intangible, through the use or threat of force, misuse of authority, threat of criminal prosecution, threat of destruction of reputation or social standing, or through other coercive means - Adult Juvenile Image: Reported 13 Change from 2011 -31.6% Rate per 100,000* 0.8 Total Arrests 3 13 0 0 0 0 Image: Reported 13 Change from 2011 -31.6% Rate per 100,000* 0.8 Total Arrests 3 3 0 0 0 0 Image: Reported 13 Change from 2011 -31.6% Rate per 100,000* 0.8 Total Arrests 3 S 0 0 0 0 Image: Reported 13 Change from 2011 -31.6% Rate per 100,000* 0 Definition Arrestee Information Image: Reported 10 0 0 0 Image: Reported 10 3 0 0 0 0 0 Image: Reported 10 -33.3% Rate per 100,000* 0.1 Adult Image: Reported 1 Juvenile Image: Reported 10 -33.3% Rate per 100,000* 0.1 -33.3% Rate per 100,000* 0.1 Image: Reported 1 0 0 0 Image: Reported 10 -33.3% Rate per 100,000* 0.1 -33.3% Rate per 100,000* 0.1 Image: Reported 1 0 0 0 0 Image:	Extortion/Blackmail					_
- Unlawfully obtain money, property, or any other thing of value, either tangible or intangible, through the use or thread of force, misuse of authority, thread of critical procession, thread of the second destruction of reputation or social standing, or through other coercive means - Male Female Male Female Extortion/Blackmail Offenses Reported 13 O O O O Offenses Reported 13 Change from 2011 -31.6% Rate per 100,000* 0.8 O O O Total Arrests 3 O O O O O O O Adult Subvenile Adult Male Female Male Total Subvenile Subvenile Male Total Subvenile Subve	Extortion/Diackman	A	rrestee I	nformatic	n	
Image: Interminial prosecution, threat of force, misuse of authority, threat of criminal prosecution, threat of destruction of reputation or social standing, or through other coercive means -Image: Pace Male Wale Female Male Female Male Female White 3 Black 0 0 0 0Female Male Female Male Male Female Male Male Female Male Female Male Female Male Female Male Fema		(A	dult	Juv	renile
Induc <th< th=""><th>either tangible or intangible, through the use or threat of force,</th><th>Bace</th><th>Male</th><th>Female</th><th>Malo</th><th>Female</th></th<>	either tangible or intangible, through the use or threat of force,	Bace	Male	Female	Malo	Female
Black00Extortion/BlackmailOffenses Reported13Change from 2011-31.6%Rate per 100,000*0.8Total Arrests3Arrestee InformationEthnicityNon Hispanic300 <t< th=""><th>misuse of authority, threat of criminal prosecution, threat of</th><th></th><th></th><th></th><th></th><th>-</th></t<>	misuse of authority, threat of criminal prosecution, threat of					-
Indian000Extortion/BlackmailOffenses Reported13Change from 2011-31.6%Rate per 100,000*0.8Total Arrests300Offenses Reported3Definition- The offering, giving, receiving, or soliciting of anything of value to influence -MaleFemaleWhite000OffensesReported2Change from 2011-33.3%0.1Total Arrests100Non Hispanic100Non Hispanic<	,			-	-	-
Extortion/Blackmail Offenses Reported13 Change from 2011 -31.6% Rate per 100,000*Asian 0000 $Bribery$ O O O O O O $Bribery$ Definition influence - $Arrestee Information$ O O O $Bribery$ O O O O O O $Offenses Reportedinfluence -2Change from 2011 - 33.3%Rate per 100,000* 0.1rotal ArrestsOOOOffenses ReportedChange from 2011 - 33.3%Rate per 100,000* 0.1Total ArrestsOOO$	coercive means -			-	-	-
Extortion/BlackmailOffenses Reported13 Change from 2011-31.6% Rate per 100,000*0.8 Total Arrests000BriberyDefinition Influence -Arrestee Information000AdultJuvenileBriberyOffenses Reported2 Change from 2011-33.3% Rate per 100,000*000BriberyOffenses Reported2 Change from 2011-33.3% Rate per 100,000*000Offenses Reported2 Change from 2011-33.3% Rate per 100,000*000Total Arrests10000Non Hispanic1000Non Hispanic1000Non Hispanic1000			-	-		
Offenses Reported13 Change from 2011 -31.6% Rate per 100,000*13 -31.6% Rate per 100,000*13 OBriberyDefinition of a person in a position of trust or influence -Arrestee InformationBriberyArrestee InformationBriberyArrestee InformationBriberyArrestee InformationBriberyArrestee InformationBriberyArrestee InformationBriberyArrestee InformationBriberyArrestee InformationBriberyOffenses Reported Change from 2011 Rate per 100,000* Total Arrests2 O O O OBriberyOffenses Reported O 	Extortion/Blackmail		Ō		-	-
Ethnicity Non Hispanic00Bribery 0 0 0 0 BriberyDefinitionArrestee Information- The offering, giving, receiving, or soliciting of anything of value to influence - A dultJuvenileBriberyMaleFemaleMaleFemaleBribery 0 0 0 0 Offenses Reported Change from 2011 Total Arrests 2 Change from 2011 Total Arrests 0 0 0 Bribery 0	Offenses Reported 13		-	-	_	-
Total Arrests 3 Hispanic 0 0 0 0 Bribery Definition Arrestee Information - The offering, giving, receiving, or soliciting of anything of value to sway the judgment or action of a person in a position of trust or influence - Adult Juvenile Bribery Male Female Male Female Offenses Reported 2 0 0 0 Change from 2011 -33.3% 0 0 0 0 Rate per 100,000* 0.1 0 0 0 0 Total Arrests 1 0 0 0 0		Ethnicity				
Bribery Arrestee Information - The offering, giving, receiving, or soliciting of anything of value to sway the judgment or action of a person in a position of trust or influence - Adult Juvenile Bribery Male Female Male Female Offenses Reported 2 0 0 0 Change from 2011 -33.3% 0 0 0 Total Arrests 1 0 0 0		Non Hispanic	3	0	0	0
Bribery Arrestee Information - The offering, giving, receiving, or soliciting of anything of value to sway the judgment or action of a person in a position of trust or influence - Adult Juvenile Bribery Male Female Male Female Offenses Reported 2 0 0 0 Change from 2011 -33.3% 0 0 0 0 Non Hispanic 1 0 0 0 0		Hispanic	0	0	0	0
Definition - The offering, giving, receiving, or soliciting of anything of value to sway the judgment or action of a person in a position of trust or influence - Adult Juvenile Bribery Male Female Male Female Offenses Reported 2 0 0 0 0 Change from 2011 -33.3% 0 0 0 0 Rate per 100,000* 0.1 0 0 0 0 Itempore 1 0 0 0 0		Unknown	0	0	0	0/
Definition - The offering, giving, receiving, or soliciting of anything of value to sway the judgment or action of a person in a position of trust or influence - Adult Juvenile Bribery Male Female Male Female Offenses Reported 2 0 0 0 0 Change from 2011 -33.3% 0 0 0 0 Rate per 100,000* 0.1 0 0 0 0 Itempore 1 0 0 0 0			1		1	
Definition - The offering, giving, receiving, or soliciting of anything of value to sway the judgment or action of a person in a position of trust or influence - Adult Juvenile Bribery Male Female Male Female Offenses Reported 2 0 0 0 0 Change from 2011 -33.3% 0 0 0 0 Rate per 100,000* 0.1 0 0 0 0 Itempore 1 0 0 0 0						
- The offering, giving, receiving, or soliciting of anything of value to sway the judgment or action of a person in a position of trust or influence - Bribery Male Female Male Female Offenses Reported 2 0 0 0 0 0 Change from 2011 -33.3% 0 0 0 0 0 0 Ethnicity 0 0 0 0 0 0 0 0 Hate per 100,000* 0.1 0 0 0 0 0 0 0 0 Non Hispanic 1 0	Bribery	A A	rrestee	Information	on	
sway the judgment or action of a person in a position of trust or influence -RaceMaleFemaleMaleFemaleBriberyOffenses Reported2 Change from 2011-33.3% Rate per 100,000*00000Ethnicity Non Hispanic00000Non Hispanic10000		[A	dult	Ju	venile
Bribery White 0 <th< th=""><th>sway the judgment or action of a person in a position of trust or</th><th>Race</th><th>Male</th><th>Female</th><th>Male</th><th>Female</th></th<>	sway the judgment or action of a person in a position of trust or	Race	Male	Female	Male	Female
Bribery Indian 0 <t< th=""><th>influence -</th><th></th><th></th><th></th><th></th><th></th></t<>	influence -					
Offenses Reported 2 Change from 2011 -33.3% Rate per 100,000* 0.1 Total Arrests 1		Black	1	0	0	0
Offenses Reported 2 Change from 2011 -33.3% 0.1 Asian 0	Bribery	Indian	0	0	0	0
Change from 2011 -33.3% Rate per 100,000* 0.1 Total Arrests 1 Mon Hispanic 1 On Mistric 0 On Hispanic 0 On Hispanic 0 On Hispanic 0		Asian	0	0	0	0
Rate per 100,000* 0.1 Total Arrests 1 Image: Arrests 1		Unknown	0	0	0	0
Total Arrests1Non Hispanic100Hispanic0000						
Hispanic 0 0 0						
	l otal Arrests					
		Unknown	0	0	0	9

* Adjusted population base: 1,595,241.

Crimes Against Property

Stolen Property Offenses

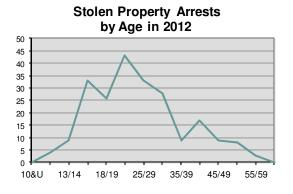
Definition

- Receiving, buying, selling, possessing, concealing, or transporting any property with the knowledge that it has been unlawfully taken, as by burglary, embezzlement, fraud, larceny, robbery, etc. -

Stolen Property	<u>.</u>
Offenses Reported	382
Change from 2011 Rate per 100,000*	-8.0%
Rate per 100,000*	23.9
Total Arrests	222

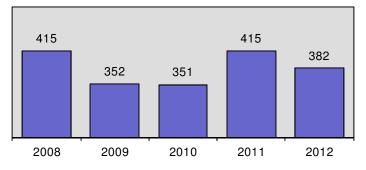
Type of Criminal Activit	y)
Activity [Distribution
Possessing/Concealing	87.7
Using/Consuming	2.3
Buying/Receiving	2.5
Transporting/Importing	1.8
Distributing/Selling	4.3
Operating/Promoting	1.5

20.7% of stolen property arrestees were juveniles.



Arrestee Information						
(A	Adult Juvenile				
Race	Male	Female	Male	Female		
White	121	41	34	8		
Black	4	0	0	0		
Indian	2	1	1	0		
Asian	0	0	0	0		
Unknown	5	2	3	0		
Ethnicity						
Non Hispanic	109	40	29	5		
Hispanic	11	3	6	3		
Unknown	12	1	3	0/		
\mathbf{X}				- ノ		

Stolen Property 5 Year Trend



* Adjusted population base: 1,595,241.

Crimes Against Property

page 47