Agency 2012 Crime Report

Challis Police Department

Population: 1,079 County: Custer

Offense Overview	
Offense total% change from 2011	19 -24.0
# of cleared offensesPercent cleared	6 31.6
• Group "A" Crime Rate per 100,000 population	1760.9
 Summary based reportin crime rate per 100,000 population is calculated 	g

Arrest Overview

for other state crime comparisons only.

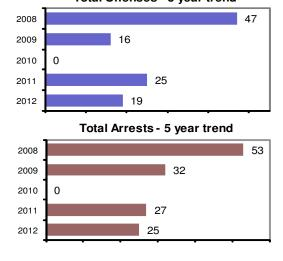
 Arrest total 	25
% change from 2011	-7.4
 Adult arrest total 	19
 Juvenile arrest total 	6

• Arrest Rate per 100,000 population 2317.0

	Offenses		Arrests	
Group "A" Offenses	# Reported	# Cleared	Adult	Juvenile
Murder	0	0	0	0
Negligent Manslaughter	0	0	0	0
Forcible Rape	0	0	0	0
Robbery	0	0	0	0
Aggravated Assault	0	0	0	0
Burglary	5	2	1	0
Larceny	5	0	0	0
Motor Vehicle Theft	1	0	0	0
Arson	1	0	0	0
Simple Assault	5	3	3	0
Intimidation	0	0	0	0
Bribery	0	0	0	0
Counterfeiting/Forgery	0	0	0	0
Vandalism	1	0	0	0
Drug/Narcotics	0	0	0	0
Drug Equipment	1	1	0	1
Embezzlement	0	0	0	0
Extortion/Blackmail	0	0	0	0
Fraud	0	0	0	0
Gambling	0	0	0	0
Kidnapping	0	0	0	0
Pornography	0	0	0	0
Prostitution	0	0	0	0
Forcible Sodomy	0	0	0	0
Sexual Assault w/Object	0	0	0	0
Forcible Fondling	0	0	0	0
Incest	0	0	0	0
Statutory Rape	0	0	0	0
Stolen Property	0	0	0	0
Weapon Law Violation	0	0	0	0
Total Group "A"	19	6	4	1

Total Offenses - 5 year trend

1112.1



	Arrests	
Group "B" Arrests	Adult	Juvenile
Bad Checks	0	0
Curfew/Vagrancy	0	0
Disorderly Conduct	3	0
DUI	3	0
Drunkenness	0	0
Family Offense-nonviolent	0	0
Liquor Law Violation	2	0
Peeping Tom	0	0
Runaways	0	0
Trespass	0	0
All Other Offenses	7	5
Total Group "B"	15	5

Agency 2012 Crime Report

Custer County Sheriff

Population: County: 3,283 Custer

Offense Overview

• Oliense total	33
% change from 2011	-7.9
# of cleared offenses	17
 Percent cleared 	48.6

- Group "A" Crime Rate per 100,000 population 1066.1
- Summary based reporting crime rate per 100,000 population is calculated for other state crime comparisons only.

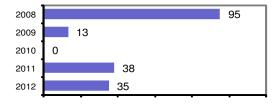
Arrest Overview

 Arrest total 	45
• % change from 2011	-21.1
 Adult arrest total 	43
 Juvenile arrest total 	2

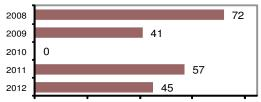
Arrest Rate per 100,000 population 1370.7

	Offe	enses	Arre	ests
Group "A" Offenses	# Reported	# Cleared	Adult	Juvenile
Murder	0	0	0	0
Negligent Manslaughter	0	0	0	0
Forcible Rape	1	1	1	0
Robbery	0	0	0	0
Aggravated Assault	0	0	0	0
Burglary	2	2	2	0
Larceny	12	1	1	0
Motor Vehicle Theft	0	0	0	0
Arson	0	0	0	0
Simple Assault	9	6	5	0
Intimidation	0	0	0	0
Bribery	0	0	0	0
Counterfeiting/Forgery	0	0	0	0
Vandalism	3	0	0	0
Drug/Narcotics	2	2	1	0
Drug Equipment	4	4	4	0
Embezzlement	0	0	0	0
Extortion/Blackmail	0	0	0	0
Fraud	1	0	0	0
Gambling	0	0	0	0
Kidnapping	0	0	0	0
Pornography	0	0	0	0
Prostitution	0	0	0	0
Forcible Sodomy	0	0	0	0
Sexual Assault w/Object	0	0	0	0
Forcible Fondling	0	0	0	0
Incest	0	0	0	0
Statutory Rape	0	0	0	0
Stolen Property	0	0	0	0
Weapon Law Violation	1	1	1	0
Total Group "A"	35	17	15	0

Total Offenses - 5 year trend



Total Arrests - 5 year trend



	Arrests	
Group "B" Arrests	Adult	Juvenile
Bad Checks	0	0
Curfew/Vagrancy	0	0
Disorderly Conduct	2	0
DUI	14	0
Drunkenness	0	0
Family Offense-nonviolent	0	0
Liquor Law Violation	3	1
Peeping Tom	0	0
Runaways	0	0
Trespass	2	0
All Other Offenses	7	1
Total Group "B"	28	2

page 143

Agency 2012 Crime Report

Custer County Total

Population: County: 4,362 Custer

Offense Overview

 Offense total 	54
% change from 2011	-7.9
# of cleared offenses	23
 Percent cleared 	42 6

- Group "A" Crime Rate per 100,000 population 1238.0
- Summary based reporting crime rate per 100,000 population is calculated for other state crime comparisons only.
 619.0

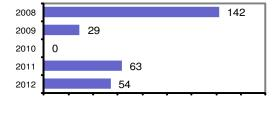
Arrest Overview

 Arrest total 	70
% change from 2011	-16.7
 Adult arrest total 	62
 Juvenile arrest total 	8

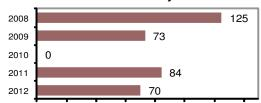
Arrest Rate per 100,000 population 1604.8

	Offe	nses		ests
Group "A" Offenses	# Reported	# Cleared	Adult	Juvenile
Murder	0	0	0	0
Negligent Manslaughter	0	0	0	0
Forcible Rape	1	1	1	0
Robbery	0	0	0	0
Aggravated Assault	0	0	0	0
Burglary	7	4	3	0
Larceny	17	1	1	0
Motor Vehicle Theft	1	0	0	0
Arson	1	0	0	0
Simple Assault	14	9	8	0
Intimidation	0	0	0	0
Bribery	0	0	0	0
Counterfeiting/Forgery	0	0	0	0
Vandalism	4	0	0	0
Drug/Narcotics	2	2	1	0
Drug Equipment	5	5	4	1
Embezzlement	0	0	0	0
Extortion/Blackmail	0	0	0	0
Fraud	1	0	0	0
Gambling	0	0	0	0
Kidnapping	0	0	0	0
Pornography	0	0	0	0
Prostitution	0	0	0	0
Forcible Sodomy	0	0	0	0
Sexual Assault w/Object	0	0	0	0
Forcible Fondling	0	0	0	0
Incest	0	0	0	0
Statutory Rape	0	0	0	0
Stolen Property	0	0	0	0
Weapon Law Violation	1	1	1	0
Total Group "A"	54	23	19	1

Total Offenses - 5 year trend



Total Arrests - 5 year trend



	Arrests	
Group "B" Arrests	Adult	Juvenile
Bad Checks	0	0
Curfew/Vagrancy	0	0
Disorderly Conduct	5	0
DUI	17	0
Drunkenness	0	0
Family Offense-nonviolent	0	0
Liquor Law Violation	5	1
Peeping Tom	0	0
Runaways	0	0
Trespass	2	0
All Other Offenses	14	6
Total Group "B"	43	7

page 144