Agency 2012 Crime Report

Mountain Home Police Department

Population: 13,935 County: Elmore

Offense Overview

 Offense total 	798
% change from 2011	-8.4
# of cleared offenses	367
 Percent cleared 	46.0

- Group "A" Crime Rate per 100,000 population 5726.6
- Summary based reporting crime rate per 100,000 population is calculated for other state crime comparisons only.

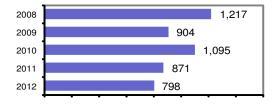
Arrest Overview

 Arrest total 	568
% change from 2011	-4.5
 Adult arrest total 	462
 Juvenile arrest total 	106

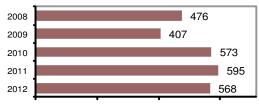
Arrest Rate per 100,000 population 4076.1

	Offenses		Arre	ests
Group "A" Offenses	# Reported	# Cleared	Adult	Juvenile
Murder	0	0	0	0
Negligent Manslaughter	0	0	0	0
Forcible Rape	7	1	0	0
Robbery	3	1	2	0
Aggravated Assault	43	37	17	2
Burglary	35	8	10	7
Larceny	178	47	39	5
Motor Vehicle Theft	6	1	1	0
Arson	9	1	0	0
Simple Assault	241	168	79	9
Intimidation	11	1	0	0
Bribery	0	0	0	0
Counterfeiting/Forgery	1	0	0	0
Vandalism	97	11	4	1
Drug/Narcotics	44	33	27	6
Drug Equipment	34	31	9	3
Embezzlement	1	1	0	0
Extortion/Blackmail	0	0	0	0
Fraud	51	5	3	1
Gambling	0	0	0	0
Kidnapping	2	1	0	0
Pornography	2	0	0	0
Prostitution	0	0	0	0
Forcible Sodomy	0	0	0	0
Sexual Assault w/Object	0	0	0	0
Forcible Fondling	20	15	2	2
Incest	0	0	0	0
Statutory Rape	3	2	3	0
Stolen Property	2	0	0	0
Weapon Law Violation	8	3	2	1
Total Group "A"	798	367	198	37

Total Offenses - 5 year trend



Total Arrests - 5 year trend



	Arrests	
Group "B" Arrests	Adult	Juvenile
Bad Checks	0	0
Curfew/Vagrancy	2	3
Disorderly Conduct	14	1
DUI	71	2
Drunkenness	0	0
Family Offense-nonviolent	0	0
Liquor Law Violation	34	21
Peeping Tom	0	0
Runaways	0	24
Trespass	7	1
All Other Offenses	136	17
Total Group "B"	264	69

Agency/County Information

page 145

Agency 2012 Crime Report

Elmore County Sheriff

Population: County:

12,590 Elmore

Offense Overview

 Offense total 	249
% change from 2011	33.2
• # of cleared offenses	81
 Percent cleared 	32.5

- Group "A" Crime Rate per 100,000 population 1977.8
- Summary based reporting crime rate per 100,000 population is calculated for other state crime comparisons only.
 849.9

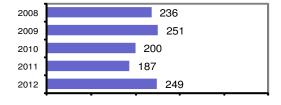
Arrest Overview

 Arrest total 	120
% change from 2011	31.9
 Adult arrest total 	116
 Juvenile arrest total 	4

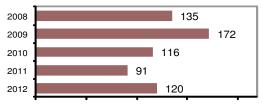
• Arrest Rate per 100,000 population 953.1

	Offenses		Arre	ests
Group "A" Offenses	# Reported	# Cleared	Adult	Juvenile
Murder	0	0	0	0
Negligent Manslaughter	0	0	0	0
Forcible Rape	0	0	0	0
Robbery	0	0	0	0
Aggravated Assault	11	7	3	1
Burglary	22	1	0	0
Larceny	68	3	1	1
Motor Vehicle Theft	5	0	0	0
Arson	1	0	0	0
Simple Assault	27	18	12	0
Intimidation	15	8	3	0
Bribery	0	0	0	0
Counterfeiting/Forgery	1	0	0	0
Vandalism	24	5	1	0
Drug/Narcotics	29	22	23	0
Drug Equipment	24	15	6	0
Embezzlement	0	0	0	0
Extortion/Blackmail	0	0	0	0
Fraud	12	0	0	0
Gambling	0	0	0	0
Kidnapping	0	0	0	0
Pornography	1	0	0	0
Prostitution	0	0	0	0
Forcible Sodomy	0	0	0	0
Sexual Assault w/Object	0	0	0	0
Forcible Fondling	3	0	0	0
Incest	0	0	0	0
Statutory Rape	2	0	0	0
Stolen Property	1	0	0	0
Weapon Law Violation	3	2	1	0
Total Group "A"	249	81	50	2

Total Offenses - 5 year trend



Total Arrests - 5 year trend



	Arrests	
Group "B" Arrests	Adult	Juvenile
Bad Checks	0	0
Curfew/Vagrancy	0	0
Disorderly Conduct	1	0
DUI	36	0
Drunkenness	0	0
Family Offense-nonviolent	0	0
Liquor Law Violation	1	0
Peeping Tom	0	0
Runaways	0	1
Trespass	1	0
All Other Offenses	27	1
Total Group "B"	66	2

Agency/County Information

page 146

Agency 2012 Crime Report

Elmore County Total

Population: 26,525 County: Elmore

Offense Overview

 Offense total 	1,047
% change from 2011	-1.0
# of cleared offenses	448
 Percent cleared 	42.8

- Group "A" Crime Rate per 100,000 population 3947.2
- Summary based reporting crime rate per 100,000 population is calculated for other state crime comparisons only. 1462.8

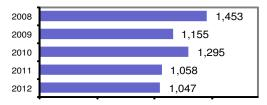
Arrest Overview

 Arrest total 	688
% change from 2011	0.3
 Adult arrest total 	578
 Juvenile arrest total 	110

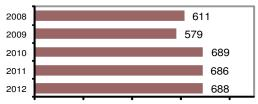
Arrest Rate per 100,000 population 2593.8

	Offenses		Arre	ests
Group "A" Offenses	# Reported	# Cleared	Adult	Juvenile
Murder	0	0	0	0
Negligent Manslaughter	0	0	0	0
Forcible Rape	7	1	0	0
Robbery	3	1	2	0
Aggravated Assault	54	44	20	3
Burglary	57	9	10	7
Larceny	246	50	40	6
Motor Vehicle Theft	11	1	1	0
Arson	10	1	0	0
Simple Assault	268	186	91	9
Intimidation	26	9	3	0
Bribery	0	0	0	0
Counterfeiting/Forgery	2	0	0	0
Vandalism	121	16	5	1
Drug/Narcotics	73	55	50	6
Drug Equipment	58	46	15	3
Embezzlement	1	1	0	0
Extortion/Blackmail	0	0	0	0
Fraud	63	5	3	1
Gambling	0	0	0	0
Kidnapping	2	1	0	0
Pornography	3	0	0	0
Prostitution	0	0	0	0
Forcible Sodomy	0	0	0	0
Sexual Assault w/Object	0	0	0	0
Forcible Fondling	23	15	2	2
Incest	0	0	0	0
Statutory Rape	5	2	3	0
Stolen Property	3	0	0	0
Weapon Law Violation	11	5	3	1
Total Group "A"	1,047	448	248	39

Total Offenses - 5 year trend



Total Arrests - 5 year trend



	Arrests		
Group "B" Arrests	Adult	Juvenile	
Bad Checks	0	0	
Curfew/Vagrancy	2	3	
Disorderly Conduct	15	1	
DUI	107	2	
Drunkenness	0	0	
Family Offense-nonviolent	0	0	
Liquor Law Violation	35	21	
Peeping Tom	0	0	
Runaways	0	25	
Trespass	8	1	
All Other Offenses	163	18	
Total Group "B"	330	71	

Agency/County Information

page 147

2012 Crime In Idaho