Gooding Police Department

Population: 3,593 County: Gooding

Offense	Overview
---------	----------

 Offense total 	192
% change from 2011	12.9
# of cleared offenses	138
 Percent cleared 	71.9

- Group "A" Crime Rate per 100,000 population 5343.7
- Summary based reporting crime rate per 100,000 population is calculated for other state crime comparisons only. 2115.2

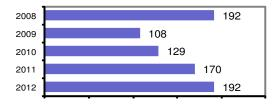
Arrest Overview

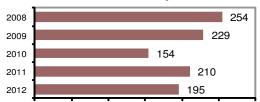
 Arrest total 	195
% change from 2011	-7.1
 Adult arrest total 	159
 Juvenile arrest total 	36

Arrest Rate per 100,000 population 5427.2

	Offenses		Arre	ests
Group "A" Offenses	# Reported	# Cleared	Adult	Juvenile
Murder	0	0	0	0
Negligent Manslaughter	0	0	0	0
Forcible Rape	1	1	1	0
Robbery	1	1	1	0
Aggravated Assault	8	8	7	0
Burglary	14	9	5	2
Larceny	46	30	13	9
Motor Vehicle Theft	4	4	1	4
Arson	2	1	0	1
Simple Assault	43	37	28	1
Intimidation	2	1	1	0
Bribery	0	0	0	0
Counterfeiting/Forgery	2	1	1	0
Vandalism	39	18	5	6
Drug/Narcotics	12	12	11	1
Drug Equipment	9	9	5	1
Embezzlement	0	0	0	0
Extortion/Blackmail	0	0	0	0
Fraud	3	2	1	0
Gambling	0	0	0	0
Kidnapping	1	1	0	0
Pornography	0	0	0	0
Prostitution	0	0	0	0
Forcible Sodomy	0	0	0	0
Sexual Assault w/Object	0	0	0	0
Forcible Fondling	3	1	0	1
Incest	0	0	0	0
Statutory Rape	0	0	0	0
Stolen Property	1	1	0	0
Weapon Law Violation	1	1	0	0
Total Group "A"	192	138	80	26

Total Offenses - 5 year trend





	Arrests	
Group "B" Arrests	Adult	Juvenile
Bad Checks	4	0
Curfew/Vagrancy	0	2
Disorderly Conduct	8	2
DUI	33	0
Drunkenness	0	0
Family Offense-nonviolent	0	0
Liquor Law Violation	10	3
Peeping Tom	0	0
Runaways	0	0
Trespass	4	0
All Other Offenses	20	3
Total Group "B"	79	10

Hagerman Police Department

Population: 879 County: Gooding

Offense Overview

 Offense total 	20
% change from 2011	25.0
• # of cleared offenses	3
 Percent cleared 	15.0

- Group "A" Crime Rate per 100,000 population 2275.3
- Summary based reporting crime rate per 100,000 population is calculated for other state crime comparisons only. 1023.9

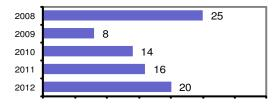
Arrest Overview

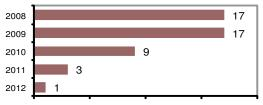
 Arrest total 	1
% change from 2011	-66.7
 Adult arrest total 	1
 Juvenile arrest total 	0

Arrest Rate per 100,000 population 113.8

	Offenses		Arre	ests
Group "A" Offenses	# Reported	# Cleared	Adult	Juvenile
Murder	0	0	0	0
Negligent Manslaughter	0	0	0	0
Forcible Rape	0	0	0	0
Robbery	0	0	0	0
Aggravated Assault	2	0	0	0
Burglary	1	0	0	0
Larceny	5	0	0	0
Motor Vehicle Theft	1	0	0	0
Arson	0	0	0	0
Simple Assault	2	0	0	0
Intimidation	0	0	0	0
Bribery	0	0	0	0
Counterfeiting/Forgery	0	0	0	0
Vandalism	4	0	0	0
Drug/Narcotics	2	2	1	0
Drug Equipment	1	1	0	0
Embezzlement	0	0	0	0
Extortion/Blackmail	0	0	0	0
Fraud	1	0	0	0
Gambling	0	0	0	0
Kidnapping	0	0	0	0
Pornography	0	0	0	0
Prostitution	0	0	0	0
Forcible Sodomy	0	0	0	0
Sexual Assault w/Object	0	0	0	0
Forcible Fondling	0	0	0	0
Incest	0	0	0	0
Statutory Rape	0	0	0	0
Stolen Property	1	0	0	0
Weapon Law Violation	0	0	0	0
Total Group "A"	20	3	1	0

Total Offenses - 5 year trend





	Arrests	
Group "B" Arrests	Adult	Juvenile
Bad Checks	0	0
Curfew/Vagrancy	0	0
Disorderly Conduct	0	0
DUI	0	0
Drunkenness	0	0
Family Offense-nonviolent	0	0
Liquor Law Violation	0	0
Peeping Tom	0	0
Runaways	0	0
Trespass	0	0
All Other Offenses	0	0
Total Group "B"	0	0

Wendell Police Department

Population: 2,803 County: Gooding

~		_		
()tte	ense	· ()v	ervi	ew

Oriense total	111
% change from 2011	-9.8
# of cleared offenses	42
 Percent cleared 	37.8

- Group "A" Crime Rate per 100,000 population 3960.0
- Summary based reporting crime rate per 100,000 population is calculated for other state crime comparisons only. 2069.2

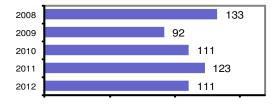
Arrest Overview

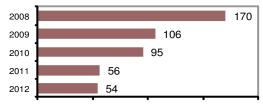
 Arrest total 	54
% change from 2011	-3.6
 Adult arrest total 	45
 Juvenile arrest total 	9

Arrest Rate per 100,000 population 1926.5

		nses	Arre	ests
Group "A" Offenses	# Reported	# Cleared	Adult	Juvenile
Murder	0	0	0	0
Negligent Manslaughter	0	0	0	0
Forcible Rape	0	0	0	0
Robbery	0	0	0	0
Aggravated Assault	4	4	2	0
Burglary	20	9	9	0
Larceny	32	9	2	1
Motor Vehicle Theft	2	0	0	0
Arson	0	0	0	0
Simple Assault	13	7	1	1
Intimidation	0	0	0	0
Bribery	0	0	0	0
Counterfeiting/Forgery	0	0	0	0
Vandalism	14	1	0	0
Drug/Narcotics	5	5	6	0
Drug Equipment	5	4	0	0
Embezzlement	0	0	0	0
Extortion/Blackmail	0	0	0	0
Fraud	8	2	0	0
Gambling	0	0	0	0
Kidnapping	2	0	0	0
Pornography	0	0	0	0
Prostitution	0	0	0	0
Forcible Sodomy	0	0	0	0
Sexual Assault w/Object	0	0	0	0
Forcible Fondling	5	1	1	0
Incest	0	0	0	0
Statutory Rape	0	0	0	0
Stolen Property	1	0	0	0
Weapon Law Violation	0	0	0	0
Total Group "A"	111	42	21	2

Total Offenses - 5 year trend





	Arrests	
Group "B" Arrests	Adult	Juvenile
Bad Checks	0	0
Curfew/Vagrancy	0	0
Disorderly Conduct	1	0
DUI	7	0
Drunkenness	0	0
Family Offense-nonviolent	0	0
Liquor Law Violation	0	0
Peeping Tom	0	0
Runaways	0	0
Trespass	1	0
All Other Offenses	15	7
Total Group "B"	24	7

Gooding County Sheriff

Population: County: 8,305 Gooding

Offense Overview

• Oliense lotai	103
% change from 2011	-16.8
# of cleared offenses	49
 Percent cleared 	30.1

- Group "A" Crime Rate per 100,000 population 1962.7
- Summary based reporting crime rate per 100,000 population is calculated for other state crime comparisons only.

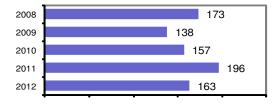
Arrest Overview

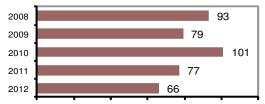
 Arrest total 	66
% change from 2011	-14.3
 Adult arrest total 	54
 Juvenile arrest total 	12

Arrest Rate per 100,000 population 794.7

	Offe	nses	Arre	ests
Group "A" Offenses	# Reported	# Cleared	Adult	Juvenile
Murder	0	0	0	0
Negligent Manslaughter	0	0	0	0
Forcible Rape	4	2	0	1
Robbery	0	0	0	0
Aggravated Assault	10	5	2	0
Burglary	24	0	0	0
Larceny	28	5	4	1
Motor Vehicle Theft	5	0	0	0
Arson	1	0	0	0
Simple Assault	26	15	9	0
Intimidation	5	0	0	0
Bribery	0	0	0	0
Counterfeiting/Forgery	0	0	0	0
Vandalism	12	0	0	0
Drug/Narcotics	18	7	8	0
Drug Equipment	9	4	1	0
Embezzlement	0	0	0	0
Extortion/Blackmail	0	0	0	0
Fraud	4	1	2	0
Gambling	0	0	0	0
Kidnapping	2	2	1	0
Pornography	0	0	0	0
Prostitution	0	0	0	0
Forcible Sodomy	0	0	0	0
Sexual Assault w/Object	1	1	1	0
Forcible Fondling	11	7	2	3
Incest	0	0	0	0
Statutory Rape	0	0	0	0
Stolen Property	1	0	0	0
Weapon Law Violation	2	0	0	0
Total Group "A"	163	49	30	5

Total Offenses - 5 year trend





	Arrests	
0 11011 4 .		
Group "B" Arrests	Adult	Juvenile
Bad Checks	0	0
Curfew/Vagrancy	1	0
Disorderly Conduct	0	0
DUI	8	0
Drunkenness	0	0
Family Offense-nonviolent	0	0
Liquor Law Violation	3	5
Peeping Tom	0	0
Runaways	0	0
Trespass	0	0
All Other Offenses	12	2
Total Group "B"	24	7

Gooding County Total

Population: 15,580 County: Gooding

Offense Overview

• Oliense total	486
% change from 2011	-3.8
# of cleared offenses	232
 Percent cleared 	47.7

- Group "A" Crime Rate per 100,000 population 3119.4
- Summary based reporting crime rate per 100,000 population is calculated for other state crime comparisons only.

Arrest Overview

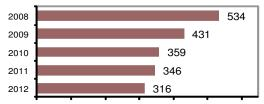
 Arrest total 	316
% change from 2011	-8.7
 Adult arrest total 	259
 Juvenile arrest total 	57
· · · · · · · · · · · · · · · · · · ·	•

Arrest Rate per 100,000 population 2028.2

	Offenses		Arrests	
Group "A" Offenses	# Reported	# Cleared	Adult	Juvenile
Murder	0	0	0	0
Negligent Manslaughter	0	0	0	0
Forcible Rape	5	3	1	1
Robbery	1	1	1	0
Aggravated Assault	24	17	11	0
Burglary	59	18	14	2
Larceny	111	44	19	11
Motor Vehicle Theft	12	4	1	4
Arson	3	1	0	1
Simple Assault	84	59	38	2
Intimidation	7	1	1	0
Bribery	0	0	0	0
Counterfeiting/Forgery	2	1	1	0
Vandalism	69	19	5	6
Drug/Narcotics	37	26	26	1
Drug Equipment	24	18	6	1
Embezzlement	0	0	0	0
Extortion/Blackmail	0	0	0	0
Fraud	16	5	3	0
Gambling	0	0	0	0
Kidnapping	5	3	1	0
Pornography	0	0	0	0
Prostitution	0	0	0	0
Forcible Sodomy	0	0	0	0
Sexual Assault w/Object	1	1	1	0
Forcible Fondling	19	9	3	4
Incest	0	0	0	0
Statutory Rape	0	0	0	0
Stolen Property	4	1	0	0
Weapon Law Violation	3	1	0	0
Total Group "A"	486	232	132	33

Total Offenses - 5 year trend





	Arrests	
Group "B" Arrests	Adult	Juvenile
Bad Checks	4	0
Curfew/Vagrancy	1	2
Disorderly Conduct	9	2
DUI	48	0
Drunkenness	0	0
Family Offense-nonviolent	0	0
Liquor Law Violation	13	8
Peeping Tom	0	0
Runaways	0	0
Trespass	5	0
All Other Offenses	47	12
Total Group "B"	127	24

page 161