# Cottonwood Police Department

Population: County:

916 Idaho

#### Offense Overview

<ul> <li>Offense total</li> </ul>	20
<ul><li>% change from 2011</li></ul>	-31.0
<ul><li># of cleared offenses</li></ul>	3
<ul> <li>Percent cleared</li> </ul>	15.0

- Group "A" Crime Rate per 100,000 population 2183.4
- Summary based reporting crime rate per 100,000 population is calculated for other state crime comparisons only. 1200.9

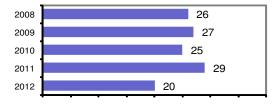
#### **Arrest Overview**

<ul> <li>Arrest total</li> </ul>	11
<ul><li>% change from 2011</li></ul>	-42.1
<ul> <li>Adult arrest total</li> </ul>	8
<ul> <li>Juvenile arrest total</li> </ul>	3

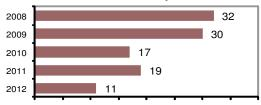
Arrest Rate per 100,000 population 1200.9

	Offe	nses	Arre	ests
Group "A" Offenses	# Reported	# Cleared	Adult	Juvenile
Murder	0	0	0	0
Negligent Manslaughter	0	0	0	0
Forcible Rape	0	0	0	0
Robbery	0	0	0	0
Aggravated Assault	0	0	0	0
Burglary	1	0	0	0
Larceny	10	0	0	0
Motor Vehicle Theft	0	0	0	0
Arson	0	0	0	0
Simple Assault	1	0	0	0
Intimidation	0	0	0	0
Bribery	0	0	0	0
Counterfeiting/Forgery	0	0	0	0
Vandalism	7	3	2	0
Drug/Narcotics	1	0	0	0
Drug Equipment	0	0	0	0
Embezzlement	0	0	0	0
Extortion/Blackmail	0	0	0	0
Fraud	0	0	0	0
Gambling	0	0	0	0
Kidnapping	0	0	0	0
Pornography	0	0	0	0
Prostitution	0	0	0	0
Forcible Sodomy	0	0	0	0
Sexual Assault w/Object	0	0	0	0
Forcible Fondling	0	0	0	0
Incest	0	0	0	0
Statutory Rape	0	0	0	0
Stolen Property	0	0	0	0
Weapon Law Violation	0	0	0	0
Total Group "A"	20	3	2	0

### Total Offenses - 5 year trend



#### Total Arrests - 5 year trend



	Arrests	
Group "B" Arrests	Adult	Juvenile
Bad Checks	0	0
Curfew/Vagrancy	0	0
Disorderly Conduct	0	0
DUI	1	0
Drunkenness	0	0
Family Offense-nonviolent	0	0
Liquor Law Violation	0	2
Peeping Tom	0	0
Runaways	0	0
Trespass	0	0
All Other Offenses	5	1
Total Group "B"	6	3

Agency/County Information

page 162

# Grangeville Police Department

Population: 3,202 County: Idaho

#### Offense Overview

<ul> <li>Offense total</li> </ul>	118
% change from 2011	18.0
• # of cleared offenses	38
<ul> <li>Percent cleared</li> </ul>	32.2

- Group "A" Crime Rate per 100,000 population 3685.2
- Summary based reporting crime rate per 100,000 population is calculated for other state crime comparisons only.

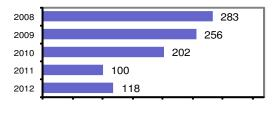
#### **Arrest Overview**

<ul> <li>Arrest total</li> </ul>	30
<ul><li>% change from 2011</li></ul>	-77.1
<ul> <li>Adult arrest total</li> </ul>	29
<ul> <li>Juvenile arrest total</li> </ul>	1

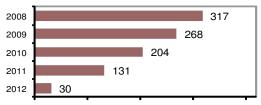
Arrest Rate per 100,000 population 936.9

	Offenses			ests
Group "A" Offenses	# Reported	# Cleared	Adult	Juvenile
Murder	0	0	0	0
Negligent Manslaughter	0	0	0	0
Forcible Rape	0	0	0	0
Robbery	0	0	0	0
Aggravated Assault	1	0	0	0
Burglary	15	2	2	0
Larceny	19	2	3	1
Motor Vehicle Theft	1	0	0	0
Arson	0	0	0	0
Simple Assault	35	25	14	0
Intimidation	3	2	1	0
Bribery	0	0	0	0
Counterfeiting/Forgery	1	0	0	0
Vandalism	27	2	0	0
Drug/Narcotics	0	0	0	0
Drug Equipment	3	2	2	0
Embezzlement	1	0	1	0
Extortion/Blackmail	0	0	0	0
Fraud	7	0	0	0
Gambling	0	0	0	0
Kidnapping	0	0	0	0
Pornography	0	0	0	0
Prostitution	0	0	0	0
Forcible Sodomy	0	0	0	0
Sexual Assault w/Object	0	0	0	0
Forcible Fondling	0	0	0	0
Incest	0	0	0	0
Statutory Rape	3	1	0	0
Stolen Property	1	1	0	0
Weapon Law Violation	1	1	0	0
Total Group "A"	118	38	23	1

### Total Offenses - 5 year trend



#### Total Arrests - 5 year trend



	Arrests	
Group "B" Arrests	Adult	Juvenile
Bad Checks	0	0
Curfew/Vagrancy	0	0
Disorderly Conduct	1	0
DUI	3	0
Drunkenness	0	0
Family Offense-nonviolent	0	0
Liquor Law Violation	0	0
Peeping Tom	0	0
Runaways	0	0
Trespass	0	0
All Other Offenses	2	0
Total Group "B"	6	0

# Idaho County Sheriff

265

Population: 12,439 County: Idaho

Offense Overview	
<ul> <li>Offense total</li> </ul>	

% change from 2011
# of cleared offenses
Percent cleared
55.5

• Group "A" Crime Rate per 100,000 population 2130.4

 Summary based reporting crime rate per 100,000 population is calculated for other state crime comparisons only.
 852.2


#### **Arrest Overview**

<ul> <li>Arrest total</li> </ul>	303
% change from 2011	-10.1
<ul> <li>Adult arrest total</li> </ul>	282
<ul> <li>Juvenile arrest total</li> </ul>	21

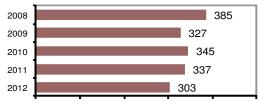
Arrest Rate per 100,000 population 2435.9

	Offenses		Arre	ests
Group "A" Offenses	# Reported	# Cleared	Adult	Juvenile
Murder	0	0	0	0
Negligent Manslaughter	0	0	0	0
Forcible Rape	0	0	0	0
Robbery	0	0	0	0
Aggravated Assault	21	20	17	0
Burglary	28	6	8	0
Larceny	51	8	5	4
Motor Vehicle Theft	5	0	0	0
Arson	1	0	0	0
Simple Assault	35	34	20	0
Intimidation	2	2	2	0
Bribery	0	0	0	0
Counterfeiting/Forgery	2	1	3	0
Vandalism	42	9	5	2
Drug/Narcotics	37	34	31	3
Drug Equipment	26	26	6	1
Embezzlement	0	0	0	0
Extortion/Blackmail	0	0	0	0
Fraud	9	3	3	0
Gambling	0	0	0	0
Kidnapping	1	1	0	0
Pornography	0	0	0	0
Prostitution	0	0	0	0
Forcible Sodomy	0	0	0	0
Sexual Assault w/Object	0	0	0	0
Forcible Fondling	2	1	1	0
Incest	0	0	1	0
Statutory Rape	0	0	0	0
Stolen Property	0	0	1	0
Weapon Law Violation	3	2	3	0
Total Group "A"	265	147	106	10

### Total Offenses - 5 year trend



### Total Arrests - 5 year trend



	Arrests	
Group "B" Arrests	Adult	Juvenile
Bad Checks	1	0
Curfew/Vagrancy	0	0
Disorderly Conduct	8	0
DUI	58	1
Drunkenness	0	0
Family Offense-nonviolent	0	0
Liquor Law Violation	17	9
Peeping Tom	0	0
Runaways	0	0
Trespass	2	0
All Other Offenses	90	1
Total Group "B"	176	11

# Idaho County Total

Population: 16,557 County: Idaho

Offense Overview	
<ul> <li>Offense total</li> </ul>	403
<ul><li>% change from 2011</li></ul>	-4.5
<ul><li># of cleared offenses</li></ul>	188
<ul> <li>Percent cleared</li> </ul>	46.7
Group "A" Crime Rate per 100,000 population	2434.0
Summary based reporting	ıa

•	Summary based reporting	
	crime rate per 100,000	
	population is calculated	
	for other state crime	
	comparisons only.	924.1

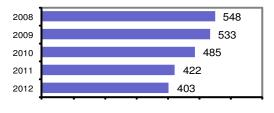
### **Arrest Overview**

344
-29.4
319
25

Arrest Rate per 100,000 population 2077.7

	Offenses		Arrests	
Group "A" Offenses	# Reported	# Cleared	Adult	Juvenile
Murder	0	0	0	0
Negligent Manslaughter	0	0	0	0
Forcible Rape	0	0	0	0
Robbery	0	0	0	0
Aggravated Assault	22	20	17	0
Burglary	44	8	10	0
Larceny	80	10	8	5
Motor Vehicle Theft	6	0	0	0
Arson	1	0	0	0
Simple Assault	71	59	34	0
Intimidation	5	4	3	0
Bribery	0	0	0	0
Counterfeiting/Forgery	3	1	3	0
Vandalism	76	14	7	2
Drug/Narcotics	38	34	31	3
Drug Equipment	29	28	8	1
Embezzlement	1	0	1	0
Extortion/Blackmail	0	0	0	0
Fraud	16	3	3	0
Gambling	0	0	0	0
Kidnapping	1	1	0	0
Pornography	0	0	0	0
Prostitution	0	0	0	0
Forcible Sodomy	0	0	0	0
Sexual Assault w/Object	0	0	0	0
Forcible Fondling	2	1	1	0
Incest	0	0	1	0
Statutory Rape	3	1	0	0
Stolen Property	1	1	1	0
Weapon Law Violation	4	3	3	0
Total Group "A"	403	188	131	11

### Total Offenses - 5 year trend



rotal Arrests - 5 year trend			
2008	734		
2009	625		
2010	566		
2011	487		
2012	344		

	Arrests	
Group "B" Arrests	Adult	Juvenile
Bad Checks	1	0
Curfew/Vagrancy	0	0
Disorderly Conduct	9	0
DUI	62	1
Drunkenness	0	0
Family Offense-nonviolent	0	0
Liquor Law Violation	17	11
Peeping Tom	0	0
Runaways	0	0
Trespass	2	0
All Other Offenses	97	2
Total Group "B"	188	14

Agency/County Information

page 165