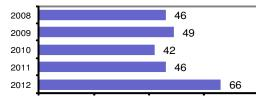
# Heyburn Police Department

Population: 3,121 County: Minidoka

| •  |        |                         |            |           | -       |          |
|--|--------|-------------------------|------------|-----------|---------|----------|
|  |        |                         | Offenses   |           | Arrests |          |
|  |        | Group "A" Offenses      | # Reported | # Cleared | Adult   | Juvenile |
|  |        | Murder                  | 0          | 0         | 0       | 0        |
| Offense Overview                           |        | Negligent Manslaughter  | 0          | 0         | 0       | 0        |
| <ul> <li>Offense total</li> </ul>          | 66     | Forcible Rape           | 1          | 1         | 1       | 0        |
| <ul> <li>% change from 2011</li> </ul>     | 43.5   | Robbery                 | 0          | 0         | 0       | 0        |
| <ul> <li># of cleared offenses</li> </ul>  | 27     | Aggravated Assault      | 2          | 2         | 2       | 0        |
| <ul> <li>Percent cleared</li> </ul>        | 40.9   | Burglary                | 19         | 2         | 2       | 0        |
|  |        | Larceny                 | 16         | 1         | 1       | 0        |
| <ul> <li>Group "A" Crime Rate</li> </ul>   |        | Motor Vehicle Theft     | 2          | 0         | 0       | 0        |
| per 100,000 population                     | 2114.7 | Arson                   | 3          | 1         | 0       | 1        |
|  |        | Simple Assault          | 13         | 12        | 13      | 1        |
| <ul> <li>Summary based reportir</li> </ul> | ng     | Intimidation            | 0          | 0         | 0       | 0        |
| crime rate per 100,000                     |        | Bribery                 | 0          | 0         | 0       | 0        |
| population is calculated                   |        | Counterfeiting/Forgery  | 0          | 0         | 0       | 0        |
| for other state crime                      |        | Vandalism               | 2          | 1         | 1       | 0        |
| comparisons only.                          | 1377.8 | Drug/Narcotics          | 5          | 5         | 4       | 3        |
|  |        | Drug Equipment          | 1          | 1         | 1       | 0        |
|  |        | Embezzlement            | 0          | 0         | 0       | 0        |
|  |        | Extortion/Blackmail     | 0          | 0         | 0       | 0        |
| Arrest Overview                            |        | Fraud                   | 1          | 0         | 0       | 0        |
| <ul> <li>Arrest total</li> </ul>           | 73     | Gambling                | 0          | 0         | 0       | 0        |
| <ul> <li>% change from 2011</li> </ul>     | 17.7   | Kidnapping              | 0          | 0         | 0       | 0        |
| <ul> <li>Adult arrest total</li> </ul>     | 65     | Pornography             | 0          | 0         | 0       | 0        |
| <ul> <li>Juvenile arrest total</li> </ul>  | 8      | Prostitution            | 0          | 0         | 0       | 0        |
|  |        | Forcible Sodomy         | 0          | 0         | 0       | 0        |
| <ul> <li>Arrest Rate per</li> </ul>        |        | Sexual Assault w/Object | 0          | 0         | 0       | 0        |
| 100,000 population                         | 2339.0 | Forcible Fondling       | 0          | 0         | 0       | 0        |
|  |        | Incest                  | 0          | 0         | 0       | 0        |
|  |        | Statutory Rape          | 0          | 0         | 0       | 0        |
|  |        | Stolen Property         | 0          | 0         | 0       | 0        |
|  |        | Weapon Law Violation    | 1          | 1         | 1       | 0        |
|  |        | Total Group "A"         | 66         | 27        | 26      | 5        |
|  |        | -                       |            |           |         |          |

#### Total Offenses - 5 year trend



Total Arrests - 5 year trend



Agency/County Information

|                           | Arrests |          |  |
|---------------------------|---------|----------|--|
| Group "B" Arrests         | Adult   | Juvenile |  |
| Bad Checks                | 1       | 0        |  |
| Curfew/Vagrancy           | 0       | 0        |  |
| Disorderly Conduct        | 0       | 0        |  |
| DUI                       | 17      | 0        |  |
| Drunkenness               | 0       | 0        |  |
| Family Offense-nonviolent | 2       | 0        |  |
| Liquor Law Violation      | 0       | 1        |  |
| Peeping Tom               | 0       | 0        |  |
| Runaways                  | 0       | 0        |  |
| Trespass                  | 0       | 0        |  |
| All Other Offenses        | 19      | 2        |  |
| Total Group "B"           | 39      | 3        |  |

| <b>Rupert Police</b>                        | Depar  | tment                   |            |           | lation: | 5,616<br>Minidoka |
|---|--------|-------------------------|------------|-----------|---------|-------------------|
| Ruperti onec                                | Бсра   | unem                    |            | Col       | unty:   | Minidoka          |
|   |        |                         |            | nses      | Arre    | ests              |
|   |        | Group "A" Offenses      | # Reported | # Cleared | Adult   | Juvenile          |
|   |        | Murder                  | 0          | 0         | 0       | 0                 |
| Offense Overview                            |        | Negligent Manslaughter  | 0          | 0         | 0       | 0                 |
| <ul> <li>Offense total</li> </ul>           | 273    | Forcible Rape           | 4          | 3         | 0       | 0                 |
| <ul> <li>% change from 2011</li> </ul>      | 1.9    | Robbery                 | 2          | 1         | 1       | 0                 |
| <ul> <li># of cleared offenses</li> </ul>   | 134    | Aggravated Assault      | 1          | 0         | 0       | 0                 |
| <ul> <li>Percent cleared</li> </ul>         | 49.1   | Burglary                | 21         | 5         | 3       | 0                 |
|   |        | Larceny                 | 82         | 28        | 16      | 12                |
| <ul> <li>Group "A" Crime Rate</li> </ul>    |        | Motor Vehicle Theft     | 7          | 2         | 2       | 0                 |
| per 100,000 population                      | 4861.1 | Arson                   | 0          | 0         | 0       | 0                 |
|   |        | Simple Assault          | 51         | 44        | 25      | 4                 |
| <ul> <li>Summary based reporting</li> </ul> | ıg     | Intimidation            | 0          | 0         | 0       | 0                 |
| crime rate per 100,000                      |        | Bribery                 | 0          | 0         | 0       | 0                 |
| population is calculated                    |        | Counterfeiting/Forgery  | 7          | 2         | 1       | 0                 |
| for other state crime                       |        | Vandalism               | 43         | 7         | 4       | 2                 |
| comparisons only.                           | 2083.3 | Drug/Narcotics          | 17         | 17        | 11      | 0                 |
|   |        | Drug Equipment          | 18         | 18        | 3       | 2                 |
|   |        | Embezzlement            | 1          | 1         | 0       | 0                 |
|   |        | Extortion/Blackmail     | 0          | 0         | 0       | 0                 |
| Arrest Overview                             |        | Fraud                   | 10         | 1         | 0       | 0                 |
| <ul> <li>Arrest total</li> </ul>            | 287    | Gambling                | 0          | 0         | 0       | 0                 |
| <ul> <li>% change from 2011</li> </ul>      | 13.0   | Kidnapping              | 0          | 0         | 0       | 0                 |
| <ul> <li>Adult arrest total</li> </ul>      | 243    | Pornography             | 0          | 0         | 0       | 0                 |
| <ul> <li>Juvenile arrest total</li> </ul>   | 44     | Prostitution            | 0          | 0         | 0       | 0                 |
|   |        | Forcible Sodomy         | 0          | 0         | 0       | 0                 |
| <ul> <li>Arrest Rate per</li> </ul>         |        | Sexual Assault w/Object | 0          | 0         | 0       | 0                 |
| 100,000 population                          | 5110.4 | Forcible Fondling       | 3          | 2         | 1       | 0                 |
|   |        | Incest                  | 1          | 0         | 0       | 0                 |
|   |        | Statutory Rape          | 0          | 0         | 0       | 0                 |
|   |        | Stolen Property         | 1          | 0         | 0       | 0                 |
|   |        | Weapon Law Violation    | 4          | 3         | 1       | 0                 |
|   |        | Total Group "A"         | 273        | 134       | 68      | 20                |

#### Total Offenses - 5 year trend



Total Arrests - 5 year trend




Agency/County Information

|                           | Arrests |          |  |
|---------------------------|---------|----------|--|
| Group "B" Arrests         | Adult   | Juvenile |  |
| Bad Checks                | 0       | 0        |  |
| Curfew/Vagrancy           | 0       | 0        |  |
| Disorderly Conduct        | 0       | 0        |  |
| DUI                       | 49      | 2        |  |
| Drunkenness               | 3       | 5        |  |
| Family Offense-nonviolent | 0       | 0        |  |
| Liquor Law Violation      | 22      | 6        |  |
| Peeping Tom               | 0       | 0        |  |
| Runaways                  | 0       | 1        |  |
| Trespass                  | 0       | 0        |  |
| All Other Offenses        | 101     | 10       |  |
| Total Group "B"           | 175     | 24       |  |

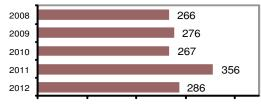
page 194

| Minidoka County Sheriff                    |        |                         |            |           | lation:  | 11,555   |
|--|--------|-------------------------|------------|-----------|----------|----------|
| Miningona County Sherm                     |        |                         | Cou        | unty:     | Minidoka |          |
|  |        |                         | Offenses   |           | Arrests  |          |
|  |        | Group "A" Offenses      | # Reported | # Cleared | Adult    | Juvenile |
|  |        | Murder                  | 0          | 0         | 0        | 0        |
| Offense Overview                           |        | Negligent Manslaughter  | 0          | 0         | 0        | 0        |
| <ul> <li>Offense total</li> </ul>          | 424    | Forcible Rape           | 5          | 1         | 0        | 0        |
| <ul> <li>% change from 2011</li> </ul>     | 3.9    | Robbery                 | 1          | 0         | 0        | 0        |
| <ul> <li># of cleared offenses</li> </ul>  | 173    | Aggravated Assault      | 8          | 7         | 3        | 1        |
| <ul> <li>Percent cleared</li> </ul>        | 40.8   | Burglary                | 59         | 12        | 11       | 3        |
|  |        | Larceny                 | 126        | 33        | 12       | 12       |
| <ul> <li>Group "A" Crime Rate</li> </ul>   |        | Motor Vehicle Theft     | 22         | 6         | 4        | 3        |
| per 100,000 population                     | 3669.4 | Arson                   | 2          | 0         | 0        | 0        |
|  |        | Simple Assault          | 66         | 52        | 19       | 11       |
| <ul> <li>Summary based reportir</li> </ul> | ng     | Intimidation            | 1          | 0         | 0        | 0        |
| crime rate per 100,000                     |        | Bribery                 | 0          | 0         | 0        | 0        |
| population is calculated                   |        | Counterfeiting/Forgery  | 7          | 3         | 3        | 0        |
| for other state crime                      |        | Vandalism               | 43         | 8         | 4        | 0        |
| comparisons only.                          | 1929.9 | Drug/Narcotics          | 26         | 23        | 23       | 3        |
|  |        | Drug Equipment          | 11         | 10        | 3        | 0        |
|  |        | Embezzlement            | 1          | 1         | 0        | 0        |
|  |        | Extortion/Blackmail     | 0          | 0         | 0        | 0        |
| Arrest Overview                            |        | Fraud                   | 20         | 7         | 3        | 0        |
| <ul> <li>Arrest total</li> </ul>           | 286    | Gambling                | 0          | 0         | 0        | 0        |
| <ul> <li>% change from 2011</li> </ul>     | -19.7  | Kidnapping              | 0          | 0         | 0        | 0        |
| <ul> <li>Adult arrest total</li> </ul>     | 177    | Pornography             | 2          | 0         | 1        | 0        |
| <ul> <li>Juvenile arrest total</li> </ul>  | 109    | Prostitution            | 0          | 0         | 0        | 0        |
|  |        | Forcible Sodomy         | 0          | 0         | 0        | 0        |
| <ul> <li>Arrest Rate per</li> </ul>        |        | Sexual Assault w/Object | 0          | 0         | 0        | 0        |
| 100,000 population                         | 2475.1 | Forcible Fondling       | 13         | 6         | 0        | 2        |
|  |        | Incest                  | 4          | 0         | 1        | 1        |
|  |        | Statutory Rape          | 0          | 0         | 0        | 0        |
|  |        | Stolen Property         | 3          | 0         | 0        | 0        |
|  |        | Weapon Law Violation    | 4          | 4         | 0        | 1        |
|  |        | Total Group "A"         | 424        | 173       | 87       | 37       |

#### Total Offenses - 5 year trend



Total Arrests - 5 year trend

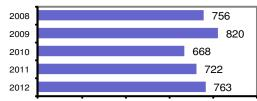


Agency/County Information

|                           | Arrests |          |  |
|---------------------------|---------|----------|--|
| Group "B" Arrests         | Adult   | Juvenile |  |
| Bad Checks                | 1       | 0        |  |
| Curfew/Vagrancy           | 0       | 0        |  |
| Disorderly Conduct        | 0       | 0        |  |
| DUI                       | 23      | 1        |  |
| Drunkenness               | 3       | 1        |  |
| Family Offense-nonviolent | 1       | 0        |  |
| Liquor Law Violation      | 4       | 9        |  |
| Peeping Tom               | 0       | 0        |  |
| Runaways                  | 0       | 4        |  |
| Trespass                  | 4       | 0        |  |
| All Other Offenses        | 54      | 57       |  |
| Total Group "B"           | 90      | 72       |  |

|  |          | -                       |            | Popu      | lation: | 20,292   |
|--|----------|-------------------------|------------|-----------|---------|----------|
| Minidoka Cou                               | inty T`c | otal                    |            | Οοι       | inty:   | Minidoka |
|  |          |                         | Offe       | nses      | Arre    | ests     |
|  |          | Group "A" Offenses      | # Reported | # Cleared | Adult   | Juvenile |
|  |          | Murder                  | 0          | 0         | 0       | 0        |
| Offense Overview                           |          | Negligent Manslaughter  | 0          | 0         | 0       | 0        |
| <ul> <li>Offense total</li> </ul>          | 763      | Forcible Rape           | 10         | 5         | 1       | 0        |
| <ul> <li>% change from 2011</li> </ul>     | 5.7      | Robbery                 | 3          | 1         | 1       | 0        |
| <ul> <li># of cleared offenses</li> </ul>  | 334      | Aggravated Assault      | 11         | 9         | 5       | 1        |
| <ul> <li>Percent cleared</li> </ul>        | 43.8     | Burglary                | 99         | 19        | 16      | 3        |
|  |          | Larceny                 | 224        | 62        | 29      | 24       |
| <ul> <li>Group "A" Crime Rate</li> </ul>   |          | Motor Vehicle Theft     | 31         | 8         | 6       | 3        |
| per 100,000 population                     | 3760.1   | Arson                   | 5          | 1         | 0       | 1        |
|  |          | Simple Assault          | 130        | 108       | 57      | 16       |
| <ul> <li>Summary based reportin</li> </ul> | g        | Intimidation            | 1          | 0         | 0       | 0        |
| crime rate per 100,000                     |          | Bribery                 | 0          | 0         | 0       | 0        |
| population is calculated                   |          | Counterfeiting/Forgery  | 14         | 5         | 4       | 0        |
| for other state crime                      |          | Vandalism               | 88         | 16        | 9       | 2        |
| comparisons only.                          | 1887.4   | Drug/Narcotics          | 48         | 45        | 38      |          |
|  |          | Drug Equipment          | 30         | 29        | 7       | 2        |
|  |          | Embezzlement            | 2          | 2         | 0       | 0        |
|  |          | Extortion/Blackmail     | 0          | 0         | 0       | 0        |
| Arrest Overview                            |          | Fraud                   | 31         | 8         | 3       | 0        |
| <ul> <li>Arrest total</li> </ul>           | 646      | Gambling                | 0          | 0         | 0       | 0        |
| <ul> <li>% change from 2011</li> </ul>     | -3.9     | Kidnapping              | 0          | 0         | 0       | 0        |
| <ul> <li>Adult arrest total</li> </ul>     | 485      | Pornography             | 2          | 0         | 1       | 0        |
| <ul> <li>Juvenile arrest total</li> </ul>  | 161      | Prostitution            | 0          | 0         | 0       | 0        |
|  |          | Forcible Sodomy         | 0          | 0         | 0       | 0        |
| <ul> <li>Arrest Rate per</li> </ul>        |          | Sexual Assault w/Object |            | 0         | 0       | 0        |
| 100,000 population                         | 3183.5   | Forcible Fondling       | 16         | 8         | 1       | 2        |
|  |          | Incest                  | 5          | 0         | 1       | 1        |
|  |          | Statutory Rape          | 0          | 0         | 0       | 0        |
|  |          | Stolen Property         | 4          | 0         | 0       | 0        |
|  |          | Weapon Law Violation    | 9          | 8         | 2       | 1        |
|  |          | Total Group "A"         | 763        | 334       | 181     | 62       |

#### Total Offenses - 5 year trend



Total Arrests - 5 year trend



Agency/County Information

|                           | Arrests |          |  |
|---------------------------|---------|----------|--|
| Group "B" Arrests         | Adult   | Juvenile |  |
| Bad Checks                | 2       | 0        |  |
| Curfew/Vagrancy           | 0       | 0        |  |
| Disorderly Conduct        | 0       | 0        |  |
| DUI                       | 89      | 3        |  |
| Drunkenness               | 6       | 6        |  |
| Family Offense-nonviolent | 3       | 0        |  |
| Liquor Law Violation      | 26      | 16       |  |
| Peeping Tom               | 0       | 0        |  |
| Runaways                  | 0       | 5        |  |
| Trespass                  | 4       | 0        |  |
| All Other Offenses        | 174     | 69       |  |
| Total Group "B"           | 304     | 99       |  |

2012 Crime In Idaho