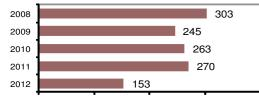
	_			Popul	ation:	4,715
Fruitland Polic	ce Dep	partment		Cou	inty:	Payette
			Offenses		Arrests	
		Group "A" Offenses	# Reported	# Cleared	Adult	Juvenile
		Murder	0	0	0	0
Offense Overview		Negligent Manslaughter	0	0	0	0
 Offense total 	213	Forcible Rape	0	0	0	0
 % change from 2011 	-38.3	Robbery	0	0	0	0
 # of cleared offenses 	72	Aggravated Assault	6	4	2	1
 Percent cleared 	33.8	Burglary	26	0	0	0
		Larceny	55	7	6	0
 Group "A" Crime Rate 		Motor Vehicle Theft	2	1	1	0
per 100,000 population	4517.5	Arson	2	0	0	0
		Simple Assault	26	19	14	0
 Summary based reportir 	וg	Intimidation	0	0	0	0
crime rate per 100,000		Bribery	0	0	0	0
population is calculated		Counterfeiting/Forgery	7	2	2	0
for other state crime		Vandalism	25	2	0	0
comparisons only.	1930.0	Drug/Narcotics	26	19	12	3
		Drug Equipment	19	16	6	3
		Embezzlement	0	0	0	0
		Extortion/Blackmail	0	0	0	0
Arrest Overview		Fraud	11	0	0	0
 Arrest total 	153	Gambling	0	0	0	0
 % change from 2011 	-43.3	Kidnapping	0	0	0	0
 Adult arrest total 	139	Pornography	0	0	0	0
 Juvenile arrest total 	14	Prostitution	0	0	0	0
		Forcible Sodomy	0	0	0	0
 Arrest Rate per 		Sexual Assault w/Object	0	0	0	0
100,000 population	3245.0	Forcible Fondling	0	0	0	0
		Incest	1	0	0	0
		Statutory Rape	1	0	0	0
		Stolen Property	3	1	1	0
		Weapon Law Violation	3	1	0	0
		Total Group "A"	213	72	44	7

Total Offenses - 5 year trend



Total Arrests - 5 year trend




Agency/County Information

	Arrests		
Group "B" Arrests	Adult	Juvenile	
Bad Checks	0	0	
Curfew/Vagrancy	0	0	
Disorderly Conduct	0	0	
DUI	30	1	
Drunkenness	5	0	
Family Offense-nonviolent	0	0	
Liquor Law Violation	7	5	
Peeping Tom	0	0	
Runaways	0	0	
Trespass	1	0	
All Other Offenses	52	1	
Total Group "B"	95	7	

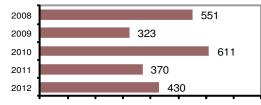
page 204

				0.00000000000			
				Popu	lation:	7,529	
Pavette Depart	ment o	of Public Safety			inty:	Payette	
				nses		Arrests	
		Group "A" Offenses	# Reported	# Cleared	Adult	Juvenile	
		Murder	0	0	0	0	
Offense Overview		Negligent Manslaughter	0	0	0	0	
 Offense total 	533	Forcible Rape	3	3	0	1	
 % change from 2011 	12.7	Robbery	0	0	0	0	
 # of cleared offenses 	222	Aggravated Assault	29	22	11	2	
 Percent cleared 	41.7	Burglary	43	8	3	5	
		Larceny	166	29	18	7	
 Group "A" Crime Rate 		Motor Vehicle Theft	4	1	0	0	
per 100,000 population	7079.3	Arson	3	0	0	0	
		Simple Assault	67	52	9	14	
 Summary based reportin 	g	Intimidation	1	1	0	0	
crime rate per 100,000		Bribery	0	0	0	0	
population is calculated		Counterfeiting/Forgery	6	1	1	0	
for other state crime		Vandalism	83	15	6	1	
comparisons only.	3293.9	Drug/Narcotics	45	35	40	4	
		Drug Equipment	46	43	16	2	
		Embezzlement	2	1	0	0	
		Extortion/Blackmail	0	0	0	0	
Arrest Overview		Fraud	20	4	1	0	
 Arrest total 	430	Gambling	0	0	0	0	
 % change from 2011 	16.2	Kidnapping	1	1	0	0	
 Adult arrest total 	367	Pornography	0	0	0	0	
 Juvenile arrest total 	63	Prostitution	0	0	0	0	
		Forcible Sodomy	1	0	0	0	
 Arrest Rate per 		Sexual Assault w/Object	0	0	0	0	
100,000 population	5711.2	Forcible Fondling	2	1	0	0	
		Incest	0	0	0	0	
		Statutory Rape	3	1	0	0	
		Stolen Property	3	1	0	0	
		Weapon Law Violation	5	3	1	0	
		Total Group "A"	533	222	106	36	

Total Offenses - 5 year trend



Total Arrests - 5 year trend



Agency/County Information

	Arrests		
Group "B" Arrests	Adult	Juvenile	
Bad Checks	0	0	
Curfew/Vagrancy	0	0	
Disorderly Conduct	0	0	
DUI	29	0	
Drunkenness	0	0	
Family Offense-nonviolent	20	0	
Liquor Law Violation	33	8	
Peeping Tom	0	0	
Runaways	0	3	
Trespass	0	0	
All Other Offenses	179	16	
Total Group "B"	261	27	

page 205

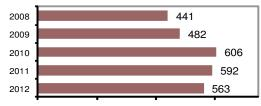
2012 Crime In Idaho

	01	·		Popu	lation:	10,533
Payette Count	y Sher	III		Col	inty:	Payette
			Offe	nses	Arre	ests
		Group "A" Offenses	# Reported	# Cleared	Adult	Juvenile
		Murder	0	0	0	0
Offense Overview		Negligent Manslaughter	0	0	0	0
 Offense total 	335	Forcible Rape	1	0	0	0
 % change from 2011 	-12.8	Robbery	0	0	0	0
 # of cleared offenses 	185	Aggravated Assault	17	17	11	1
 Percent cleared 	55.2	Burglary	45	6	6	1
		Larceny	76	13	4	2
 Group "A" Crime Rate 		Motor Vehicle Theft	9	2	0	1
per 100,000 population	3180.5	Arson	0	0	0	0
		Simple Assault	49	44	28	1
 Summary based reportin 	g	Intimidation	4	4	1	0
crime rate per 100,000		Bribery	0	0	0	0
population is calculated		Counterfeiting/Forgery	0	0	0	0
for other state crime		Vandalism	21	8	4	0
comparisons only.	1405.1	Drug/Narcotics	41	39	41	2
		Drug Equipment	33	32	6	1
		Embezzlement	0	0	0	0
		Extortion/Blackmail	0	0	0	0
Arrest Overview		Fraud	20	3	0	0
 Arrest total 	563	Gambling	0	0	0	0
 % change from 2011 	-4.9	Kidnapping	1	1	1	0
 Adult arrest total 	536	Pornography	1	0	0	0
 Juvenile arrest total 	27	Prostitution	1	1	0	0
		Forcible Sodomy	0	0	0	0
 Arrest Rate per 		Sexual Assault w/Object	0	0	0	0
100,000 population	5345.1	Forcible Fondling	3	2	0	0
		Incest	0	0	0	0
		Statutory Rape	0	0	0	0
		Stolen Property	3	3	3	1
		Weapon Law Violation	10	10	4	1
		Total Group "A"	335	185	109	11

Total Offenses - 5 year trend



Total Arrests - 5 year trend



Agency/County Information

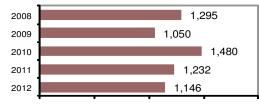
	Arrests		
Group "B" Arrests	Adult	Juvenile	
Bad Checks	0	0	
Curfew/Vagrancy	0	0	
Disorderly Conduct	7	0	
DUI	60	1	
Drunkenness	0	0	
Family Offense-nonviolent	0	0	
Liquor Law Violation	8	0	
Peeping Tom	0	0	
Runaways	0	0	
Trespass	3	0	
All Other Offenses	349	15	
Total Group "B"	427	16	

				Popu	lation:	22,777
Payette Count	y I otal			Coι	unty:	Payette
			Offe	enses	Arre	ests
		Group "A" Offenses	# Reported	# Cleared	Adult	Juvenile
		Murder	0	0	0	0
Offense Overview		Negligent Manslaughter	0	0	0	0
 Offense total 	1,081	Forcible Rape	4	3	0	1
 % change from 2011 	-10.1	Robbery	0	0	0	0
 # of cleared offenses 	479	Aggravated Assault	52	43	24	4
 Percent cleared 	44.3	Burglary	114	14	9	6
		Larceny	297	49	28	9
 Group "A" Crime Rate 		Motor Vehicle Theft	15	4	1	1
per 100,000 population	4746.0	Arson	5	0	0	0
		Simple Assault	142	115	51	15
 Summary based reporting 	g	Intimidation	5	5	1	0
crime rate per 100,000		Bribery	0	0	0	0
population is calculated		Counterfeiting/Forgery	13	3	3	0
for other state crime		Vandalism	129	25	10	1
comparisons only.	2138.1	Drug/Narcotics	112	93	93	9
		Drug Equipment	98	91	28	6
		Embezzlement	2	1	0	0
		Extortion/Blackmail	0	0	0	0
Arrest Overview		Fraud	51	7	1	0
 Arrest total 	1,146	Gambling	0	0	0	0
 % change from 2011 	-7.0	Kidnapping	2	2	1	0
 Adult arrest total 	1,042	Pornography	1	0	0	0
 Juvenile arrest total 	104	Prostitution	1	1	0	0
		Forcible Sodomy	1	0	0	0
 Arrest Rate per 		Sexual Assault w/Object		0	0	0
100,000 population	5031.4	Forcible Fondling	5	3	0	0
		Incest	1	0	0	0
		Statutory Rape	4	1	0	0
		Stolen Property	9	5	4	1
		Weapon Law Violation	18	14	5	1
		Total Group "A"	1,081	479	259	54

Total Offenses - 5 year trend



Total Arrests - 5 year trend



Agency/County Information

	Arrests		
Group "B" Arrests	Adult	Juvenile	
Bad Checks	0	0	
Curfew/Vagrancy	0	0	
Disorderly Conduct	7	0	
DUI	119	2	
Drunkenness	5	0	
Family Offense-nonviolent	20	0	
Liquor Law Violation	48	13	
Peeping Tom	0	0	
Runaways	0	3	
Trespass	4	0	
All Other Offenses	580	32	
Total Group "B"	783	50	

page 207

2012 Crime In Idaho