## Agency 2012 Crime Report

# American Falls Police Department

Population: County: 4,474 Power

#### Offense Overview

170
-21.3
93
54.7

- Group "A" Crime Rate per 100,000 population 3799.7
- Summary based reporting crime rate per 100,000 population is calculated for other state crime comparisons only. 1497.5

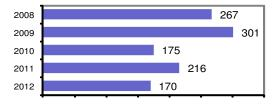
### **Arrest Overview**

<ul> <li>Arrest total</li> </ul>	194
<ul><li>% change from 2011</li></ul>	-1.0
<ul> <li>Adult arrest total</li> </ul>	174
<ul> <li>Juvenile arrest total</li> </ul>	20

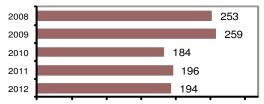
Arrest Rate per 100,000 population 4336.2

	Offenses		Arre	ests
Group "A" Offenses	# Reported	# Cleared	Adult	Juvenile
Murder	0	0	0	0
Negligent Manslaughter	0	0	0	0
Forcible Rape	1	1	1	0
Robbery	0	0	0	0
Aggravated Assault	5	4	4	0
Burglary	6	3	0	1
Larceny	49	15	8	0
Motor Vehicle Theft	6	2	0	3
Arson	0	0	0	0
Simple Assault	36	32	19	1
Intimidation	1	1	1	0
Bribery	0	0	0	0
Counterfeiting/Forgery	0	0	0	0
Vandalism	25	2	1	1
Drug/Narcotics	10	8	7	0
Drug Equipment	17	14	9	5
Embezzlement	0	0	0	0
Extortion/Blackmail	0	0	0	0
Fraud	5	3	2	0
Gambling	0	0	0	0
Kidnapping	0	0	0	0
Pornography	0	0	0	0
Prostitution	0	0	0	0
Forcible Sodomy	0	0	0	0
Sexual Assault w/Object	0	0	0	0
Forcible Fondling	7	7	4	0
Incest	0	0	0	0
Statutory Rape	0	0	0	0
Stolen Property	1	0	0	0
Weapon Law Violation	1	1	1	0
Total Group "A"	170	93	57	11

## Total Offenses - 5 year trend



### Total Arrests - 5 year trend



	Arrests		
Group "B" Arrests	Adult	Juvenile	
Bad Checks	3	0	
Curfew/Vagrancy	0	0	
Disorderly Conduct	0	0	
DUI	24	0	
Drunkenness	1	0	
Family Offense-nonviolent	0	0	
Liquor Law Violation	9	1	
Peeping Tom	0	0	
Runaways	0	2	
Trespass	1	0	
All Other Offenses	79	6	
Total Group "B"	117	9	

Agency/County Information

page 208

2012 Crime In Idaho

## Agency 2012 Crime Report

## Power County Sheriff

Population: County: 3,345 Power

#### Offense Overview

Offense total	89
<ul><li>% change from 2011</li></ul>	-23.9
<ul><li># of cleared offenses</li></ul>	27
<ul> <li>Percent cleared</li> </ul>	30.3

- Group "A" Crime Rate per 100,000 population 2660.7
- Summary based reporting crime rate per 100,000 population is calculated for other state crime comparisons only.

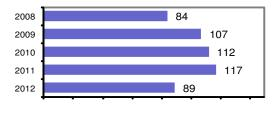
#### **Arrest Overview**

103
-45.5
97
6

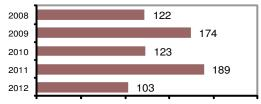
Arrest Rate per 100,000 population 3079.2

	Offenses		Arre	ests
Group "A" Offenses	# Reported	# Cleared	Adult	Juvenile
Murder	0	0	0	0
Negligent Manslaughter	0	0	0	0
Forcible Rape	0	0	0	0
Robbery	0	0	0	0
Aggravated Assault	4	4	1	1
Burglary	6	3	0	3
Larceny	36	3	1	0
Motor Vehicle Theft	0	0	0	0
Arson	0	0	0	0
Simple Assault	21	12	9	1
Intimidation	0	0	0	0
Bribery	0	0	0	0
Counterfeiting/Forgery	1	0	0	0
Vandalism	11	1	1	0
Drug/Narcotics	2	2	1	0
Drug Equipment	2	2	0	0
Embezzlement	0	0	0	0
Extortion/Blackmail	0	0	0	0
Fraud	3	0	0	0
Gambling	0	0	0	0
Kidnapping	0	0	0	0
Pornography	0	0	0	0
Prostitution	0	0	0	0
Forcible Sodomy	0	0	0	0
Sexual Assault w/Object	0	0	0	0
Forcible Fondling	2	0	0	0
Incest	0	0	0	0
Statutory Rape	0	0	0	0
Stolen Property	1	0	0	0
Weapon Law Violation	0	0	0	0
Total Group "A"	89	27	13	5

## Total Offenses - 5 year trend



## Total Arrests - 5 year trend



	Arrests	
Group "B" Arrests	Adult	Juvenile
Bad Checks	0	0
Curfew/Vagrancy	0	0
Disorderly Conduct	0	0
DUI	25	0
Drunkenness	0	0
Family Offense-nonviolent	0	0
Liquor Law Violation	2	0
Peeping Tom	0	0
Runaways	0	0
Trespass	4	0
All Other Offenses	53	1
Total Group "B"	84	1

## Agency 2012 Crime Report

## Power County Total

Population: County: 7,819 Power

#### Offense Overview

• Oliense lolai	259
<ul><li>% change from 2011</li></ul>	-22.2
• # of cleared offenses	120
<ul> <li>Percent cleared</li> </ul>	46.3

• Group "A" Crime Rate per 100,000 population 3312.4

 Summary based reporting crime rate per 100,000 population is calculated for other state crime comparisons only. 1445.2

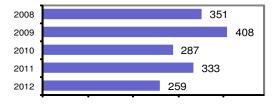
#### **Arrest Overview**

297
-22.9
271
26

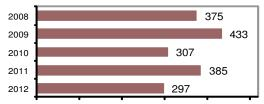
Arrest Rate per 100,000 population 3798.4

	Offenses		Arre	ests
Group "A" Offenses	# Reported	# Cleared	Adult	Juvenile
Murder	0	0	0	0
Negligent Manslaughter	0	0	0	0
Forcible Rape	1	1	1	0
Robbery	0	0	0	0
Aggravated Assault	9	8	5	1
Burglary	12	6	0	4
Larceny	85	18	9	0
Motor Vehicle Theft	6	2	0	3
Arson	0	0	0	0
Simple Assault	57	44	28	2
Intimidation	1	1	1	0
Bribery	0	0	0	0
Counterfeiting/Forgery	1	0	0	0
Vandalism	36	3	2	1
Drug/Narcotics	12	10	8	0
Drug Equipment	19	16	9	5
Embezzlement	0	0	0	0
Extortion/Blackmail	0	0	0	0
Fraud	8	3	2	0
Gambling	0	0	0	0
Kidnapping	0	0	0	0
Pornography	0	0	0	0
Prostitution	0	0	0	0
Forcible Sodomy	0	0	0	0
Sexual Assault w/Object	0	0	0	0
Forcible Fondling	9	7	4	0
Incest	0	0	0	0
Statutory Rape	0	0	0	0
Stolen Property	2	0	0	0
Weapon Law Violation	1	1	1	0
Total Group "A"	259	120	70	16

## Total Offenses - 5 year trend



### Total Arrests - 5 year trend



	Arrests		
Group "B" Arrests	Adult	Juvenile	
Bad Checks	3	0	
Curfew/Vagrancy	0	0	
Disorderly Conduct	0	0	
DUI	49	0	
Drunkenness	1	0	
Family Offense-nonviolent	0	0	
Liquor Law Violation	11	1	
Peeping Tom	0	0	
Runaways	0	2	
Trespass	5	0	
All Other Offenses	132	7	
Total Group "B"	201	10	