Buhl Police Department

Population: 4,191 County: Twin Falls

Offono	Overview
Chiense	COELVIEW

 Offense total 	254
% change from 2011	-10.6
# of cleared offenses	119
 Percent cleared 	46.9

- Group "A" Crime Rate per 100,000 population 6060.6
- Summary based reporting crime rate per 100,000 population is calculated for other state crime comparisons only.

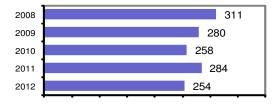
Arrest Overview

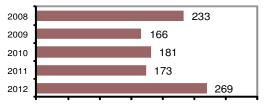
 Arrest total 	269
% change from 2011	55.5
 Adult arrest total 	193
 Juvenile arrest total 	76

Arrest Rate per 100,000 population 6418.5

	Offenses		Arre	ests
Group "A" Offenses	# Reported	# Cleared	Adult	Juvenile
Murder	0	0	0	0
Negligent Manslaughter	0	0	0	0
Forcible Rape	2	0	0	0
Robbery	0	0	0	0
Aggravated Assault	3	3	2	0
Burglary	29	6	5	0
Larceny	59	17	6	9
Motor Vehicle Theft	2	0	0	0
Arson	1	1	0	1
Simple Assault	57	46	12	17
Intimidation	3	1	0	0
Bribery	0	0	0	0
Counterfeiting/Forgery	6	1	1	0
Vandalism	32	4	2	1
Drug/Narcotics	17	16	15	2
Drug Equipment	19	18	5	0
Embezzlement	0	0	0	0
Extortion/Blackmail	0	0	0	0
Fraud	15	2	0	0
Gambling	0	0	0	0
Kidnapping	1	0	0	0
Pornography	1	1	0	0
Prostitution	0	0	0	0
Forcible Sodomy	1	0	0	0
Sexual Assault w/Object	0	0	0	0
Forcible Fondling	3	1	2	0
Incest	0	0	0	0
Statutory Rape	0	0	0	0
Stolen Property	2	1	0	0
Weapon Law Violation	1	1	0	1
Total Group "A"	254	119	50	31

Total Offenses - 5 year trend





	Arrests	
Group "B" Arrests	Adult	Juvenile
Bad Checks	0	0
Curfew/Vagrancy	0	4
Disorderly Conduct	6	3
DUI	10	1
Drunkenness	0	0
Family Offense-nonviolent	0	0
Liquor Law Violation	8	3
Peeping Tom	0	0
Runaways	0	21
Trespass	1	0
All Other Offenses	118	13
Total Group "B"	143	45

page 217

Filer Police Department

68.0

Population: 2,551 County: Twin Falls

Offense Overview	
 Offense total 	25
% change from 2011	-59.0
• # of cleared offenses	17

• Group "A" Crime Rate per 100,000 population 980.0

 Summary based reporting crime rate per 100,000 population is calculated for other state crime comparisons only.

Arrest Overview

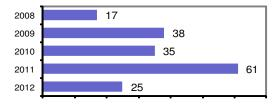
Percent cleared

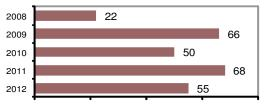
 Arrest total 	55
% change from 2011	-19.1
 Adult arrest total 	41
 Juvenile arrest total 	14

Arrest Rate per 100,000 population 2156.0

	Offenses		Arre	ests
Group "A" Offenses	# Reported	# Cleared	Adult	Juvenile
Murder	0	0	0	0
Negligent Manslaughter	0	0	0	0
Forcible Rape	0	0	0	0
Robbery	0	0	0	0
Aggravated Assault	2	1	1	0
Burglary	2	0	0	0
Larceny	1	0	0	0
Motor Vehicle Theft	2	0	0	0
Arson	0	0	0	0
Simple Assault	8	8	7	0
Intimidation	0	0	0	0
Bribery	0	0	0	0
Counterfeiting/Forgery	0	0	0	0
Vandalism	2	1	0	0
Drug/Narcotics	3	3	3	0
Drug Equipment	3	3	1	0
Embezzlement	0	0	0	0
Extortion/Blackmail	0	0	0	0
Fraud	1	0	0	0
Gambling	0	0	0	0
Kidnapping	0	0	0	0
Pornography	0	0	0	0
Prostitution	0	0	0	0
Forcible Sodomy	0	0	0	0
Sexual Assault w/Object	0	0	0	0
Forcible Fondling	0	0	0	0
Incest	0	0	0	0
Statutory Rape	0	0	0	0
Stolen Property	0	0	0	0
Weapon Law Violation	1	1	0	0
Total Group "A"	25	17	12	0

Total Offenses - 5 year trend





	Arrests		
Group "B" Arrests	Adult	Juvenile	
Bad Checks	0	0	
Curfew/Vagrancy	0	0	
Disorderly Conduct	2	0	
DUI	11	1	
Drunkenness	0	0	
Family Offense-nonviolent	4	1	
Liquor Law Violation	5	6	
Peeping Tom	0	0	
Runaways	0	0	
Trespass	0	0	
All Other Offenses	7	6	
Total Group "B"	29	14	

Kimberly Police Department

Population: 3,320 County: Twin Falls

Offense Overview

• Offense total	105
% change from 2011	-25.0
# of cleared offenses	71
 Percent cleared 	67.6

- Group "A" Crime Rate per 100,000 population 3162.7
- Summary based reporting crime rate per 100,000 population is calculated for other state crime comparisons only.

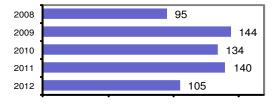
Arrest Overview

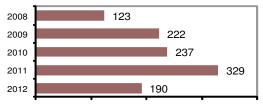
 Arrest total 	190
% change from 2011	-42.2
 Adult arrest total 	147
 Juvenile arrest total 	43

Arrest Rate per 100,000 population 5722.9

	Offenses		Arre	ests
Group "A" Offenses	# Reported	# Cleared	Adult	Juvenile
Murder	0	0	0	0
Negligent Manslaughter	0	0	0	0
Forcible Rape	0	0	0	0
Robbery	1	0	0	0
Aggravated Assault	4	3	1	0
Burglary	8	2	3	0
Larceny	26	14	10	4
Motor Vehicle Theft	4	1	0	0
Arson	2	0	0	0
Simple Assault	14	14	9	1
Intimidation	0	0	0	0
Bribery	0	0	0	0
Counterfeiting/Forgery	2	2	1	0
Vandalism	7	4	1	2
Drug/Narcotics	11	11	6	5
Drug Equipment	9	8	6	0
Embezzlement	0	0	0	0
Extortion/Blackmail	0	0	0	0
Fraud	1	0	1	0
Gambling	0	0	0	0
Kidnapping	4	4	0	0
Pornography	0	0	0	0
Prostitution	0	0	0	0
Forcible Sodomy	0	0	0	0
Sexual Assault w/Object	0	0	0	0
Forcible Fondling	3	1	1	0
Incest	0	0	0	0
Statutory Rape	1	1	0	0
Stolen Property	2	1	0	1
Weapon Law Violation	6	5	3	0
Total Group "A"	105	71	42	13

Total Offenses - 5 year trend





,			
	Arrests		
Group "B" Arrests	Adult	Juvenile	
Bad Checks	0	0	
Curfew/Vagrancy	0	0	
Disorderly Conduct	1	0	
DUI	24	0	
Drunkenness	0	0	
Family Offense-nonviolent	0	0	
Liquor Law Violation	4	3	
Peeping Tom	0	0	
Runaways	0	2	
Trespass	1	0	
All Other Offenses	75	25	
Total Group "B"	105	30	

Twin Falls Police Department

Population: 44,866 County: Twin Falls

Offense Overview

 Offense total 	3,515
% change from 2011	-8.7
# of cleared offenses	1,731
 Percent cleared 	49.2

- Group "A" Crime Rate per 100,000 population 7834.4
- Summary based reporting crime rate per 100,000 population is calculated for other state crime comparisons only.
 3229.6

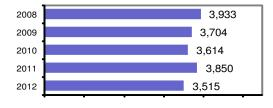
Arrest Overview

 Arrest total 	2,124
% change from 2011	-8.1
 Adult arrest total 	1,758
 Juvenile arrest total 	366

Arrest Rate per 100,000 population 4734.1

	Offenses		Arre	ests
Group "A" Offenses	# Reported	# Cleared	Adult	Juvenile
Murder	0	0	0	0
Negligent Manslaughter	1	1	1	0
Forcible Rape	20	10	2	0
Robbery	17	8	7	1
Aggravated Assault	140	109	58	10
Burglary	212	30	19	7
Larceny	1,005	380	263	131
Motor Vehicle Theft	51	12	4	0
Arson	4	1	1	0
Simple Assault	610	482	119	18
Intimidation	106	63	12	1
Bribery	0	0	0	0
Counterfeiting/Forgery	44	15	8	0
Vandalism	511	82	18	16
Drug/Narcotics	334	271	259	31
Drug Equipment	143	132	53	7
Embezzlement	5	0	0	0
Extortion/Blackmail	0	0	0	0
Fraud	115	22	9	0
Gambling	0	0	0	0
Kidnapping	25	18	1	0
Pornography	16	7	1	0
Prostitution	7	5	8	0
Forcible Sodomy	0	0	0	0
Sexual Assault w/Object	2	0	0	0
Forcible Fondling	58	16	5	1
Incest	0	0	0	0
Statutory Rape	7	6	2	0
Stolen Property	16	11	8	0
Weapon Law Violation	66	50	27	5
Total Group "A"	3,515	1,731	885	228

Total Offenses - 5 year trend





	Arrests	
Group "B" Arrests	Adult	Juvenile
Bad Checks	1	0
Curfew/Vagrancy	0	17
Disorderly Conduct	22	6
DUI	195	2
Drunkenness	8	0
Family Offense-nonviolent	17	0
Liquor Law Violation	105	42
Peeping Tom	0	0
Runaways	0	21
Trespass	13	1
All Other Offenses	512	49
Total Group "B"	873	138

Twin Falls County Sheriff

Population: 23,606 County: Twin Falls

Offense Overview	
 Offense total 	

594 • % change from 2011 -17.4 • # of cleared offenses 298 Percent cleared 50.2

• Group "A" Crime Rate per 100,000 population 2516.3

• Summary based reporting crime rate per 100,000 population is calculated for other state crime comparisons only. 872.7

Arrest Overview


 Arrest total 	515
% change from 2011	5.5
 Adult arrest total 	452
 Juvenile arrest total 	63

• Arrest Rate per 100,000 population 2181.6

	Offenses			ests
Group "A" Offenses	# Reported	# Cleared	Adult	Juvenile
Murder	4	3	0	0
Negligent Manslaughter	0	0	0	0
Forcible Rape	2	1	0	0
Robbery	1	1	0	0
Aggravated Assault	26	18	8	1
Burglary	70	8	4	0
Larceny	84	11	8	2
Motor Vehicle Theft	14	2	0	0
Arson	5	3	2	4
Simple Assault	64	46	23	1
Intimidation	13	5	1	0
Bribery	0	0	0	0
Counterfeiting/Forgery	5	2	1	0
Vandalism	63	11	7	7
Drug/Narcotics	103	91	44	8
Drug Equipment	80	75	44	3
Embezzlement	1	0	0	0
Extortion/Blackmail	0	0	0	0
Fraud	22	1	1	0
Gambling	0	0	0	0
Kidnapping	2	2	2	1
Pornography	3	1	2	0
Prostitution	0	0	0	0
Forcible Sodomy	0	0	0	0
Sexual Assault w/Object	1	1	1	0
Forcible Fondling	17	5	2	1
Incest	0	0	0	0
Statutory Rape	1	0	0	0
Stolen Property	8	7	6	0
Weapon Law Violation	5	4	3	0
Total Group "A"	594	298	159	28

Total Offenses - 5 year trend





	Arrests	
Group "B" Arrests	Adult	Juvenile
Bad Checks	1	0
Curfew/Vagrancy	0	0
Disorderly Conduct	0	0
DUI	71	1
Drunkenness	0	0
Family Offense-nonviolent	8	0
Liquor Law Violation	99	21
Peeping Tom	0	0
Runaways	0	3
Trespass	1	0
All Other Offenses	113	10
Total Group "B"	293	35

page 221

Twin Falls County Total

Population: 78,534 County: Twin Falls

Offense Overview

 Offense total 	4,493
% change from 2011	-11.1
# of cleared offenses	2,236
 Percent cleared 	49.8

- Group "A" Crime Rate per 100,000 population 5721.1
- Summary based reporting crime rate per 100,000 population is calculated for other state crime comparisons only. 2295.8

Arrest Overview

 Arrest total 	3,153
% change from 2011	-6.4
 Adult arrest total 	2,591
 Juvenile arrest total 	562

Arrest Rate per 100,000 population 4014.8

	Offenses		Arre	ests
Group "A" Offenses	# Reported	# Cleared	Adult	Juvenile
Murder	4	3	0	0
Negligent Manslaughter	1	1	1	0
Forcible Rape	24	11	2	0
Robbery	19	9	7	1
Aggravated Assault	175	134	70	11
Burglary	321	46	31	7
Larceny	1,175	422	287	146
Motor Vehicle Theft	73	15	4	0
Arson	12	5	3	5
Simple Assault	753	596	170	37
Intimidation	122	69	13	1
Bribery	0	0	0	0
Counterfeiting/Forgery	57	20	11	0
Vandalism	615	102	28	26
Drug/Narcotics	468	392	327	46
Drug Equipment	254	236	109	10
Embezzlement	6	0	0	0
Extortion/Blackmail	0	0	0	0
Fraud	154	25	11	0
Gambling	0	0	0	0
Kidnapping	32	24	3	1
Pornography	20	9	3	0
Prostitution	7	5	8	0
Forcible Sodomy	1	0	0	0
Sexual Assault w/Object	3	1	1	0
Forcible Fondling	81	23	10	2
Incest	0	0	0	0
Statutory Rape	9	7	2	0
Stolen Property	28	20	14	1
Weapon Law Violation	79	61	33	6
Total Group "A"	4,493	2,236	1,148	300

Total Offenses - 5 year trend





	Arrests	
Group "B" Arrests	Adult	Juvenile
Bad Checks	2	0
Curfew/Vagrancy	0	21
Disorderly Conduct	31	9
DUI	311	5
Drunkenness	8	0
Family Offense-nonviolent	29	1
Liquor Law Violation	221	75
Peeping Tom	0	0
Runaways	0	47
Trespass	16	1
All Other Offenses	825	103
Total Group "B"	1,443	262