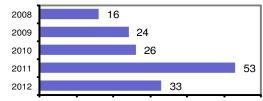
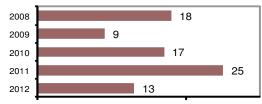
Casanda Dalian I	Dono	rtra on t		•	ation:	924
Cascade Police I	Jepa	runent		Col	inty:	Valley
				nses		ests
		Group "A" Offenses	# Reported	# Cleared	Adult	Juvenile
		Murder	0	0	0	0
Offense Overview		Negligent Manslaughter	0	0	0	0
 Offense total 	33	Forcible Rape	0	0	0	0
······································	-37.7	Robbery	0	0	0	0
 # of cleared offenses 	12	Aggravated Assault	3	3	3	0
 Percent cleared 	36.4	Burglary	2	0	0	0
		Larceny	10	1	2	0
 Group "A" Crime Rate 		Motor Vehicle Theft	1	0	0	0
per 100,000 population 35	571.4	Arson	0	0	0	0
		Simple Assault	0	0	0	0
 Summary based reporting 		Intimidation	2	0	0	0
crime rate per 100,000		Bribery	0	0	0	0
population is calculated		Counterfeiting/Forgery	0	0	0	0
for other state crime		Vandalism	1	0	0	0
comparisons only. 17	731.6	Drug/Narcotics	6	4	3	1
		Drug Equipment	5	4	0	1
		Embezzlement	0	0	0	0
		Extortion/Blackmail	0	0	0	0
Arrest Overview		Fraud	1	0	0	0
 Arrest total 	13	Gambling	0	0	0	0
 % change from 2011 	-48.0	Kidnapping	0	0	0	0
 Adult arrest total 	11	Pornography	0	0	0	0
 Juvenile arrest total 	2	Prostitution	0	0	0	0
		Forcible Sodomy	0	0	0	0
 Arrest Rate per 		Sexual Assault w/Object	0	0	0	0
•	406.9	Forcible Fondling	1	0	0	0
		Incest	0	0	0	0
		Statutory Rape	1	0	0	0
		Stolen Property	0	0	0	0
		Weapon Law Violation	Ő	Ő	0	0
		Total Group "A"	33	12	8	2

Total Offenses - 5 year trend



Total Arrests - 5 year trend



Agency/County Information

	Arrests		
Group "B" Arrests	Adult Juven		
Bad Checks	0	0	
Curfew/Vagrancy	0	0	
Disorderly Conduct	1	0	
DUI	1	0	
Drunkenness	0	0	
Family Offense-nonviolent	0	0	
Liquor Law Violation	1	0	
Peeping Tom	0	0	
Runaways	0	0	
Trespass	0	0	
All Other Offenses	0	0	
Total Group "B"	3	0	

page 223

2012 Crime In Idaho

	D			•	lation:	2,944
McCallPolice	e Depai	rtment		Cou	inty:	Valley
			Offe	nses	Arre	ests
		Group "A" Offenses	# Reported	# Cleared	Adult	Juvenile
		Murder	0	0	0	0
Offense Overview		Negligent Manslaughter	0	0	0	0
 Offense total 	339	Forcible Rape	5	1	1	0
 % change from 2011 	-17.9	Robbery	0	0	0	0
 # of cleared offenses 	143	Aggravated Assault	10	7	3	0
 Percent cleared 	42.2	Burglary	22	6	0	5
		Larceny	85	14	5	1
 Group "A" Crime Rate 		Motor Vehicle Theft	2	0	0	0
per 100,000 population	11514.9	Arson	0	0	0	1
		Simple Assault	68	38	11	6
 Summary based reporti 	ng	Intimidation	13	0	0	0
crime rate per 100,000	•	Bribery	0	0	0	0
population is calculated		Counterfeiting/Forgery	0	0	0	0
for other state crime		Vandalism	25	6	3	1
comparisons only.	4212.0	Drug/Narcotics	46	32	23	1
		Drug Equipment	44	33	4	1
		Embezzlement	0	0	0	0
		Extortion/Blackmail	0	0	0	0
Arrest Overview		Fraud	14	2	0	0
 Arrest total 	238	Gambling	0	0	0	0
 % change from 2011 	-1.7	Kidnapping	0	0	0	0
 Adult arrest total 	211	Pornography	1	0	0	0
 Juvenile arrest total 	27	Prostitution	0	0	0	0
		Forcible Sodomy	1	1	0	0
 Arrest Rate per 		Sexual Assault w/Object	1	1	0	0
100,000 population	8084.2	Forcible Fondling	0	0	0	0
		Incest	0	0	0	0
		Statutory Rape	0	0	0	0
		Stolen Property	2	2	0	0
		Weapon Law Violation	0	0	0	0
		Total Group "A"	339	143	50	16

Total Offenses - 5 year trend



Total Arrests - 5 year trend




Agency/County Information

	Arrests		
Group "B" Arrests	Adult	Juvenile	
Bad Checks	0	0	
Curfew/Vagrancy	0	0	
Disorderly Conduct	0	0	
DUI	87	2	
Drunkenness	9	0	
Family Offense-nonviolent	0	0	
Liquor Law Violation	26	8	
Peeping Tom	0	0	
Runaways	0	0	
Trespass	0	0	
All Other Offenses	39	1	
Total Group "B"	161	11	

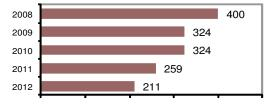
page 224

				Popu	lation:	5,835
Valley County	Sherit	t		Cou	unty:	Valley
			Offenses		Arrests	
		Group "A" Offenses	# Reported	# Cleared	Adult	Juvenile
		Murder	0	0	0	0
Offense Overview		Negligent Manslaughter	0	0	0	0
 Offense total 	267	Forcible Rape	3	1	0	0
 % change from 2011 	20.3	Robbery	0	0	0	0
 # of cleared offenses 	163	Aggravated Assault	6	5	3	0
 Percent cleared 	61.0	Burglary	21	6	2	0
		Larceny	53	17	3	0
 Group "A" Crime Rate 		Motor Vehicle Theft	2	0	0	0
per 100,000 population	4575.8	Arson	1	0	0	0
		Simple Assault	28	19	7	1
 Summary based reportir 	ng	Intimidation	14	6	0	0
crime rate per 100,000		Bribery	0	0	0	0
population is calculated		Counterfeiting/Forgery	0	0	0	0
for other state crime		Vandalism	26	13	1	0
comparisons only.	1473.9	Drug/Narcotics	42	39	38	1
		Drug Equipment	50	45	7	1
		Embezzlement	0	0	0	0
		Extortion/Blackmail	0	0	0	0
Arrest Overview		Fraud	13	6	1	0
 Arrest total 	211	Gambling	0	0	0	0
 % change from 2011 	-18.5	Kidnapping	0	0	0	0
 Adult arrest total 	206	Pornography	0	0	0	0
 Juvenile arrest total 	5	Prostitution	0	0	0	0
		Forcible Sodomy	2	1	0	0
 Arrest Rate per 		Sexual Assault w/Object	0	0	0	0
100,000 population	3616.1	Forcible Fondling	2	2	0	1
		Incest	0	0	0	0
		Statutory Rape	0	0	0	0
		Stolen Property	0	0	0	0
		Weapon Law Violation	4	3	1	0
		Total Group "A"	267	163	63	4

Total Offenses - 5 year trend



Total Arrests - 5 year trend




Agency/County Information

	Arrests		
Group "B" Arrests	Adult	Juvenile	
Bad Checks	0	0	
Curfew/Vagrancy	0	0	
Disorderly Conduct	0	0	
DUI	35	0	
Drunkenness	4	0	
Family Offense-nonviolent	0	0	
Liquor Law Violation	9	0	
Peeping Tom	0	0	
Runaways	0	0	
Trespass	1	0	
All Other Offenses	94	1	
Total Group "B"	143	1	

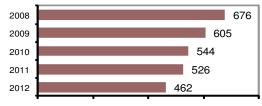
2012 Crime In Idaho

				Popu	lation:	9,703
Valley County T	otal			Cou	unty:	Valley
			Offe	nses	Arre	ests
		Group "A" Offenses	# Reported	# Cleared	Adult	Juvenile
		Murder	0	0	0	0
Offense Overview		Negligent Manslaughter	0	0	0	0
 Offense total 	639	Forcible Rape	8	2	1	0
 % change from 2011 	-7.1	Robbery	0	0	0	0
 # of cleared offenses 	318	Aggravated Assault	19	15	9	0
 Percent cleared 	49.8	Burglary	45	12	2	5
		Larceny	148	32	10	1
 Group "A" Crime Rate 		Motor Vehicle Theft	5	0	0	0
per 100,000 population 65	585.6	Arson	1	0	0	1
		Simple Assault	96	57	18	7
 Summary based reporting 		Intimidation	29	6	0	0
crime rate per 100,000		Bribery	0	0	0	0
population is calculated		Counterfeiting/Forgery	0	0	0	0
for other state crime		Vandalism	52	19	4	1
comparisons only. 23	329.2	Drug/Narcotics	94	75	64	3
		Drug Equipment	99	82	11	3
		Embezzlement	0	0	0	0
		Extortion/Blackmail	0	0	0	0
Arrest Overview		Fraud	28	8	1	0
 Arrest total 	462	Gambling	0	0	0	0
······································	-12.2	Kidnapping	0	0	0	0
 Adult arrest total 	428	Pornography	1	0	0	0
 Juvenile arrest total 	34	Prostitution	0	0	0	0
		Forcible Sodomy	3	2	0	0
 Arrest Rate per 		Sexual Assault w/Object	1	1	0	0
100,000 population 47	761.4	Forcible Fondling	3	2	0	1
		Incest	0	0	0	0
		Statutory Rape	1	0	0	0
		Stolen Property	2	2	0	0
		Weapon Law Violation	4	3	1	0
		Total Group "A"	639	318	121	22

Total Offenses - 5 year trend



Total Arrests - 5 year trend



Agency/County Information

	Arrests		
Group "B" Arrests	Adult	Juvenile	
Bad Checks	0	0	
Curfew/Vagrancy	0	0	
Disorderly Conduct	1	0	
DUI	123	2	
Drunkenness	13	0	
Family Offense-nonviolent	0	0	
Liquor Law Violation	36	8	
Peeping Tom	0	0	
Runaways	0	0	
Trespass	1	0	
All Other Offenses	133	2	
Total Group "B"	307	12	

page 226