Agency 2012 Crime Report

Weiser Police Department

Population: 5,575 County: Washington

Offense Overview	
 Offense total 	74
% change from 2011	-31.5
# of cleared offenses	57
 Percent cleared 	77.0

- Group "A" Crime Rate per 100,000 population 1327.4
- Summary based reporting crime rate per 100,000 population is calculated for other state crime comparisons only.

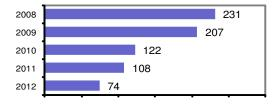
Arrest Overview

 Arrest total 	150
% change from 2011	-12.8
 Adult arrest total 	120
 Juvenile arrest total 	30

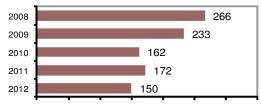
• Arrest Rate per 100,000 population 2690.6

	Offe	nses	Arre	ests
Group "A" Offenses	# Reported	# Cleared	Adult	Juvenile
Murder	0	0	0	0
Negligent Manslaughter	0	0	0	0
Forcible Rape	0	0	0	0
Robbery	0	0	0	0
Aggravated Assault	2	1	1	0
Burglary	5	2	2	0
Larceny	14	7	2	5
Motor Vehicle Theft	2	1	1	0
Arson	0	0	0	0
Simple Assault	11	10	9	1
Intimidation	4	3	2	1
Bribery	0	0	0	0
Counterfeiting/Forgery	0	0	0	0
Vandalism	5	2	3	0
Drug/Narcotics	14	14	14	3
Drug Equipment	14	14	4	2
Embezzlement	1	1	1	0
Extortion/Blackmail	0	0	0	0
Fraud	1	1	1	0
Gambling	0	0	0	0
Kidnapping	0	0	0	0
Pornography	0	0	0	0
Prostitution	0	0	0	0
Forcible Sodomy	0	0	0	0
Sexual Assault w/Object	0	0	0	0
Forcible Fondling	0	0	0	0
Incest	0	0	0	0
Statutory Rape	1	1	1	0
Stolen Property	0	0	0	0
Weapon Law Violation	0	0	0	0
Total Group "A"	74	57	41	12

Total Offenses - 5 year trend



Total Arrests - 5 year trend



	Arrests	
Group "B" Arrests	Adult	Juvenile
Bad Checks	0	0
Curfew/Vagrancy	0	7
Disorderly Conduct	17	0
DUI	28	0
Drunkenness	1	0
Family Offense-nonviolent	0	0
Liquor Law Violation	12	7
Peeping Tom	0	0
Runaways	0	0
Trespass	5	0
All Other Offenses	16	4
Total Group "B"	79	18

Agency/County Information

page 227

Agency 2012 Crime Report

Washington County Sheriff

Population: 4,750 County: Washington

Offense Overview	
 Offense total 	101
% change from 2011	2.0
# of cleared offenses	63
 Percent cleared 	62.4
Group "A" Crime Rate	

per 100,000 population • Summary based reporting crime rate per 100,000 population is calculated

for other state crime comparisons only. 778.9

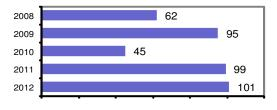
Arrest Overview

 Arrest total 	159
% change from 2011	-20.5
 Adult arrest total 	138
 Juvenile arrest total 	21

• Arrest Rate per 100,000 population 3347.4

	Offenses			ests
Group "A" Offenses	# Reported	# Cleared	Adult	Juvenile
Murder	0	0	0	0
Negligent Manslaughter	0	0	0	0
Forcible Rape	0	0	0	0
Robbery	0	0	0	0
Aggravated Assault	2	2	2	0
Burglary	14	7	9	3
Larceny	19	8	4	1
Motor Vehicle Theft	2	1	1	0
Arson	0	0	0	0
Simple Assault	8	5	4	1
Intimidation	0	0	0	0
Bribery	0	0	0	0
Counterfeiting/Forgery	2	0	0	0
Vandalism	13	2	0	0
Drug/Narcotics	20	18	17	0
Drug Equipment	19	18	8	0
Embezzlement	0	0	0	0
Extortion/Blackmail	0	0	0	0
Fraud	1	1	0	0
Gambling	0	0	0	0
Kidnapping	0	0	0	0
Pornography	0	0	0	0
Prostitution	0	0	0	0
Forcible Sodomy	0	0	0	0
Sexual Assault w/Object	0	0	0	0
Forcible Fondling	0	0	0	0
Incest	0	0	0	0
Statutory Rape	0	0	0	0
Stolen Property	1	1	0	0
Weapon Law Violation	0	0	0	0
Total Group "A"	101	63	45	5

Total Offenses - 5 year trend



Total Arrests - 5 year trend

2008	214	
2009		309
2010	215	
2011	200	
2012	159	
7		

	Arrests		
Group "B" Arrests	Adult	Juvenile	
Bad Checks	0	0	
Curfew/Vagrancy	0	0	
Disorderly Conduct	4	0	
DUI	18	0	
Drunkenness	0	0	
Family Offense-nonviolent	0	0	
Liquor Law Violation	6	3	
Peeping Tom	0	0	
Runaways	0	0	
Trespass	1	0	
All Other Offenses	64	13	
Total Group "B"	93	16	

Agency 2012 Crime Report

Washington County Total

Population: 10,325 County: Washington

Offense Overview

• Oriense total	1/5
% change from 2011	-15.5
# of cleared offenses	120
Percent cleared	68.6

- Group "A" Crime Rate per 100,000 population 1694.9
- Summary based reporting crime rate per 100,000 population is calculated for other state crime comparisons only.
 581.1

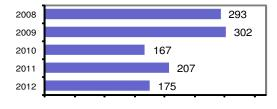
Arrest Overview

 Arrest total 	309
% change from 2011	-16.9
 Adult arrest total 	258
 Juvenile arrest total 	51

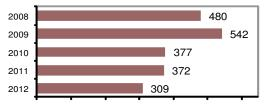
Arrest Rate per 100,000 population 2992.7

	Offe	enses	Arre	ests
Group "A" Offenses	# Reported	# Cleared	Adult	Juvenile
Murder	0	0	0	0
Negligent Manslaughter	0	0	0	0
Forcible Rape	0	0	0	0
Robbery	0	0	0	0
Aggravated Assault	4	3	3	0
Burglary	19	9	11	3
Larceny	33	15	6	6
Motor Vehicle Theft	4	2	2	0
Arson	0	0	0	0
Simple Assault	19	15	13	2
Intimidation	4	3	2	1
Bribery	0	0	0	0
Counterfeiting/Forgery	2	0	0	0
Vandalism	18	4	3	0
Drug/Narcotics	34	32	31	3
Drug Equipment	33	32	12	2
Embezzlement	1	1	1	0
Extortion/Blackmail	0	0	0	0
Fraud	2	2	1	0
Gambling	0	0	0	0
Kidnapping	0	0	0	0
Pornography	0	0	0	0
Prostitution	0	0	0	0
Forcible Sodomy	0	0	0	0
Sexual Assault w/Object	0	0	0	0
Forcible Fondling	0	0	0	0
Incest	0	0	0	0
Statutory Rape	1	1	1	0
Stolen Property	1	1	0	0
Weapon Law Violation	0	0	0	0
Total Group "A"	175	120	86	17

Total Offenses - 5 year trend



Total Arrests - 5 year trend



	Arrests	
Group "B" Arrests	Adult	Juvenile
Bad Checks	0	0
Curfew/Vagrancy	0	7
Disorderly Conduct	21	0
DUI	46	0
Drunkenness	1	0
Family Offense-nonviolent	0	0
Liquor Law Violation	18	10
Peeping Tom	0	0
Runaways	0	0
Trespass	6	0
All Other Offenses	80	17
Total Group "B"	172	34