St. Maries Police Department

133

Population: 2,335 County: Benewah

Offense Overview • Offense total

% change from 2012# of cleared offensesPercent cleared66.2

• Group "A" Crime Rate per 100,000 population 5695.9

 Summary based reporting crime rate per 100,000 population is calculated for other state crime comparisons only.

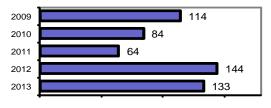
Arrest Overview

 Arrest total 	125
% change from 2012	7.8
 Adult arrest total 	105
 Juvenile arrest total 	20

Arrest Rate per 100,000 population 5353.3

	Offe	nses	Arre	ests
Group "A" Offenses	# Reported	# Cleared	Adult	Juvenile
Murder	0	0	0	0
Negligent Manslaughter	0	0	0	0
Rape	0	0	0	0
Robbery	1	1	1	0
Aggravated Assault	8	7	7	0
Burglary	10	2	2	0
Larceny	18	3	2	0
Motor Vehicle Theft	4	2	0	0
Arson	0	0	0	0
Simple Assault	20	18	13	1
Intimidation	3	2	1	0
Bribery	0	0	0	0
Counterfeiting/Forgery	1	1	0	0
Vandalism	6	5	2	3
Drug/Narcotics	28	24	20	1
Drug Equipment	20	16	3	0
Embezzlement	0	0	0	0
Extortion/Blackmail	0	0	0	0
Fraud	10	3	1	0
Gambling	0	0	0	0
Kidnapping	0	0	0	0
Pornography	0	0	0	0
Prostitution	0	0	0	0
Sodomy	0	0	0	0
Sexual Assault w/Object	0	0	0	0
Fondling	0	0	0	0
Incest	0	0	0	0
Statutory Rape	1	1	1	0
Stolen Property	0	0	0	0
Weapon Law Violation	3	3	2	0
Total Group "A"	133	88	55	5

Total Offenses - 5 year trend



	Arrests	
Group "B" Arrests	Adult	Juvenile
Bad Checks	0	0
Curfew/Vagrancy	0	0
Disorderly Conduct	2	0
DUI	30	1
Drunkenness	0	0
Family Offense-nonviolent	0	0
Liquor Law Violation	12	7
Peeping Tom	0	0
Runaways	0	4
Trespass	1	0
All Other Offenses	5	3
Total Group "B"	50	15

Agency 2013 Crime Report

Benewah County Sheriff

Population: 6,772 County: Benewah

Offense Overview	
 Offense total 	183
% change from 2012	8.9
# of cleared offenses	128
 Percent cleared 	69.9
Group "A" Crime Rate	

 Group "A" Crime Rate per 100,000 population 2702.3

 Summary based reporting crime rate per 100,000 population is calculated for other state crime comparisons only.

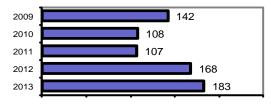
Arrest Overview

 Arrest total 	342
% change from 2012	31.5
 Adult arrest total 	279
 Juvenile arrest total 	63

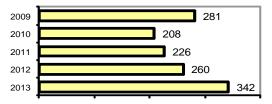
Arrest Rate per 100,000 population 5050.2

		nses		ests
Group "A" Offenses	# Reported	# Cleared	Adult	Juvenile
Murder	0	0	0	0
Negligent Manslaughter	0	0	0	0
Rape	0	0	0	0
Robbery	0	0	0	0
Aggravated Assault	21	20	13	1
Burglary	12	5	7	0
Larceny	30	9	5	5
Motor Vehicle Theft	4	1	1	0
Arson	1	1	0	1
Simple Assault	40	31	22	5
Intimidation	4	4	2	0
Bribery	0	0	0	0
Counterfeiting/Forgery	0	0	0	0
Vandalism	7	3	1	2
Drug/Narcotics	29	25	19	3
Drug Equipment	28	24	12	0
Embezzlement	0	0	0	0
Extortion/Blackmail	0	0	0	0
Fraud	2	1	1	0
Gambling	0	0	0	0
Kidnapping	0	0	0	0
Pornography	0	0	0	0
Prostitution	0	0	0	0
Sodomy	0	0	0	0
Sexual Assault w/Object	0	0	0	0
Fondling	3	2	2	0
Incest	0	0	0	0
Statutory Rape	0	0	0	0
Stolen Property	1	1	0	0
Weapon Law Violation	1	1	1	0
Total Group "A"	183	128	86	17

Total Offenses - 5 year trend



Total Arrests - 5 year trend



	Arrests	
Group "B" Arrests	Adult	Juvenile
Bad Checks	0	0
Curfew/Vagrancy	0	0
Disorderly Conduct	1	1
DUI	40	3
Drunkenness	1	0
Family Offense-nonviolent	6	0
Liquor Law Violation	35	24
Peeping Tom	0	0
Runaways	0	5
Trespass	3	0
All Other Offenses	107	13
Total Group "B"	193	46

Benewah County Total

Population: 9,107 County: Benewah

Offerise Overview	
 Offense total 	316
% change from 2012	1.3
# of cleared offenses	216
 Percent cleared 	68.4

- Group "A" Crime Rate per 100,000 population 3469.9
- Summary based reporting crime rate per 100,000 population is calculated for other state crime comparisons only.

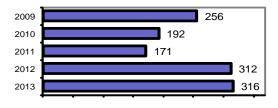
Arrest Overview

 Arrest total 	467
% change from 2012	24.2
 Adult arrest total 	384
 Juvenile arrest total 	83

Arrest Rate per 100,000 population 5127.9

	Offe	nses	Arre	ests
Group "A" Offenses	# Reported	# Cleared	Adult	Juvenile
Murder	0	0	0	0
Negligent Manslaughter	0	0	0	0
Rape	0	0	0	0
Robbery	1	1	1	0
Aggravated Assault	29	27	20	1
Burglary	22	7	9	0
Larceny	48	12	7	5
Motor Vehicle Theft	8	3	1	0
Arson	1	1	0	1
Simple Assault	60	49	35	6
Intimidation	7	6	3	0
Bribery	0	0	0	0
Counterfeiting/Forgery	1	1	0	0
Vandalism	13	8	3	5
Drug/Narcotics	57	49	39	4
Drug Equipment	48	40	15	0
Embezzlement	0	0	0	0
Extortion/Blackmail	0	0	0	0
Fraud	12	4	2	0
Gambling	0	0	0	0
Kidnapping	0	0	0	0
Pornography	0	0	0	0
Prostitution	0	0	0	0
Sodomy	0	0	0	0
Sexual Assault w/Object	0	0	0	0
Fondling	3	2	2	0
Incest	0	0	0	0
Statutory Rape	1	1	1	0
Stolen Property	1	1	0	0
Weapon Law Violation	4	4	3	0
Total Group "A"	316	216	141	22

Total Offenses - 5 year trend



Total Arrests - 5 year trend 2009 2010 2011 2012 276 2012 2013 467

	Arrests	
Group "B" Arrests	Adult	Juvenile
Bad Checks	0	0
Curfew/Vagrancy	0	0
Disorderly Conduct	3	1
DUI	70	4
Drunkenness	1	0
Family Offense-nonviolent	6	0
Liquor Law Violation	47	31
Peeping Tom	0	0
Runaways	0	9
Trespass	4	0
All Other Offenses	112	16
Total Group "B"	243	61