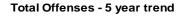
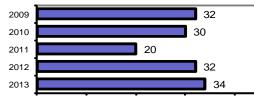
# Aberdeen Police Department

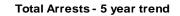
Population:

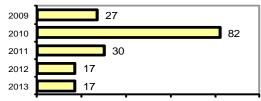
1,959 County: Bingham

			Offenses		Arre	ests
		Group "A" Offenses	# Reported	# Cleared	Adult	Juvenile
		Murder	0	0	0	0
Offense Overview		Negligent Manslaughter	0	0	0	0
<ul> <li>Offense total</li> </ul>	34	Rape	1	0	0	0
<ul> <li>% change from 2012</li> </ul>	6.3	Robbery	0	0	0	0
<ul> <li># of cleared offenses</li> </ul>	4	Aggravated Assault	1	0	0	0
<ul> <li>Percent cleared</li> </ul>	11.8	Burglary	1	0	0	0
		Larceny	12	1	0	0
<ul> <li>Group "A" Crime Rate</li> </ul>		Motor Vehicle Theft	3	0	0	0
per 100,000 population	1735.6	Arson	0	0	0	0
		Simple Assault	3	2	1	0
<ul> <li>Summary based reportir</li> </ul>	ng	Intimidation	1	0	0	0
crime rate per 100,000		Bribery	0	0	0	0
population is calculated		Counterfeiting/Forgery	1	0	0	0
for other state crime		Vandalism	8	0	0	0
comparisons only.	918.8	Drug/Narcotics	0	0	0	0
		Drug Equipment	1	1	1	0
		Embezzlement	0	0	0	0
		Extortion/Blackmail	0	0	0	0
Arrest Overview		Fraud	1	0	0	0
<ul> <li>Arrest total</li> </ul>	17	Gambling	0	0	0	0
<ul> <li>% change from 2012</li> </ul>	0.0	Kidnapping	0	0	0	0
<ul> <li>Adult arrest total</li> </ul>	17	Pornography	0	0	0	0
<ul> <li>Juvenile arrest total</li> </ul>	0	Prostitution	0	0	0	0
		Sodomy	0	0	0	0
<ul> <li>Arrest Rate per</li> </ul>		Sexual Assault w/Object	0	0	0	0
100,000 population	867.8	Fondling	1	0	1	0
		Incest	0	0	0	0
		Statutory Rape	0	0	0	0
		Stolen Property	0	0	0	0
		Weapon Law Violation	0	0	0	0
		Total Group "A"	34	4	3	0









Agency/County	<sup>,</sup> Information
rigonoy, oouniy	mormation

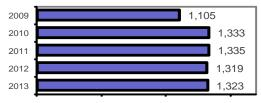
	Ar	rests
Group "B" Arrests	Adult	Juvenile
Bad Checks	0	0
Curfew/Vagrancy	0	0
Disorderly Conduct	1	0
DUI	3	0
Drunkenness	0	0
Family Offense-nonviolent	0	0
Liquor Law Violation	0	0
Peeping Tom	0	0
Runaways	0	0
Trespass	1	0
All Other Offenses	9	0
Total Group "B"	14	0

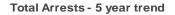
## Blackfoot Police Department

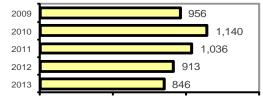
Population:	11,826
County:	Bingham

÷					
			nses		ests
	Group "A" Offenses	# Reported	# Cleared	Adult	Juvenile
	Murder	1	1	1	0
Offense Overview	Negligent Manslaughter	0	0	0	0
Offense total     1,323	Rape	5	3	0	0
• % change from 2012 0.3	Robbery	1	1	2	0
<ul> <li># of cleared offenses 772</li> </ul>	Aggravated Assault	15	10	5	2
<ul> <li>Percent cleared 58.4</li> </ul>	Burglary	81	24	12	3
	Larceny	369	120	51	34
<ul> <li>Group "A" Crime Rate</li> </ul>	Motor Vehicle Theft	20	9	5	1
per 100,000 population 11187.2	Arson	2	2	2	0
	Simple Assault	367	307	106	41
<ul> <li>Summary based reporting</li> </ul>	Intimidation	14	9	4	2
crime rate per 100,000	Bribery	0	0	0	0
population is calculated	Counterfeiting/Forgery	7	7	3	0
for other state crime	Vandalism	141	32	11	5
comparisons only. 4177.2	Drug/Narcotics	135	121	103	28
	Drug Equipment	121	102	20	4
	Embezzlement	1	1	1	0
	Extortion/Blackmail	1	0	0	0
Arrest Overview	Fraud	18	7	2	0
Arrest total     846	Gambling	0	0	0	0
• % change from 2012 -7.3	Kidnapping	1	1	0	1
Adult arrest total     587	Pornography	1	0	0	0
Juvenile arrest total 259	Prostitution	0	0	0	0
	Sodomy	1	1	0	0
<ul> <li>Arrest Rate per</li> </ul>	Sexual Assault w/Object	0	0	0	0
100,000 population 7153.7	Fondling	6	4	0	0
	Incest	0	0	0	0
	Statutory Rape	1	1	0	0
	Stolen Property	4	3	1	0
	Weapon Law Violation	10	6	4	1
	Total Group "A"	1,323	772	333	122









	Ar	rests
Group "B" Arrests	Adult	Juvenile
Bad Checks	1	0
Curfew/Vagrancy	0	10
Disorderly Conduct	39	18
DUI	58	2
Drunkenness	8	2
Family Offense-nonviolent	1	0
Liquor Law Violation	41	17
Peeping Tom	0	0
Runaways	0	25
Trespass	15	13
All Other Offenses	91	50
Total Group "B"	254	137

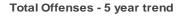
Agency/County Information

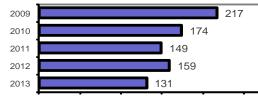
# **Shelley Police Department**

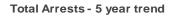
Population: County:

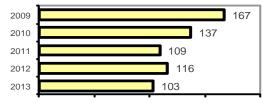
4,408 Bingham

Offense Overview         Murder         0         0         0         0           • Offense total         131         Rape         0	2	<b>_</b>					
Offense Overview         Murder         0         0         0         0           • Offense total         131         Rape         0         0         0         0           • % change from 2012         -17.6         Robbery         0         0         0         0         0         0           • # of cleared offenses         61         Aggravated Assault         1				Offe		Arre	ests
Offense Overview         Negligent Manslaughter         0         0         0           • Offense total         131         Rape         0         0         0         0           • % change from 2012         -17.6         Robbery         0         0         0         0         0           • # of cleared offenses         61         Aggravated Assault         1 <td< td=""><td></td><td></td><td></td><td># Reported</td><td># Cleared</td><td>Adult</td><td>Juvenile</td></td<>				# Reported	# Cleared	Adult	Juvenile
• Offense total       131       Rape       0       0       0         • % change from 2012       -17.6       Robbery       0       0       0       0         • # of cleared offenses       61       Burglavated Assault       1			Murder	0	0	0	0
• % change from 2012       -17.6       Robbery       0       0       0         • # of cleared offenses       61       Aggravated Assault       1	Offense Overview		Negligent Manslaughter	0	0	0	0
• # of cleared offenses       61       Aggravated Assault       1 </td <td><ul> <li>Offense total</li> </ul></td> <td>131</td> <td>Rape</td> <td>0</td> <td>0</td> <td>0</td> <td>0</td>	<ul> <li>Offense total</li> </ul>	131	Rape	0	0	0	0
• Percent cleared       46.6       Burglary       11       3       0       11         • Group "A" Crime Rate per 100,000 population 2971.9       Motor Vehicle Theft       0       0       0       0         • Summary based reporting crime rate per 100,000 population is calculated       Intimidation       1       0       0       0       0         • Summary based reporting crime rate per 100,000 population is calculated       Intimidation       1       0	<ul> <li>% change from 2012</li> </ul>	-17.6	Robbery	0	0	0	0
• Group "A" Crime Rate per 100,000 population 2971.9       Larceny       34       6       3       3         • Summary based reporting crime rate per 100,000 population is calculated for other state crime comparisons only.       1043.6       0<	<ul> <li># of cleared offenses</li> </ul>	61	Aggravated Assault	1	1	1	0
• Group "A" Crime Rate per 100,000 population 2971.9       Motor Vehicle Theft       0       0       0         • Summary based reporting crime rate per 100,000 population is calculated for other state crime comparisons only.       Intimidation       1       0       0       0         • Counterfeiting/Forgery for other state crime comparisons only.       1043.6       Drug/Narcotics       18       17       16       0         • Arrest Overview       Fraud       6       1       0       0       0       0         • Arrest total       103       Gambling       0       0       0       0       0         • Arrest total       103       Gambling       0       0       0       0       0       0         • Arrest total       132       Pornography       0       0       0       0       0       0         • Arrest total       32       Porstitution       0	<ul> <li>Percent cleared</li> </ul>	46.6	Burglary	11	3	0	1
per 100,000 population 2971.9       Arson       0       0       0         • Summary based reporting crime rate per 100,000 population is calculated for other state crime comparisons only.       1043.6       10       0			Larceny	34	6	3	3
Summary based reporting crime rate per 100,000 population is calculated for other state crime comparisons only.Simple Assault Intimidation2114633Outer feiting/Forgery Vandalism000000000Drug Equipment Extortion/Blackmail18171600 <td< td=""><td><ul> <li>Group "A" Crime Rate</li> </ul></td><td></td><td>Motor Vehicle Theft</td><td>0</td><td>0</td><td>0</td><td>0</td></td<>	<ul> <li>Group "A" Crime Rate</li> </ul>		Motor Vehicle Theft	0	0	0	0
<ul> <li>Summary based reporting crime rate per 100,000 population is calculated for other state crime comparisons only.</li> <li>1043.6</li> <li>Arrest Overview Arrest total         103         (3)         (3)         (4)</li></ul>	per 100,000 population	2971.9	Arson	0	0	0	0
crime rate per 100,000 population is calculated for other state crime comparisons only.       Bribery Counterfeiting/Forgery Vandalism       0       0       0         for other state crime comparisons only.       1043.6       Drug/Narcotics       18       17       16       0         Arrest Overview       1043.6       Drug/Narcotics       18       17       16       0       0         Arrest Overview       Fraud       0       0       0       0       0       0         • Arrest total       103       Gambling       0       0       0       0       0         • Arrest total       103       Fraud       6       1       0       0       0       0         • Arrest total       103       Gambling       0       0       0       0       0       0         • Atrest Rate per       Sexual Assault w/Object       0       0       0       0       0       0         • Arrest Rate per       Sexual Assault w/Object       0       0       0       0       0       0       0         • Atrest Rate per       Sexual Assault w/Object       0       0       0       0       0       0       0       0       0       0       0       0<			Simple Assault	21	14	6	3
population is calculated for other state crime comparisons only.Counterfeiting/Forgery Vandalism000or other state crime comparisons only.1043.6Drug/Narcotics1817164Drug/Narcotics1817164Drug Equipment181850Extortion/Blackmail00000Arrest total103Gambling000* Arrest total71Pornography000• Adult arrest total71Pornography000• Juvenile arrest total32Prostitution000• Arrest Rate per 100,000 population2336.7Fondling300• Counterfeiting/Forgery10000• Arrest Rate per 100,000 population2336.7Fondling300• Arrest Rate per 100,000 population2336.7Fondling Nage000• Arrest Rate per 100,000 population2336.7Fondling Nage000• Arrest Rate per 100,000 population2336.7Fondling Nage000• Arrest Rate per 100,000 population0000• Arrest Rate per 100,000 population0000• Arrest Rate per 100,000 population0000• Arrest Rate per 100,000 population0000<	<ul> <li>Summary based reportir</li> </ul>	ıg	Intimidation	1	0	0	0
for other state crime comparisons only.       Vandalism       15       1       0       0         comparisons only.       1043.6       Drug/Narcotics       18       17       16       4         Drug Equipment       18       18       17       16       4         Drug Equipment       18       18       5       0         Arrest Overview       Embezzlement       0       0       0       0         Arrest total       103       Gambling       0       0       0       0       0         * Arrest total       103       Gambling       0	crime rate per 100,000			0	0	0	0
comparisons only.       1043.6       Drug/Narcotics       18       17       16       4         comparisons only.       1043.6       Drug/Narcotics       18       17       16       4         Drug Equipment       18       18       17       16       4         Drug Equipment       18       18       5       6         Arrest Overview       Extortion/Blackmail       0       0       0         Arrest total       103       Gambling       0       0       0       0         % change from 2012       -11.2       Kidnapping       1       0	population is calculated		Counterfeiting/Forgery	0	0	0	0
Arrest Overview         Drug Equipment         18         18         5         0           Arrest Overview         Fraud         0	for other state crime		Vandalism	15	1	0	0
Arrest Overview       Embezzlement       0       0       0       0         Arrest Overview       Fraud       6       1       0       0       0         • Arrest total       103       Gambling       0       0       0       0       0         • Arrest total       103       Gambling       0       0       0       0       0       0         • Adult arrest total       71       Pornography       0 </td <td>comparisons only.</td> <td>1043.6</td> <td>Drug/Narcotics</td> <td>18</td> <td>17</td> <td>16</td> <td>4</td>	comparisons only.	1043.6	Drug/Narcotics	18	17	16	4
Arrest Overview       Extortion/Blackmail       0       0       0         • Arrest total       103       Gambling       0       0       0         • Arrest total       103       Gambling       0       0       0       0         • Adult arrest total       71       Pornography       0       0       0       0         • Adult arrest total       32       Prostitution       0       0       0       0         • Arrest Rate per       Sexual Assault w/Object       0       0       0       0       0         100,000 population       2336.7       Fondling       3       0       0       0       0         Veapon Law Violation       1       0       0       0       0       0       0			Drug Equipment	18	18	5	0
Arrest Overview       Fraud       6       1       0       0         • Arrest total       103       Gambling       0			Embezzlement	0	0	0	0
• Arrest total       103       Gambling       0       0       0         • Arrest total       11.2       Kidnapping       1       0       0       0         • Adult arrest total       71       Pornography       0       0       0       0       0         • Juvenile arrest total       32       Prostitution       0       0       0       0       0         • Arrest Rate per       Sexual Assault w/Object       0       0       0       0       0         100,000 population       2336.7       Fondling       3       0       0       0       0         Veapon Law Violation       1       0       0       0       0       0       0			Extortion/Blackmail	0	0	0	0
• % change from 2012       -11.2       Kidnapping       1       0       0         • Adult arrest total       71       Pornography       0       0       0         • Juvenile arrest total       32       Prostitution       0       0       0         • Arrest Rate per       Sexual Assault w/Object       0       0       0       0         100,000 population       2336.7       Fondling       3       0       0       0         Incest       0       0       0       0       0       0       0         Veapon Law Violation       1       0       0       0       0       0	Arrest Overview		Fraud	6	1	0	0
• Adult arrest total       71       Pornography       0       0       0       0         • Juvenile arrest total       32       Prostitution       0       0       0       0         • Arrest Rate per       Sexual Assault w/Object       0       0       0       0       0         100,000 population       2336.7       Fondling       3       0       0       0         Incest       0       0       0       0       0       0         Veapon Law Violation       1       0       0       0       0	<ul> <li>Arrest total</li> </ul>	103	Gambling	0	0	0	0
<ul> <li>Juvenile arrest total 32</li> <li>Prostitution 0 0 0</li> <li>Sodomy 0 0</li> <li>Arrest Rate per 2</li> <li>100,000 population 2336.7</li> <li>Fondling 3 0</li> <li>Incest 0 0</li> <li>Statutory Rape 0</li> <li>Stolen Property 1</li> <li>Weapon Law Violation 1</li> <li>0</li> </ul>	<ul> <li>% change from 2012</li> </ul>	-11.2	Kidnapping	1	0	0	0
• Arrest Rate per       Sodomy       0       0       0       0         100,000 population       2336.7       Fondling       3       0       0       0         Incest       0       0       0       0       0       0       0       0         Statutory Rape       0 </td <td><ul> <li>Adult arrest total</li> </ul></td> <td>71</td> <td>Pornography</td> <td>0</td> <td>0</td> <td>0</td> <td>0</td>	<ul> <li>Adult arrest total</li> </ul>	71	Pornography	0	0	0	0
• Arrest Rate per         Sexual Assault w/Object         0         0         0           100,000 population         2336.7         Fondling         3         0         0         0           Incest         0         0         0         0         0         0         0           Statutory Rape         0	<ul> <li>Juvenile arrest total</li> </ul>	32	Prostitution	0	0	0	0
100,000 population         2336.7         Fondling         3         0         0         0           Incest         0			Sodomy	0	0	0	0
Incest000Statutory Rape000Stolen Property100Weapon Law Violation100	<ul> <li>Arrest Rate per</li> </ul>		Sexual Assault w/Object	0	0	0	0
Statutory Rape0000Stolen Property1000Weapon Law Violation1000	100,000 population	2336.7	Fondling	3	0	0	0
Stolen Property1000Weapon Law Violation1000			Incest	0	0	0	0
Weapon Law Violation 1 0 0 0			Statutory Rape	0	0	0	0
Weapon Law Violation 1 0 0 0			Stolen Property	1	0	0	0
				1	0	0	0
			Total Group "A"	131	61	31	11









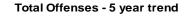
	Ar	rests
Group "B" Arrests	Adult	Juvenile
Bad Checks	0	0
Curfew/Vagrancy	0	0
Disorderly Conduct	8	2
DUI	13	0
Drunkenness	1	0
Family Offense-nonviolent	0	0
Liquor Law Violation	12	3
Peeping Tom	0	0
Runaways	0	1
Trespass	0	1
All Other Offenses	6	14
Total Group "B"	40	21

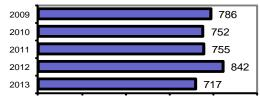
## **Bingham County Sheriff**

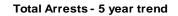
Population: County:

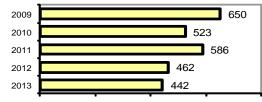
27,417 Bingham

<u> </u>	~				· · · ·	
			Offe		ests	
		Group "A" Offenses	# Reported	# Cleared	Adult	Juvenile
		Murder	0	0	0	0
Offense Overview		Negligent Manslaughter	0	0	0	0
<ul> <li>Offense total</li> </ul>	717	Rape	8	5	0	0
<ul> <li>% change from 2012</li> </ul>	-14.8	Robbery	0	0	0	0
<ul> <li># of cleared offenses</li> </ul>	313	Aggravated Assault	30	28	15	1
<ul> <li>Percent cleared</li> </ul>	43.7	Burglary	71	13	16	0
		Larceny	173	33	15	7
<ul> <li>Group "A" Crime Rate</li> </ul>		Motor Vehicle Theft	29	7	2	6
per 100,000 population	2615.2	Arson	0	0	0	0
		Simple Assault	132	93	46	7
<ul> <li>Summary based reporting</li> </ul>	ng	Intimidation	3	3	1	0
crime rate per 100,000		Bribery	0	0	0	0
population is calculated		Counterfeiting/Forgery	6	2	2	0
for other state crime		Vandalism	129	18	8	2
comparisons only.	1134.3	Drug/Narcotics	55	48	36	3
		Drug Equipment	51	46	18	6
		Embezzlement	0	0	0	0
		Extortion/Blackmail	0	0	0	0
Arrest Overview		Fraud	6	2	1	0
<ul> <li>Arrest total</li> </ul>	442	Gambling	0	0	0	0
<ul> <li>% change from 2012</li> </ul>	-4.3	Kidnapping	1	1	0	0
<ul> <li>Adult arrest total</li> </ul>	362	Pornography	1	1	1	0
<ul> <li>Juvenile arrest total</li> </ul>	80	Prostitution	0	0	0	0
		Sodomy	0	0	0	0
<ul> <li>Arrest Rate per</li> </ul>		Sexual Assault w/Object	0	0	0	0
100,000 population	1612.1	Fondling	9	7	3	0
		Incest	0	0	0	0
		Statutory Rape	3	0	0	0
		Stolen Property	6	2	2	0
		Weapon Law Violation	4	4	0	0
		Total Group "A"	717	313	166	32









Group "B" Arrests	Adult	Juvenile
	Auun	Juvernie
Bad Checks	0	0
Curfew/Vagrancy	0	0
Disorderly Conduct	18	3
DUI	107	5
Drunkenness	1	1
Family Offense-nonviolent	1	0
Liquor Law Violation	28	21
Peeping Tom	0	0
Runaways	0	10
Trespass	15	0
All Other Offenses	26	8
Total Group "B"	196	48

Agency/County Information

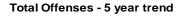
Arrests


## **Bingham County Total**

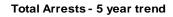
Population: County:

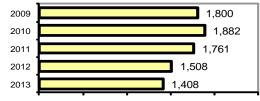
45,610 Bingham

-		0"			1 -
			nses		ests
	Group "A" Offenses	# Reported	# Cleared	Adult	Juvenile
<i></i>	Murder	1	1	1	0
Offense Overview	Negligent Manslaughter		0	0	0
Offense total 2,20		14	8	0	0
• % change from 2012 -6	,	1	1	2	0
# of cleared offenses     1,15	00	47	39	21	3
Percent cleared 52		164	40	28	4
	Larceny	588	160	69	44
<ul> <li>Group "A" Crime Rate</li> </ul>	Motor Vehicle Theft	52	16	7	7
per 100,000 population 4834	5 Arson	2	2	2	0
	Simple Assault	523	416	159	51
<ul> <li>Summary based reporting</li> </ul>	Intimidation	19	12	5	2
crime rate per 100,000	Bribery	0	0	0	0
population is calculated	Counterfeiting/Forgery	14	9	5	0
for other state crime	Vandalism	293	51	19	7
comparisons only. 1905	3 Drug/Narcotics	208	186	155	35
	Drug Equipment	191	167	44	10
	Embezzlement	1	1	1	0
	Extortion/Blackmail	1	0	0	0
Arrest Overview	Fraud	31	10	3	0
Arrest total     1,40	3 Gambling	0	0	0	0
• % change from 2012 -6	-	3	2	0	1
Adult arrest total     1,03	7 Pornography	2	1	1	0
Juvenile arrest total		0	0	0	0
	Sodomy	1	1	0	0
<ul> <li>Arrest Rate per</li> </ul>	Sexual Assault w/Object	0	0	0	0
100,000 population 3087	-	19	11	4	0
	Incest	0	0	0	0
	Statutory Rape	4	1	0	0
	Stolen Property	11	5	3	0
	Weapon Law Violation	15	10	4	1
	Total Group "A"	2,205	1,150	533	165









	Arrests	
Group "B" Arrests	Adult	Juvenile
Bad Checks	1	0
Curfew/Vagrancy	0	10
Disorderly Conduct	66	23
DUI	181	7
Drunkenness	10	3
Family Offense-nonviolent	2	0
Liquor Law Violation	81	41
Peeping Tom	0	0
Runaways	0	36
Trespass	31	14
All Other Offenses	132	72
Total Group "B"	504	206

Agency/County Information