# Agency 2013 Crime Report

## Bonners Ferry Police Department

Population: 2,586 County: Boundary

#### Offense Overview

<ul> <li>Offense total</li> </ul>	187
<ul><li>% change from 2012</li></ul>	40.6
<ul><li># of cleared offenses</li></ul>	150
<ul> <li>Percent cleared</li> </ul>	80.2

- Group "A" Crime Rate per 100,000 population 7231.2
- Summary based reporting crime rate per 100,000 population is calculated for other state crime comparisons only. 2513.5

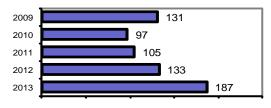
#### **Arrest Overview**

<ul> <li>Arrest total</li> </ul>	227
<ul><li>% change from 2012</li></ul>	22.7
<ul> <li>Adult arrest total</li> </ul>	187
<ul> <li>Juvenile arrest total</li> </ul>	40

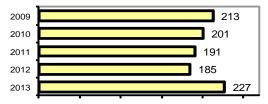
Arrest Rate per 100,000 population 8778.0

	Offenses		Arrests	
Group "A" Offenses	# Reported	# Cleared	Adult	Juvenile
Murder	0	0	0	0
Negligent Manslaughter	0	0	0	0
Rape	0	0	0	0
Robbery	1	0	0	0
Aggravated Assault	12	12	7	2
Burglary	10	0	0	0
Larceny	42	27	27	5
Motor Vehicle Theft	0	0	0	0
Arson	0	0	0	0
Simple Assault	17	17	13	4
Intimidation	6	3	2	1
Bribery	0	0	0	0
Counterfeiting/Forgery	1	1	1	0
Vandalism	9	2	2	0
Drug/Narcotics	46	46	43	9
Drug Equipment	37	37	4	1
Embezzlement	0	0	0	0
Extortion/Blackmail	0	0	0	0
Fraud	0	0	0	0
Gambling	0	0	0	0
Kidnapping	0	0	0	0
Pornography	0	0	0	0
Prostitution	0	0	0	0
Sodomy	0	0	0	0
Sexual Assault w/Object	0	0	0	0
Fondling	2	1	0	0
Incest	0	0	0	0
Statutory Rape	0	0	0	0
Stolen Property	0	0	0	0
Weapon Law Violation	4	4	4	1
Total Group "A"	187	150	103	23

#### Total Offenses - 5 year trend



#### Total Arrests - 5 year trend



	Arrests		
Group "B" Arrests	Adult	Juvenile	
Bad Checks	0	0	
Curfew/Vagrancy	0	0	
Disorderly Conduct	1	1	
DUI	38	0	
Drunkenness	1	0	
Family Offense-nonviolent	1	1	
Liquor Law Violation	3	4	
Peeping Tom	0	1	
Runaways	0	0	
Trespass	0	0	
All Other Offenses	40	10	
Total Group "B"	84	17	

# Agency 2013 Crime Report

## **Boundary County Sheriff**

Population: 8,206 County: Boundary

Offense O	verview
• Offense	total

• Olielise Iolai	101
<ul><li>% change from 2012</li></ul>	-11.3
<ul><li># of cleared offenses</li></ul>	46
<ul> <li>Percent cleared</li> </ul>	25.4

- Group "A" Crime Rate per 100,000 population 2205.7
- Summary based reporting crime rate per 100,000 population is calculated for other state crime comparisons only.

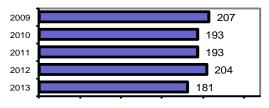
#### **Arrest Overview**

<ul> <li>Arrest total</li> </ul>	45
<ul><li>% change from 2012</li></ul>	-55.9
<ul> <li>Adult arrest total</li> </ul>	40
<ul> <li>Juvenile arrest total</li> </ul>	5

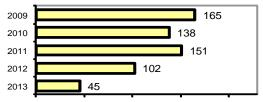
Arrest Rate per 100,000 population 548.4

	Offenses		Arrests	
Group "A" Offenses	# Reported	# Cleared	Adult	Juvenile
Murder	0	0	0	0
Negligent Manslaughter	0	0	0	0
Rape	0	0	0	0
Robbery	0	0	0	0
Aggravated Assault	5	5	3	0
Burglary	56	6	1	4
Larceny	32	1	1	0
Motor Vehicle Theft	6	1	0	0
Arson	2	1	1	0
Simple Assault	15	11	5	0
Intimidation	0	0	0	0
Bribery	0	0	0	0
Counterfeiting/Forgery	1	0	0	0
Vandalism	35	2	0	0
Drug/Narcotics	11	9	9	1
Drug Equipment	9	6	3	0
Embezzlement	0	0	0	0
Extortion/Blackmail	0	0	0	0
Fraud	2	0	0	0
Gambling	0	0	0	0
Kidnapping	0	0	0	0
Pornography	0	0	0	0
Prostitution	0	0	0	0
Sodomy	0	0	0	0
Sexual Assault w/Object	1	1	0	0
Fondling	3	2	1	0
Incest	0	0	0	0
Statutory Rape	1	0	0	0
Stolen Property	1	0	0	0
Weapon Law Violation	1	1	0	0
Total Group "A"	181	46	24	5

#### Total Offenses - 5 year trend



#### Total Arrests - 5 year trend



	Arrests		
Group "B" Arrests	Adult	Juvenile	
Bad Checks	0	0	
Curfew/Vagrancy	0	0	
Disorderly Conduct	0	0	
DUI	16	0	
Drunkenness	0	0	
Family Offense-nonviolent	0	0	
Liquor Law Violation	0	0	
Peeping Tom	0	0	
Runaways	0	0	
Trespass	0	0	
All Other Offenses	0	0	
Total Group "B"	16	0	

## **Boundary County Total**

Population: 10,792 County: Boundary

Offen	se Ove	erviev	N	
<ul><li>Offe</li></ul>	ense to	otal		
~ /				

368 9.2 • % change from 2012 • # of cleared offenses 196 Percent cleared 53.3

• Group "A" Crime Rate per 100,000 population 3409.9

• Summary based reporting crime rate per 100,000 population is calculated for other state crime comparisons only. 1538.2

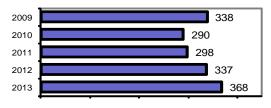
#### **Arrest Overview**

<ul> <li>Arrest total</li> </ul>	272
<ul><li>% change from 2012</li></ul>	-5.2
<ul> <li>Adult arrest total</li> </ul>	227
<ul> <li>Juvenile arrest total</li> </ul>	45

 Arrest Rate per 100,000 population 2520.4

	Offenses		Arre	ests
Group "A" Offenses	# Reported	# Cleared	Adult	Juvenile
Murder	0	0	0	0
Negligent Manslaughter	0	0	0	0
Rape	0	0	0	0
Robbery	1	0	0	0
Aggravated Assault	17	17	10	2
Burglary	66	6	1	4
Larceny	74	28	28	5
Motor Vehicle Theft	6	1	0	0
Arson	2	1	1	0
Simple Assault	32	28	18	4
Intimidation	6	3	2	1
Bribery	0	0	0	0
Counterfeiting/Forgery	2	1	1	0
Vandalism	44	4	2	0
Drug/Narcotics	57	55	52	10
Drug Equipment	46	43	7	1
Embezzlement	0	0	0	0
Extortion/Blackmail	0	0	0	0
Fraud	2	0	0	0
Gambling	0	0	0	0
Kidnapping	0	0	0	0
Pornography	0	0	0	0
Prostitution	0	0	0	0
Sodomy	0	0	0	0
Sexual Assault w/Object	1	1	0	0
Fondling	5	3	1	0
Incest	0	0	0	0
Statutory Rape	1	0	0	0
Stolen Property	1	0	0	0
Weapon Law Violation	5	5	4	1
Total Group "A"	368	196	127	28

#### Total Offenses - 5 year trend



# Total Arrests - 5 year trend

2009	378
2010	339
2011	342
2012	287
2013	272
•	<del>, , , , , , , , , , , , , , , , , , , </del>

	Arrests	
Group "B" Arrests	Adult	Juvenile
Bad Checks	0	0
Curfew/Vagrancy	0	0
Disorderly Conduct	1	1
DUI	54	0
Drunkenness	1	0
Family Offense-nonviolent	1	1
Liquor Law Violation	3	4
Peeping Tom	0	1
Runaways	0	0
Trespass	0	0
All Other Offenses	40	10
Total Group "B"	100	17