Caldwell Police Department

Population: 48,069 County: Canyon

Offense Overview	
 Offense total 	3,286

% change from 2012
of cleared offenses
Percent cleared
58.3

• Group "A" Crime Rate per 100,000 population 6836.0

 Summary based reporting crime rate per 100,000 population is calculated for other state crime comparisons only. 2654.5


Arrest Overview

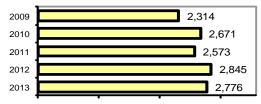
Arrest total 2,776
% change from 2012 -2.4
Adult arrest total 2,249
Juvenile arrest total 527

Arrest Rate per 100,000 population 5775.0

		nses	Arre	ests
Group "A" Offenses	# Reported	# Cleared	Adult	Juvenile
Murder	0	0	0	0
Negligent Manslaughter	0	0	0	0
Rape	13	11	2	0
Robbery	6	4	5	0
Aggravated Assault	108	86	52	7
Burglary	193	43	63	14
Larceny	903	352	281	102
Motor Vehicle Theft	48	11	0	3
Arson	5	2	1	0
Simple Assault	346	292	216	32
Intimidation	21	11	1	1
Bribery	0	0	0	0
Counterfeiting/Forgery	32	8	5	1
Vandalism	445	85	23	15
Drug/Narcotics	441	417	370	75
Drug Equipment	485	465	170	33
Embezzlement	1	0	0	0
Extortion/Blackmail	1	1	0	0
Fraud	93	16	7	1
Gambling	0	0	0	0
Kidnapping	4	4	3	0
Pornography	3	0	0	0
Prostitution	0	0	0	0
Sodomy	0	0	0	0
Sexual Assault w/Object	6	5	5	1
Fondling	27	21	2	5
Incest	0	0	0	0
Statutory Rape	1	1	0	0
Stolen Property	21	5	2	0
Weapon Law Violation	83	77	33	18
Total Group "A"	3,286	1,917	1,241	308

Total Offenses - 5 year trend





	Arrests	
Group "B" Arrests	Adult	Juvenile
Bad Checks	2	0
Curfew/Vagrancy	2	20
Disorderly Conduct	253	23
DUI	222	2
Drunkenness	141	81
Family Offense-nonviolent	95	1
Liquor Law Violation	0	0
Peeping Tom	0	0
Runaways	0	36
Trespass	9	0
All Other Offenses	284	56
Total Group "B"	1,008	219

Nampa Police Department

Population: 84,634 County: Canyon

Offense Overview

Offense total
% change from 2012
of cleared offenses
Percent cleared
4,641
-9.4
1,889
40.7

• Group "A" Crime Rate per 100,000 population 5483.6

 Summary based reporting crime rate per 100,000 population is calculated for other state crime comparisons only. 2497.8

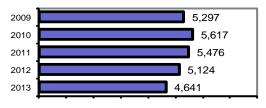
Arrest Overview

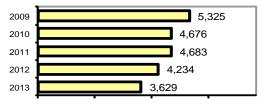
Arrest total 3,629
% change from 2012 -14.3
Adult arrest total 2,948
Juvenile arrest total 681

Arrest Rate per 100,000 population 4287.9

	Offe	nses	Arre	ests
Group "A" Offenses	# Reported	# Cleared	Adult	Juvenile
Murder	1	0	1	0
Negligent Manslaughter	1	1	0	0
Rape	37	9	0	0
Robbery	16	5	1	0
Aggravated Assault	143	89	55	1
Burglary	435	82	81	25
Larceny	1,343	374	286	142
Motor Vehicle Theft	124	16	1	1
Arson	15	6	2	5
Simple Assault	671	425	191	68
Intimidation	9	3	4	0
Bribery	0	0	0	0
Counterfeiting/Forgery	32	4	5	0
Vandalism	535	71	34	25
Drug/Narcotics	379	314	252	66
Drug Equipment	379	333	121	34
Embezzlement	3	2	0	0
Extortion/Blackmail	0	0	0	0
Fraud	288	23	4	0
Gambling	0	0	0	0
Kidnapping	5	2	0	0
Pornography	7	2	0	0
Prostitution	0	0	0	0
Sodomy	5	2	0	0
Sexual Assault w/Object	1	1	0	0
Fondling	135	71	20	3
Incest	0	0	0	0
Statutory Rape	10	4	0	0
Stolen Property	7	2	2	2
Weapon Law Violation	60	48	20	7
Total Group "A"	4,641	1,889	1,080	379

Total Offenses - 5 year trend





	Arrests	
Group "B" Arrests	Adult	Juvenile
Bad Checks	5	0
Curfew/Vagrancy	0	52
Disorderly Conduct	170	20
DUI	530	4
Drunkenness	26	0
Family Offense-nonviolent	115	1
Liquor Law Violation	51	27
Peeping Tom	0	0
Runaways	0	84
Trespass	15	0
All Other Offenses	956	114
Total Group "B"	1,868	302

Parma Police Department

56

Population: 2,030 County: Canyon

Offense Overview	
 Offense total 	

% change from 2012# of cleared offensesPercent cleared66.1

• Group "A" Crime Rate per 100,000 population 2758.6

 Summary based reporting crime rate per 100,000 population is calculated for other state crime comparisons only.

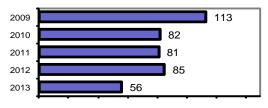
Arrest Overview

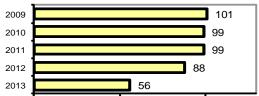
 Arrest total 	56
% change from 2012	-36.4
 Adult arrest total 	47
 Juvenile arrest total 	9

Arrest Rate per 100,000 population 2758.6

	Offe	nses	Arre	ests
Group "A" Offenses	# Reported	# Cleared	Adult	Juvenile
Murder	0	0	0	0
Negligent Manslaughter	0	0	0	0
Rape	0	0	0	0
Robbery	0	0	0	0
Aggravated Assault	0	0	0	0
Burglary	9	2	1	0
Larceny	9	4	3	1
Motor Vehicle Theft	2	0	0	0
Arson	0	0	0	0
Simple Assault	8	8	8	0
Intimidation	0	0	0	0
Bribery	0	0	0	0
Counterfeiting/Forgery	0	0	0	0
Vandalism	5	1	0	1
Drug/Narcotics	11	11	9	1
Drug Equipment	8	8	2	0
Embezzlement	0	0	0	0
Extortion/Blackmail	0	0	0	0
Fraud	3	2	2	0
Gambling	0	0	0	0
Kidnapping	0	0	0	0
Pornography	0	0	0	0
Prostitution	0	0	0	0
Sodomy	0	0	0	0
Sexual Assault w/Object	0	0	0	0
Fondling	0	0	0	0
Incest	0	0	0	0
Statutory Rape	0	0	0	0
Stolen Property	0	0	0	0
Weapon Law Violation	1	1	1	0
Total Group "A"	56	37	26	3

Total Offenses - 5 year trend





	Arrests	
Group "B" Arrests	Adult	Juvenile
Bad Checks	0	0
Curfew/Vagrancy	0	1
Disorderly Conduct	6	0
DUI	12	1
Drunkenness	0	0
Family Offense-nonviolent	2	0
Liquor Law Violation	1	2
Peeping Tom	0	0
Runaways	0	2
Trespass	0	0
All Other Offenses	0	0
Total Group "B"	21	6

Wilder Police Department

Population: 1,568

Canyon

County:

Offense Overview	
 Offense total 	76
% change from 2012	31.0
# of cleared offenses	41
Percent cleared	53.9
Group "A" Crime Rate	

per 100,000 population 4846.9

• Summary based reporting crime rate per 100,000 population is calculated for other state crime comparisons only. 1339.3

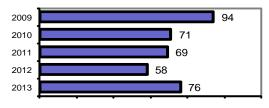
Arrest Overview

 Arrest total 	67
% change from 2012	45.7
 Adult arrest total 	46
 Juvenile arrest total 	21

 Arrest Rate per 100,000 population 4273.0

	Offenses		Arre	ests
Group "A" Offenses	# Reported	# Cleared	Adult	Juvenile
Murder	0	0	0	0
Negligent Manslaughter	0	0	0	0
Rape	0	0	0	0
Robbery	0	0	0	0
Aggravated Assault	3	1	1	0
Burglary	6	1	0	0
Larceny	11	2	2	0
Motor Vehicle Theft	1	0	0	0
Arson	0	0	0	0
Simple Assault	9	6	2	1
Intimidation	0	0	0	0
Bribery	0	0	0	0
Counterfeiting/Forgery	0	0	0	0
Vandalism	6	0	0	0
Drug/Narcotics	17	15	12	6
Drug Equipment	15	14	5	3
Embezzlement	0	0	0	0
Extortion/Blackmail	0	0	0	0
Fraud	4	0	0	0
Gambling	0	0	0	0
Kidnapping	0	0	0	0
Pornography	0	0	0	0
Prostitution	0	0	0	0
Sodomy	0	0	0	0
Sexual Assault w/Object	0	0	0	0
Fondling	1	1	0	0
Incest	0	0	0	0
Statutory Rape	0	0	0	0
Stolen Property	1	0	0	0
Weapon Law Violation	2	1	0	1
Total Group "A"	76	41	22	11

Total Offenses - 5 year trend



	Arrests	
Group "B" Arrests	Adult	Juvenile
Bad Checks	0	0
Curfew/Vagrancy	0	0
Disorderly Conduct	5	0
DUI	9	0
Drunkenness	7	4
Family Offense-nonviolent	1	0
Liquor Law Violation	0	0
Peeping Tom	0	0
Runaways	0	0
Trespass	0	0
All Other Offenses	2	6
Total Group "B"	24	10

Canyon County Sheriff

Population: 60,073 County: Canyon

Offeriae Overview	
 Offense total 	1,502
% change from 2012	-0.3
# of cleared offenses	745
 Percent cleared 	49.6

- Group "A" Crime Rate per 100,000 population 2500.3
- Summary based reporting crime rate per 100,000 population is calculated for other state crime comparisons only.

Arrest Overview


Offense Overview

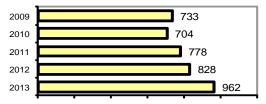
962
16.2
799
163

Arrest Rate per 100,000 population 1601.4

	Offenses		Arrests	
Group "A" Offenses	# Reported	# Cleared	Adult	Juvenile
Murder	1	1	1	0
Negligent Manslaughter	0	0	0	0
Rape	8	3	1	0
Robbery	0	0	0	0
Aggravated Assault	76	65	47	7
Burglary	217	35	35	3
Larceny	282	68	48	7
Motor Vehicle Theft	61	15	0	1
Arson	5	2	0	2
Simple Assault	246	196	107	16
Intimidation	19	15	5	0
Bribery	0	0	0	0
Counterfeiting/Forgery	5	2	0	0
Vandalism	128	24	9	5
Drug/Narcotics	140	131	104	31
Drug Equipment	122	114	36	2
Embezzlement	1	0	0	0
Extortion/Blackmail	0	0	0	0
Fraud	112	14	3	0
Gambling	1	1	15	0
Kidnapping	12	10	5	0
Pornography	0	0	0	0
Prostitution	0	0	0	0
Sodomy	0	0	0	0
Sexual Assault w/Object	7	4	1	1
Fondling	37	25	6	3
Incest	0	0	0	0
Statutory Rape	2	1	0	0
Stolen Property	7	7	1	0
Weapon Law Violation	13	12	5	2
Total Group "A"	1,502	745	429	80

Total Offenses - 5 year trend





	Arrests		
Group "B" Arrests	Adult	Juvenile	
Bad Checks	0	0	
Curfew/Vagrancy	0	5	
Disorderly Conduct	20	2	
DUI	165	4	
Drunkenness	23	15	
Family Offense-nonviolent	40	0	
Liquor Law Violation	0	0	
Peeping Tom	0	0	
Runaways	0	23	
Trespass	6	1	
All Other Offenses	116	33	
Total Group "B"	370	83	

Canyon County Total

Population: 196,374 County: Canyon

Offense Overview	
 Offense total 	9,561
% change from 2012	-5.2
# of cleared offenses	4,629
 Percent cleared 	48.4
Group "A" Crime Rate per 100,000 population	4868.8

 Summary based reporting crime rate per 100,000 population is calculated for other state crime comparisons only. 2078.2

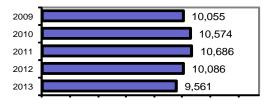
Arrest Overview

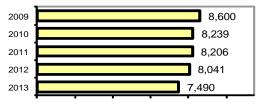
 Arrest total 	7,490
% change from 2012	-6.9
 Adult arrest total 	6,089
 Juvenile arrest total 	1,401

• Arrest Rate per 100,000 population 3814.2

	Offenses		Arrests	
Group "A" Offenses	# Reported	# Cleared	Adult	Juvenile
Murder	2	1	2	0
Negligent Manslaughter	1	1	0	0
Rape	58	23	3	0
Robbery	22	9	6	0
Aggravated Assault	330	241	155	15
Burglary	860	163	180	42
Larceny	2,548	800	620	252
Motor Vehicle Theft	236	42	1	5
Arson	25	10	3	7
Simple Assault	1,280	927	524	117
Intimidation	49	29	10	1
Bribery	0	0	0	0
Counterfeiting/Forgery	69	14	10	1
Vandalism	1,119	181	66	46
Drug/Narcotics	988	888	747	179
Drug Equipment	1,009	934	334	72
Embezzlement	5	2	0	0
Extortion/Blackmail	1	1	0	0
Fraud	500	55	16	1
Gambling	1	1	15	0
Kidnapping	21	16	8	0
Pornography	10	2	0	0
Prostitution	0	0	0	0
Sodomy	5	2	0	0
Sexual Assault w/Object	14	10	6	2
Fondling	200	118	28	11
Incest	0	0	0	0
Statutory Rape	13	6	0	0
Stolen Property	36	14	5	2
Weapon Law Violation	159	139	59	28
Total Group "A"	9,561	4,629	2,798	781

Total Offenses - 5 year trend





	Arrests		
Group "B" Arrests	Adult	Juvenile	
Bad Checks	7	0	
Curfew/Vagrancy	2	78	
Disorderly Conduct	454	45	
DUI	938	11	
Drunkenness	197	100	
Family Offense-nonviolent	253	2	
Liquor Law Violation	52	29	
Peeping Tom	0	0	
Runaways	0	145	
Trespass	30	1	
All Other Offenses	1,358	209	
Total Group "B"	3,291	620	