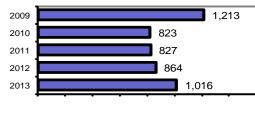
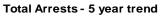
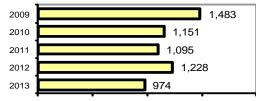
| Agency 2013 Crime Report | | | | | | | | |
|---------------------------------------------------------------------------------------|--------|-------------------------|------------|-------------------|---------------------------|--------|--|--|
| <u><u>*</u>\$\$\$\$\$\$\$\$\$\$\$\$\$\$\$\$\$\$\$\$\$\$\$\$\$\$\$\$\$\$\$\$\$\$\$</u> | | | | | | | | |
| | | | | Popul | ation: | 23,423 | | |
| Cassia County Sheriff - County Total | | | | Cou | inty: | Cassia | | |
| | | | - | | | | | |
| | | Group "A" Offenses | # Reported | nses # Cleared | Arrests Adult Juvenile | | | |
| | | Murder | # Reported | # Clealed | -Auun 0 | 0 | | |
| Offense Overview | | Negligent Manslaughter | 0 | 0 | 0 | 0 | | |
| Offense total | 1.016 | Rape | 7 | 7 | 2 | 0 | | |
| % change from 2012 | 17.6 | Robbery | 8 | 2 | 4 | 2 | | |
| • # of cleared offenses | 447 | Aggravated Assault | 37 | 29 | 18 | 5 | | |
| Percent cleared | 44.0 | Burglary | 82 | 7 | 5 | 4 | | |
| | 1110 | Larceny | 312 | 77 | 62 | 22 | | |
| Group "A" Crime Rate | | Motor Vehicle Theft | 20 | 7 | 1 | 6 | | |
| per 100,000 population | 4337.6 | Arson | 3 | 0 | 0 | 0 | | |
| | | Simple Assault | 98 | 72 | 60 | 5 | | |
| Summary based reporting | | Intimidation | 11 | 4 | 2 | 0 | | |
| crime rate per 100,000 | | Bribery | 0 | 0 | 0 | 0 | | |
| population is calculated | | Counterfeiting/Forgery | 9 | 3 | 0 | 0 | | |
| for other state crime | | Vandalism | 125 | 15 | 6 | 9 | | |
| comparisons only. | 2002.3 | Drug/Narcotics | 90 | 89 | 94 | 6 | | |
| | | Drug Equipment | 79 | 79 | 26 | 2 | | |
| | | Embezzlement | 10 | 3 | 2 | 1 | | |
| | | Extortion/Blackmail | 1 | 1 | 0 | 0 | | |
| Arrest Overview | | Fraud | 65 | 7 | 2 | 0 | | |
| Arrest total | 974 | Gambling | 0 | 0 | 0 | 0 | | |
| % change from 2012 | -20.7 | Kidnapping | 2 | 1 | 1 | 0 | | |
| Adult arrest total | 846 | Pornography | 3 | 2 | 2 | 0 | | |
| Juvenile arrest total | 128 | Prostitution | 0 | 0 | 0 | 0 | | |
| | | Sodomy | 5 | 2 | 0 | 0 | | |
| Arrest Rate per | | Sexual Assault w/Object | | 3 | 0 | 0 | | |
| 100,000 population | 4158.3 | Fondling | 20 | 15 | 2 | 1 | | |
| | | Incest | 0 | 0 | 0 | 0 | | |
| | | Statutory Rape | 4 | 3 | 2 | 0 | | |
| | | Stolen Property | 3 | 3 | 3 | 0 | | |
| | | Weapon Law Violation | 18 | 16 | 4 | 3 | | |
| | | Total Group "A" | 1,016 | 447 | 298 | 66 | | |

Total Offenses - 5 year trend







| | Ar | rests | |
|---------------------------|-------|----------|--|
| Group "B" Arrests | Adult | Juvenile | |
| Bad Checks | 6 | 0 | |
| Curfew/Vagrancy | 0 | 1 | |
| Disorderly Conduct | 29 | 2 | |
| DUI | 102 | 4 | |
| Drunkenness | 7 | 0 | |
| Family Offense-nonviolent | 4 | 0 | |
| Liquor Law Violation | 16 | 10 | |
| Peeping Tom | 0 | 0 | |
| Runaways | 0 | 7 | |
| Trespass | 11 | 0 | |
| All Other Offenses | 373 | 38 | |
| Total Group "B" | 548 | 62 | |

Agency/County Information