Agency 2013 Crime Report

Orofino Police Department

Population: 3,098 County: Clearwater

Offerise Overview	
 Offense total 	145
 % change from 2012 	30.6

% change from 2012 30.6# of cleared offenses 77Percent cleared 53.1

• Group "A" Crime Rate per 100,000 population 4680.4

 Summary based reporting crime rate per 100,000 population is calculated for other state crime comparisons only.

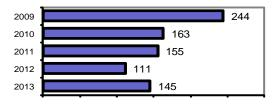
Arrest Overview

 Arrest total 	76
% change from 2012	-21.6
 Adult arrest total 	66
 Juvenile arrest total 	10

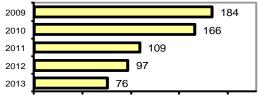
Arrest Rate per 100,000 population 2453.2

	Offe	nses	Arre	ests
Group "A" Offenses	# Reported	# Cleared	Adult	Juvenile
Murder	0	0	0	0
Negligent Manslaughter	0	0	0	0
Rape	1	1	1	0
Robbery	0	0	0	0
Aggravated Assault	6	4	3	1
Burglary	23	4	2	0
Larceny	44	23	7	3
Motor Vehicle Theft	0	0	0	0
Arson	0	0	0	0
Simple Assault	9	5	3	1
Intimidation	1	0	0	0
Bribery	0	0	0	0
Counterfeiting/Forgery	1	1	1	0
Vandalism	25	8	4	0
Drug/Narcotics	8	8	3	1
Drug Equipment	6	6	3	0
Embezzlement	0	0	0	0
Extortion/Blackmail	0	0	0	0
Fraud	5	1	0	0
Gambling	0	0	0	0
Kidnapping	0	0	0	0
Pornography	0	0	0	0
Prostitution	0	0	0	0
Sodomy	0	0	0	0
Sexual Assault w/Object	0	0	0	0
Fondling	0	0	0	0
Incest	0	0	0	0
Statutory Rape	0	0	0	0
Stolen Property	14	14	0	0
Weapon Law Violation	2	2	0	0
Total Group "A"	145	77	27	6

Total Offenses - 5 year trend



Total Arrests - 5 year trend



	Arrests		
Group "B" Arrests	Adult	Juvenile	
Bad Checks	0	0	
Curfew/Vagrancy	0	0	
Disorderly Conduct	9	0	
DUI	13	0	
Drunkenness	0	0	
Family Offense-nonviolent	0	0	
Liquor Law Violation	1	0	
Peeping Tom	0	0	
Runaways	0	2	
Trespass	0	0	
All Other Offenses	16	2	
Total Group "B"	39	4	

Agency 2013 Crime Report

Clearwater County Sheriff

Population: 5,520 County: Clearwater

Offense ()verview

 Offense total 	348
% change from 2012	45.0
# of cleared offenses	115
 Percent cleared 	33.0

- Group "A" Crime Rate per 100,000 population 6304.3
- Summary based reporting crime rate per 100,000 population is calculated for other state crime comparisons only. 2300.7

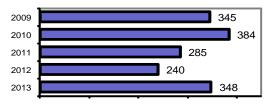
Arrest Overview

 Arrest total 	190
% change from 2012	13.8
 Adult arrest total 	177
 Juvenile arrest total 	13

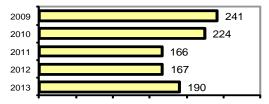
Arrest Rate per 100,000 population 3442.0

	Offenses		Offenses Arrests		ests
Group "A" Offenses	# Reported	# Cleared	Adult	Juvenile	
Murder	0	0	0	0	
Negligent Manslaughter	0	0	0	0	
Rape	0	0	0	0	
Robbery	0	0	0	0	
Aggravated Assault	11	8	2	0	
Burglary	20	0	0	0	
Larceny	86	10	7	0	
Motor Vehicle Theft	7	4	1	1	
Arson	3	0	0	0	
Simple Assault	45	24	13	1	
Intimidation	39	12	3	0	
Bribery	0	0	0	0	
Counterfeiting/Forgery	4	2	3	0	
Vandalism	36	7	4	1	
Drug/Narcotics	35	21	11	2	
Drug Equipment	32	23	8	1	
Embezzlement	0	0	0	0	
Extortion/Blackmail	0	0	0	0	
Fraud	13	0	0	0	
Gambling	0	0	0	0	
Kidnapping	0	0	0	0	
Pornography	0	0	0	0	
Prostitution	0	0	0	0	
Sodomy	0	0	0	0	
Sexual Assault w/Object	0	0	0	0	
Fondling	11	0	0	0	
Incest	0	0	0	0	
Statutory Rape	0	0	0	0	
Stolen Property	1	1	0	0	
Weapon Law Violation	5	3	1	0	
Total Group "A"	348	115	53	6	

Total Offenses - 5 year trend



Total Arrests - 5 year trend



	Arrests	
Group "B" Arrests	Adult	Juvenile
Bad Checks	0	0
Curfew/Vagrancy	0	0
Disorderly Conduct	7	0
DUI	31	0
Drunkenness	1	0
Family Offense-nonviolent	1	0
Liquor Law Violation	12	5
Peeping Tom	0	0
Runaways	0	0
Trespass	10	0
All Other Offenses	62	2
Total Group "B"	124	7

Agency 2013 Crime Report

Clearwater County Total

Population: 8,618 County: Clearwater

Offense Overview	
 Offense total 	493
% change from 2012	40.5
# of cleared offenses	192
 Percent cleared 	38.9
Group "A" Crime Rate per 100,000 population	5720.6

 Summary based reporting crime rate per 100,000 population is calculated for other state crime comparisons only. 2332.3

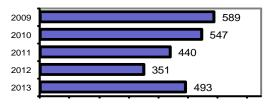
Arrest Overview

 Arrest total 	266
% change from 2012	0.8
 Adult arrest total 	243
 Juvenile arrest total 	23

• Arrest Rate per 100,000 population 3086.6

	Offenses		Arre	ests
Group "A" Offenses	# Reported	# Cleared	Adult	Juvenile
Murder	0	0	0	0
Negligent Manslaughter	0	0	0	0
Rape	1	1	1	0
Robbery	0	0	0	0
Aggravated Assault	17	12	5	1
Burglary	43	4	2	0
Larceny	130	33	14	3
Motor Vehicle Theft	7	4	1	1
Arson	3	0	0	0
Simple Assault	54	29	16	2
Intimidation	40	12	3	0
Bribery	0	0	0	0
Counterfeiting/Forgery	5	3	4	0
Vandalism	61	15	8	1
Drug/Narcotics	43	29	14	3
Drug Equipment	38	29	11	1
Embezzlement	0	0	0	0
Extortion/Blackmail	0	0	0	0
Fraud	18	1	0	0
Gambling	0	0	0	0
Kidnapping	0	0	0	0
Pornography	0	0	0	0
Prostitution	0	0	0	0
Sodomy	0	0	0	0
Sexual Assault w/Object	0	0	0	0
Fondling	11	0	0	0
Incest	0	0	0	0
Statutory Rape	0	0	0	0
Stolen Property	15	15	0	0
Weapon Law Violation	7	5	1	0
Total Group "A"	493	192	80	12

Total Offenses - 5 year trend



Total Arrests - 5 year trend



	Arrests	
Group "B" Arrests	Adult	Juvenile
Bad Checks	0	0
Curfew/Vagrancy	0	0
Disorderly Conduct	16	0
DUI	44	0
Drunkenness	1	0
Family Offense-nonviolent	1	0
Liquor Law Violation	13	5
Peeping Tom	0	0
Runaways	0	2
Trespass	10	0
All Other Offenses	78	4
Total Group "B"	163	11