# Crimes Against Persons

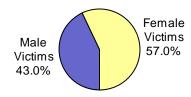


### Statewide Profile

Data counts represent the number of victims within a reported incident.

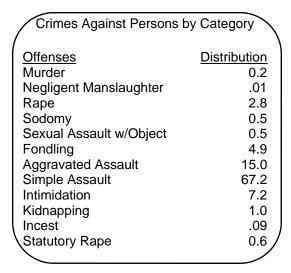
Crimes Against Pe	ersons
Offenses Reported Change from 2012	16,867 -3.7%
Rate per 100,000*	1046.6
Total Arrests	6,985

### Crimes Against Persons in 2013 Gender Comparison

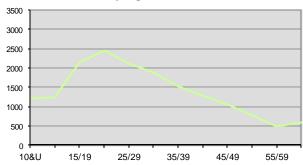


22.2% of victims of crimes against persons were under 18 years of age.

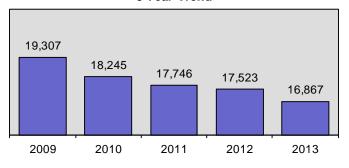
Most frequent month of crime occurrence was July; least frequent was December.



### Victims of Crimes Against Persons by Age in 2013



### Total Crimes Against Persons 5 Year Trend



### Victims by Age and Gender

		Neg. Man-			Sex. Asslt.			Agg.	Simple	Intimi-		Stat.	1
Age	Murder	Slaughter	Rape	Sodomy	w/Object	Fondle	Kidnap	Assault		dation	Incest	Rape	Total
10 & Under													
Male	1	0	1	18	6	102	11	51	374	19	0	0	583
Female	l ol	o	14	12	22	228	7	44	277	17	3	l ol	624
11/12													
Male	0	0	0	5	1	19	1	31	190	11	0	0	258
Female	l ől	o o	9	4	8	59	3	11	128	12	1	3	238
13/14		0	- 3	-	J	- 00			120	12			
Male	o	0	2	2	1	21	0	28	208	21	2	1	286
Female			42	1	3						3	21	
	0	0	42	1	3	136	9	24	204	19	3	21	462
15								4.4	447	4.0			400
Male .	0	0	0	1	0	14	2	14	117	10	0	2	160
Female	0	0	45	2	5	76	4	9	102	15	1	29	288
16													
Male	0	0	0	4	0	6	0	21	139	8	0	2	180
Female	0	0	38	4	8	41	4	7	125	13	1	27	268
17													
Male	0	0	0	4	0	6	0	23	103	8	0	1	145
Female	0	0	31	0	5	32	6	14	115	21	0	20	244
18/19													
Male	0	0	0	5	0	3	1	86	225	16	0	o	336
Female	o	0	51	0	4	15	12	61	333	36	0	0	512
20/24		Ü	0.	Ü		10	12	01	000			U	0.2
Male	2	1	1	10	1	4	6	223	700	38	0	0	986
Female	2	0	73	3	9	21	17	234	991		0		1,467
		U	73	3	9	21	17	234	991	117	U	U	1,467
25/29			0		0	_		400	004				055
Male	3	0	0	1	2	2	4	162	631	50	0	0	855
Female	1	0	43	2	5	9	15	173	894	129	1	0	1,272
30/34													
Male	1	0	0	1	0	0	3	142	570	50	0	0	767
Female	1	0	48	1	2	6	16	171	781	92	1	0	1,119
35/39													
Male	1	1	0	0	0	0	1	101	489	41	0	0	634
Female	0	0	25	0	3	4	11	133	652	60	0	0	888
40/44													
Male	1	0	0	0	0	1	0	119	422	49	0	0	592
Female	2	0	15	3	2	2	7	103	484	74	0	0	692
45/49					_	_	-						
Male	0	0	0	2	0	1	1	105	339	39	0	0	487
Female	2	0	11	0	0	3		91	385	54	0		554
50/54		U		U	U	3	U	31	303	34	0	U	337
Male			0	_		4		70	265	24	0		262
	0	0	0	0	0	1	1	72	265	24		0	363
Female	0	0	8	0	0	2	3	56	287	42	0	0	398
55/59													
Male .	4	0	0	0	0	0	0	51	173	21	0	0	249
Female	2	0	5	0	0	1	4	28	165	33	0	0	238
60/Over													
Male	4	0	0	0	0	0		58	206	38	0	0	307
Female	0	0	6	1	0	6	1	42	200	35	0	0	291
Unk Age													
Male	0	0	0	0	0	2	1	10	22	0	0	0	35
Female	0	0	1	0	0	2		13	12	1	0		31
Total													
Male	17	2	4	53	11	182	33	1,297	5,173	443	2	6	7,223
Female	10	0	465		76				6,135	770			9,586
i ciriale	10	U	+03		70	043	129	1,414	0,100	110	<u> </u>	100	3,300

Note: chart does not reflect 58 victim counts due to "gender unknown".

### Victim Injury by Type

Up to five different types of injuries can be entered for each victim.

			Severe	Other			
Offense	Broken Bones	Internal	Lacerations	Major	Loss of Teeth	Unconscious	Minor
Rape	1	16	2	7	0	3	106
Sodomy	0	5	0	2	0	0	15
Sexual Assault w/Object	0	3	0	1	0	0	11
Fondling	1	7	1	1	1	1	60
Aggravated Assault	154	163	218	217	23	115	772
Kidnapping/Abduction	5	9	5	7	0	4	49
Total	161	203	226	235	24	123	1,013

# Type of Weapon Used in Commission of Crime

Up to three different types of injuries can be entered for each offense.

	Hand	Rifle/	Other	Firearm		Blunt			Fire/			
Offense	Gun	Shotgun	Firearm	(unk type)	Knife	Object	Vehicle	Personal	Explosive	Drug	Asphyx.	Other
Murder	10	1	0	3	3	2	0	4	0	1	1	2
Neg. Manslaughter	1	0	0	0	1	0	0	0	0	0	0	0
Rape	2	0	0	0	6	0	0	427	0	5	0	25
Sodomy	1	0	0	0	1	1	0	74	0	1	0	2
Sexual Assault w/Obj	0	0	0	0	1	0	0	66	0	0	0	16
Fondling	1	0	0	0	0	1	0	574	0	1	0	38
Aggravated Assault	165	56	26	52	405	215	124	831	14	6	198	249
Kidnapping/Abduction	10	3	1	2	5	3	2	82	0	0	2	13
Total	190	60	27	57	422	222	126	2,058	14	14	201	345

### Idaho Victims by Race/Ethnicity

			American					
			Indian/				Non	
Offense	White	Black	Alaskan Native	Asian	Unk	Hispanic	Hispanic	Unk
Murder	24	1	0	1	1	2	22	3
Negligent Manslaughter	2	0	0	0	0	1	1	0
Rape	414	4	4	2	45	36	386	47
Sodomy	78	0	1	1	7	3	76	8
Sexual Assault w/Object	78	0	1	0	8	4	75	8
Fondling	715	5	7	0	104	95	605	131
Aggravated Assault	2,187	53	42	11	228	256	2,009	256
Simple Assault	9,938	192	213	47	951	1,136	9,055	1,150
Intimidation	1,050	17	10	12	132	72	995	154
Kidnapping/Abduction	145	2	1	1	13	15	130	17
Incest	8	1	1	0	3	0	11	2
Statutory Rape	88	1	0	2	15	16	77	13
Total	14,727	276	280	77	1,507	1,636	13,442	1,789

# Relationship of Victim to Offender (s) by Offense

Count represents the victim's relationship to single or multiple offenders within each incident.

		Neg. Man-			Sex. Asslt.			Agg.	Simple	Intimi-		Stat.
Relationship	Murder	Slaughter	Rape	Sodomy	w/Object	Fondle	Kidnap	Asslt.	Asslt.	dation	Incest	Rape
Spouse	3	0	16	0	1	1	24	297	1,636	87	0	0
Common-law Spouse	1	0	1	0	0	0	6	48	208	17	0	0
Parent	2	0	0	0	1	0	3	75	582	23	0	0
Sibling	0	0	12	12	2	61	2	73	393	21	3	0
Child	0	0	6	3	9	86	19	121	828	20	3	0
Grandparent	0	0	0	0	0	0	1	13	44	1	0	0
Grandchild	0	0	1	1	1	42	2	4	43	3	0	0
In-Law	0	0	1	0	0	3	1	17	88	20	0	0
Stepparent	0	0	2	0	1	8	1	18	82	5	0	0
Stepchild	1	0	7	1	1	42	1	26	123	5	0	0
Stepsibling	0	0	3	3	1	11	0	4	5	1	2	0
Other Family	0	1	18	12	7	80	5	44	158	15	2	0
Acquaintance	9	0	154	26	25	177	29	518	2,423	324	2	34
Friend	1	0	58	6	11	86	7	89	447	44	0	16
Neighbor	0	0	8	3	7	19	3	76	211	90	0	0
Babysittee	0	0	1	0	0	0	0	1	20	0	0	2
Boy/Girlf riend	3	1	56	5	7	53	33	490	2,032	174	0	42
Child of Boy/Girlfriend	0	0	4	3	4	19	2	12	61	4	0	0
Homosexual Relation	0	0	0	1	1	1	0	18	67	5	0	0
Ex-Spouse	0	0	5	1	1	1	14	31	204	77	0	0
Employee	0	0	0	0	0	2	0	5	25	8	0	1
Employer	0	0	0	0	0	3	1	2	21	4	0	0
Otherwise Known	2	0	33	8	7	73	12	279	1,219	157	1	5
Unknow n	7	0	46	5	2	58	11	245	663	95	1	7
Stranger	2	0	52	5	5	38	31	556	1,144	132	0	0
Victim is Offender	0	0	0	5	2	14	2	120	1,561	36	0	0

# 2013 Idaho Crimes Against Persons

### Relational Category

 Intimate Partner Violence

 2012
 2013

 5,648
 5,669

up 0.4%

Intimate Partner Violence Victim Type Reported Distribution Spouse 2,065 36.4 Boy/Girlfriend 2,896 51.1 Common-law Spouse 281 5.0 Ex-Spouse 334 5.9 Homosexual Relation 93 1.6

Data counts indicate those relationships in which two individuals now have or have had an intimate relationship with one another.

 Violence Against Children
 down

 2012
 2013

 1,562
 1,532

Data counts indicate those relationships in which the offender is identified as having a parental, guardian, or caretaker role with the victim.

Violence Aga	inst Children	
Victim Type	Reported	<b>Distribution</b>
Child	1,095	71.5
Stepchild	207	13.5
Child of Boy/Girlfriend	109	7.1
Grandchild	97	6.3
Babysittee	24	1.6)

Family Violence

2012 2013
2,029 1,943 down
4.2%

Data counts indicate those relationships in which the victim and the offender are related by blood or marriage. Excluded are those relationships listed in another category.

F	amily Violence	
Victim Type Parent Sibling Other Family In-Law Stepparent Stepsibling Grandparent	Reported 686 579 342 130 117 30 59	Distribution 35.3 29.8 17.6 6.7 6.0 1.5 3.1

Other Relational Violence

2012 2013
5,509 4,975 9.7%

Data counts indicate those relationships that are not classified under the other categories listed above.

Other Rela	tional Violenc	e )
Victim Type Acquaintance Friend Neighbor Employee/Employer	Reported 3,721 765 417 72	<u>Distribution</u> 74.8 15.4 8.4 1.4
		/

# 2013 Idaho Crimes Against Persons

### 

Definition - The willful killing of one human being by another -

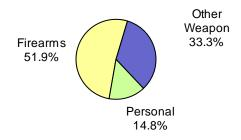
<u>Murder</u>	
Offenses Reported	27
Change from 2012	0%
Rate per 100,000*	1.7
(Total Arrests	19,

The classification of this offense is based solely on police investigation as opposed to the determination of a court, medical examiner, coroner, jury, or other judicial body. Deaths caused by negligence, suicide, accident, or justifiable homicide are not included in the offense of murder. Attempts and assaults to murder are classified as aggravated assaults and not as murder.

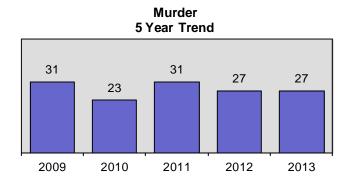
	Relationship of Victim to Offe	ender(s)
Acqu	aintance	33.3%
Intima	ate Partner	37.0%
Fami	ly Relationship	11.1%
,	ing relationships identified in another cate	egory)
Stran	ger	7.4%

59.2% of murder incidents occurred at a residence.

### Murder Incidents by Type of Weapons Used in 2013



Arrestee Information								
•	Ad	lult	Juvenile					
Race	Male	Female	Male	Female				
White	14	4	0	0				
Black	0	0	0	0				
Indian	0	1	0	0				
Asian	0	0	0	0				
Unknown	0	0	0	0				
Ethnicity								
Non Hispanic	11	4	0	0				
Hispanic .	2	1	0	0				
\Unknown	1	0	0	0 /				
		I		' /				



### Non-Consensual Sex Offenses

### Definition

Any sexual act directed against another person, forcible and/or against that person's will; or not forcible or against the person's will where the victim is incapable of giving consent -

### **Non-Consensual Offenses**

1.474
-7.0%
91.5
325

27.1% of non-consensual sex offense arrestees were juveniles.

### Relationship of Victim to Offender(s)

Family Relationship (excluding relationships identified in another category)	31.7%
Acquaintance	25.9%
Otherwise Known	8.2%
Friend	10.9%
Intimate Partner	10.2%
Stranger	6.8%

### Non-Consensual Sex Offenses Category

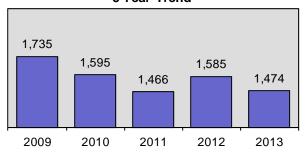
<u>Offenses</u>	<u>Distribution</u>
Rape	32.0
Sodomy	6.0
Sexual Assault w/Object	6.0
Fondling	56.0

27.5% of victims of non-consensual sex offenses were 10 years of age or younger.

### Arrestee Information

				\
	Α	Adult		venile
Race	Male	Female	Male	Female
White	219	6	74	6
Black	5	0	1	0
Indian	1	0	2	0
Asian	3	0	0	0
Unknown	6	0	5	0
Ethnicity				
Non Hispanic	177	6	72	6
Hispanic	46	0	6	0
Unknown	11	0	4	0/
		l		' /

# Total Non-Consensual Sex Offenses 5 Year Trend



### Rape

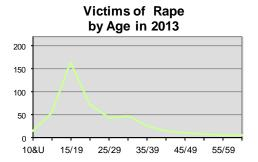
### Definition

- The carnal knowledge of a person, forcible and/or against that person's will; or not forcible or against the person's will where the victim is incapable of giving consent -

Rape	
Offenses Reported	
Change from 2012	2 1.0%
Rate per 100,000*	29.1
Total Arrests	88,

Attempts to rape are included in this category. Statutory rape (without force) is not included, having a classification of its own.

Ar	restee	Information	on	
	А	dult	Ju	enile/
Race	Male	Female	Male	Female
White	62	0	14	1
Black	3	0	0	0
Indian	0	0	0	0
Asian	3	0	0	0
Unknown	3	0	2	0
Ethnicity				
Non Hispanic	49	0	14	1
Hispanic	17	0	0	0
\Unknown	5	0	2	0
		•		' /

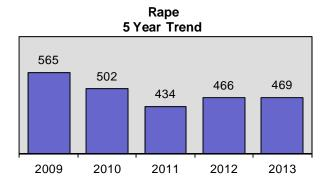


38.8% of rape victims were under 18 years of age.

Relationship of Victim to Offender	(s)
Acquaintance Otherwise Known Intimate Partner Friend Family Relationship	32.8% 7.0% 16.6% 12.4% 11.5%
(excluding relationships identified in another category)	

19.3% of rape arrestees were juveniles.

72.7% of rapes occurred at a residence.



### Sodomy

Definition - The oral or anal sexual intercourse with another person, forcible and/or against that person's will; or not forcible or against the person's will where the victim is incapable of giving consent -

<u>Sodomy</u>	)
Offenses Reported	87
Change from 2012	19.2%
Rate per 100,000*	5.4
Total Arrests	16)

37.5% of sodomy offense arrestees were juveniles.

Offender(s)
41.4%
29.9%
6.9%
6.9%
5.7%

Arr	estee I	nformatio	n	
	Α	dult	Ju	enile \
Race	Male	Female	Male	Female
White	9	1	5	0
Black	0	0	0	0
Indian	0	0	0	0
Asian	0	0	0	0
Unknown	0	0	1	0
Ethnicity Non Hispanic Hispanic Unknown	9 0 0	1 0 0	5 0 1	0 0 0
		l	'	

34.5% of sodomy victims were under 10 years old.

### Sexual Assault with an Object

Definition - To use an object or instrument (anything other than the offender's genitalia) to unlawfully penetrate the genital or anal opening of the body of another person, forcible and/or against that person's will; or not forcible or against the person's will where the victim is incapable of giving consent -

Sexual Assault w	/Object
Offenses Reported	87
Change from 2012	22.5%
Rate per 100,000*	5.4
Total Arrests	27)

15.4% of sexual assault with an object arrestees were juveniles.

Relationship of Victim to	Offender(s)
Family Relationship Acquaintance	31.0% 28.7%
Intimate Partner	11.5%
Friend	12.6%

Arrestee Information				
	Adult		Ju	venile
<u>Race</u>	Male	Female	Male	Female
White	21	0	8	1
Black	1	0	0	0
Indian	0	0	0	0
Asian	0	0	0	0
Unknown	0	0	1	0
Ethnicity Non Hispanic Hispanic Unknown	18 4 0	0 0 0	8 0 1	1 0
Cindiowii	١	ľ	'	ا ع

67.8% of sexual assault with an object victims were under 18 years old.

<sup>\*</sup> Adjusted population base: 1,611,676.

\*\*COMBRONSONESSONO CONTRACTO COMBRONSONESSONO DE COMBRONSONO CONTRACTOR CO

### **Fondling**

Definition - The touching of the private body parts of another person for the purpose of sexual gratification, forcible and/or against that person's will; or not forcible or against the person's will where the victim is incapable of giving consent -

(	<u>Fondling</u>	
l	Offenses Reported	831
l	Change from 2012	-14.8%
l	Change from 2012 Rate per 100,000*	51.6
l	Total Arrests	194
	(	,

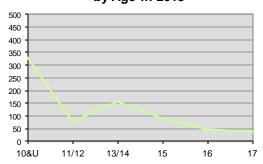
This offense is an element of rape, sodomy, and sexual assault with an object; therefore, only reported when it is the sole sex offense committed against a victim.

fender(s) \
42.4%
21.3%
8.8%
10.4%
6.7%)

39.7% of fondling victims were 10 years of age or younger.

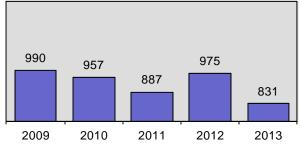
28.4% of fondling arrestees were juveniles.

# Juvenile Victims of Fondling by Age in 2013



Arrestee Information				
	А	Adult		enile '
Race White Black Indian Asian Unknown	Male 127 1 1 0 3	Female 5 0 0 0 0 0	Male 47 1 2 0 1	Female 4 0 0 0 0 0 0
Ethnicity Non Hispanic Hispanic Unknown	101 25 6	5 0 0	45 6 0	4 0 0





### Aggravated Assault

### Definition

- An unlawful attack by one person upon another wherein the offender uses a weapon or displays it in a threatening manner, or the victim suffers obvious severe or aggravated bodily injury involving apparent broken bones, loss of teeth, possible internal injury, severe laceration, or loss of consciousness -

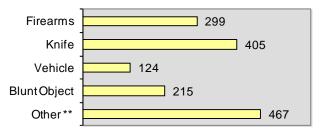
### **Aggravated Assault**

Offenses Reported	2,521
Change from 2012	0.4%
Rate per 100,000*	156.4
Total Arrests	1,316
\	

55.0% of aggravated assault incidents occurred at a residence.

Arrestee Information					
	А	Adult		Juvenile	
Race	Male	Female	Male	Female	
White	927	143	91	24	
Black	29	3	4	1	
Indian	23	9	0	1	
Asian	9	1	1	0	
Unknown	35	8	4	0	
<u>Ethnicity</u>					
Non Hispanic	802	140	77	21	
Hispanic .	169	15	16	5	
Unknown	52	9	7	1/	

# Aggravated Assault Incidents by Type of Weapons Used in 2013

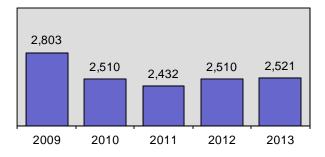


It is not necessary that a victim sustain an injury from an aggravated assault when the weapon used has the potential to cause serious personal injury. Attempted murders are included in this category.

Relationship of Victim to Offender(s)	
Intimate Partner	35.1%
Stranger	22.1%
Acquaintance	20.6%
Family Relationship	16.1%
(excluding relationships identified in another category)	
Otherwise Known	11.1%

9.6% of aggravated assault arrestees were juveniles.

# Aggravated Assault 5 Year Trend



\* Adjusted population base: 1,611,676. \*\*Other excludes personal (hand, fist, feet, etc.) weapon.

### Simple Assault

### Definition

- An unlawful physical attack by one person upon another where neither the offender displays a weapon, nor the victim suffers obvious severe or aggravated bodily injury involving apparent broken bones, loss of teeth, possible internal injury, severe laceration, or loss of consciousness -

### **Simple Assault**

Offenses Reported	11,341
Change from 2012	-3.7%
Rate per 100,000*	703.7
Total Arrests	4,959

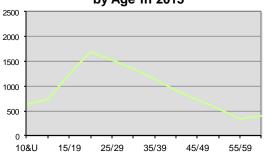
55.6% of simple assaults occurred at a residence.

### Relationship of Victim to Offender(s)

Intimate Partner	36.6% 21.4%
Acquaintance Family Relationship	21.4%
(excluding relationships identified in another category)	21.2/0
Victim/Offender	13.8%
Otherwise Known	10.7%

15.8% of simple assault arrestees were juveniles.

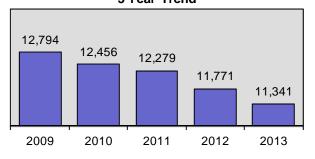
# Simple Assault Victims by Age in 2013



### Arrestee Information

	Adult		Juvenile	
Race White Black Indian Asian Unknown	Male 2,688 84 69 17	Female 1,075 19 36 11 50	Male 445 10 20 8 27	Female 240 6 8 0 19
Ethnicity Non Hispanic Hispanic Unknown	2,380 423 166	995 117 79	409 71 30	210 37 26

# Simple Assault 5 Year Trend



### Intimidation

### Definition

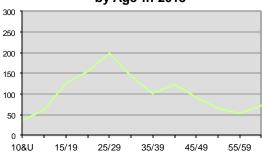
- To unlawfully place another person in reasonable fear of bodily harm through the use of threatening words and/or other conduct, but without displaying a weapon or subjecting the victim to actual physical attack -

<u>Intimidation</u>	
Offenses Reported	1,221
Change from 2012	-4.0%
Rate per 100,000*	75.8
Total Arrests	272

Intimidation can be made in person, by telephone, or in writing. Stalking incidents and bomb threats are included in this category.

Arrestee Information				
	Α	dult	Ju	venile
Race	Male	Female	Male	Female
White	162	38	28	5
Black	8	1	1	0
Indian	4	0	1	0
Asian	0	0	1	0
Unknown	12	4	5	0
<u>Ethnicity</u>				
Non Hispanic	156	33	29	4
Hispanic .	17	5	1	1
Unknown	13	5	6	9

# Victims of Intimidation by Age in 2013



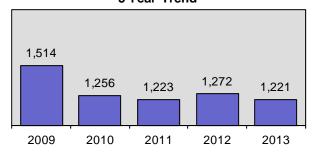
### Relationship of Victim to Offender(s)

Intimate Partner	29.5%
Acquaintance	26.5%
Otherwise Known	12.9%
Stranger	10.8%
Family Relationship	9.7%
(excluding relationships identified in another category)	,

15.1% of intimidation arrestees were juveniles.

53.4% of intimidation incidents occurred at a residence.

# Intimidation 5 Year Trend



### Kidnapping/Abduction

Definition

- The unlawful seizure, transportation, and/or detention of a person against his/her will, or a minor without the consent of his/her custodial parent(s) or legal guardian -

### Kidnapping/Abduction

Reported Offenses 162
Change from 2012 -23.6%
Rate per 100,000\* 10.1
Total Arrests 61

29.0% of kidnapping/ abduction victims were under 18 years old. money or property, kidnapping is a crime against persons. This offense includes not only kidnapping and abduction, but hostage taking as well. This category is intended to capture information on only the persons actually kidnapped or abducted, not those persons or organizations paying ransoms. Therefore, for each offense of kidnapping, the victims are only the persons taken or detained against their will.

Although the object of a kidnap may be to obtain

# Kidnapping/Abduction Victims by Age in 2013

/ / / / / / / / / / / / / / / / / / /				
	Adult		Juvenile	
Race	Male	Female	Male	Female
White	43	13	1	1
Black	0	0	0	0
Indian	1	0	0	0
Asian	0	0	0	0
Unknown	2	0	0	0
<u>Ethnicity</u>				
Non Hispanic	34	11	1	1
Hispanic	9	1	0	0
Unknown	3	1	0	0/
\		1		

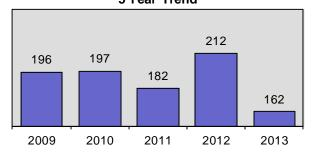
Arrestee Information

	<del>-/</del> -		
ļ.,		 	 

Relationship of Victim to Offe	ender(s)
Intimate Partner	47.5%
Acquaintance	17.9%
Child/Stepchild/Grandchild	16.0%
Otherwise Known	7.4%
Stranger	1.8%)

### Kidnapping/Abduction 5 Year Trend

65.4% of incidents of kidnapping/abduction were from a residence.



<sup>\*</sup> Adjusted population base: 1,611,676.

### Consensual Sex Offenses

### **Incest**

Offenses Reported 13
Change from 2012 -23.5%
Rate per 100,000\* 0.8
Total Arrests 3

### Incest

Definition - Non-forcible sexual intercourse with persons who are related to each other within the degrees wherein marriage is prohibited by law -

Relationship of Victim to C	Offender(s)
Sibling Child	38.5% 23.1%
Other Family Member	15.4%

Arrestee Information				
/	Adult		Juvenile	
Race	Male	Female	Male	Female
White	2	0	1	0
Black	0	0	0	0
Indian	0	0	0	0
Asian	0	0	0	0
Unknown	0	0	0	0
Ethnicity Non Hispanic Hispanic	2	0	1 0	0
Unknown	0	0	0	<i>º/</i>

### **Statutory Rape**

Offenses Reported 106
Change from 2012 -15.9%
Rate per 100,000\* 6.6
Total Arrests 28

Statutory age of consent in Idaho is 18 years of age.

### Statutory Rape

Definition - Non-forcible sexual intercourse with a person who is under the statutory age of consent -

Arrestee Information				
(	Adult		Juvenile	
Race	Male	Female	Male	Female
White	23	2	0	0
Black	3	0	0	0
Indian	0	0	0	0
Asian	0	0	0	0
Unknown	0	0	0	0
Ethnicity				
Non Hispanic	22	2	0	0
Hispanic	4	0	0	0
Unknown	0	0	0	0/
		I		' /

<sup>\*</sup> Adjusted population base: 1,611,676.