
# Crimes Against Society

※公共局部运输数本公共高前小公司小运输集局下办公公运输管部委会高数包围委会高数包围委委高数条条条数数数公支委员和高品之公公公案数据后下部公示高数数公式数数面条数数公式



#### Statewide Profile

Data counts represent each offense within a reported crime incident.

#### Crimes Against Society

Offenses Reported	17,700
Change from 2012	9.4%
Rate per 100,000*	1,098.2
Total Arrests	10,619
<b>`</b>	

Society Crime Locations "Top Five" Highway/Road Residence School Parking Lot/Garage Hotel/Motel "Crimes Against Society" represent society's prohibition against engaging in certain types of activity. For reporting purposes under the UCR/NIBRS rules and guidelines, all victims of crimes against society are classified as "society" victims. Individual data on persons directly and/or indirectly affected by a crime against society, such as pornography, is not collected.

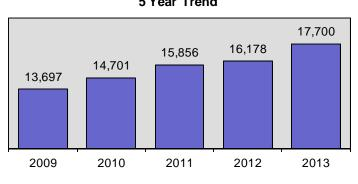
<b>`</b>	
	Crimes Agair
	Offenses
	Drug/Narcotic Violatio
	Drug Equipment Viola
	Weapon Law Violatio
	Pornography/Obscen
	Prostitution Offenses
	Gambling Offenses

Most frequent month of crime occurrence was March; least frequent was January.

69.9% of society crime incidents indicated suspect(s) used alcohol and/or drugs during commission of crime.

Crimes Against Society	Category
Offenses	<b>Distribution</b>
Drug/Narcotic Violation	49.4
Drug Equipment Violation	44.4
Weapon Law Violations	5.4
Pornography/Obscene Material	0.6
Prostitution Offenses	0.2
Gambling Offenses	.07
$\mathbf{X}$	

Type of Criminal Ac	ctivity
Activity	<b>Distribution</b>
Possessing/Concealing	91.5
Using/Consuming	18.0
Distributing/Selling	5.0
Transporting/Importing	2.1
Buying/Receiving	0.7
Cultivation/Manufacturing	0.5
Operating/Promoting	0.3
Exploiting Children	0.2 /
$\mathbf{X}$	



#### Total Crimes Against Society 5 Year Trend

\* Adjusted population base: 1,611,676.

Crimes Against Society

#### 2013 Crimes Against Society

#### 

#### **Drug/Narcotic Violations**

- The unlawful cultivation, manufacture, distribution, sale, purchase, use, possession, transportation, or importation of any controlled drug or narcotic substance -

#### Drug/Narcotic Violations

Offenses Reported	8735
Change from 2012	8.7%
Rate per 100,000*	542.0
Total Arrests	7,611

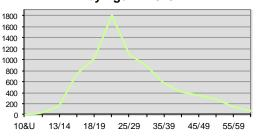
37.4% of adult drug/narcotic arrests were between the ages of 18-24 years of age.

73.7% of drug/narcotic violation incidents indicated suspect(s) used alcohol and/or drugs during commission of crime.

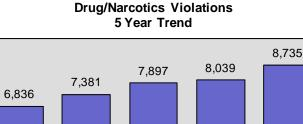
Type of Criminal Activity			
Activity	Distribution		
Possessing/Concealing	89.3		
Using/Consuming	18.2		
Distributing/Selling	9.0		
Transporting/Importing	2.4		
Buying/Receiving	1.0		
Cultivating/Manufacturing	0.8		
Operating/Promoting	0.1		
Exploiting Children	0.01		

12.0% of drug/narcotic arrestees were juveniles.

#### Drug/Narcotic Arrests by Age in 2013



Arrestee Information					
	Ac	dult	Juvenile		
<u>Race</u>	Male	Female	Male	Female	
White	4312	1522	593	200	
Black	135	19	11	3	
Indian	64	33	16	9	
Asian	24	7	4	1	
Unknown	436	126	64	11	
Ethnicity					
Non Hispanic	3861	1414	500	178	
Hispanic	608	132	115	32	
Unknown	502	161	73	14	



\* Adjusted population base: 1,611,676.

2010

2009

Crimes Against Society

```
page 50
```

2011

2012

2013

2013 Crime In Idaho

Definition

#### 2013 Drug/Narcotic Violations

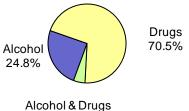
#### 

#### Usage of Drugs and/or Alcohol

20.5% of the total Group "A" incidents reported in 2013 indicated drug and/or alcohol usage during the commission of a crime.

2.1% increase from last year's suspected drug and/or alcohol usage during the commission of Group "A" incidents.

#### Drug/Alcohol Usage in 2013





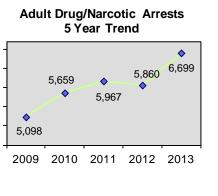
#### Reported Group "A" Incidents in which the Offender (s) was Suspected of Using Drugs and/or Alcohol in the Commission of the Crime

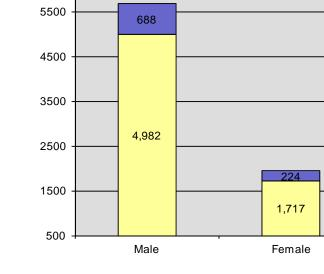
	Suspected of	Suspected of	Suspected of Using	Total Incidents of	Suspected
Group "A" Offenses	Using Alcohol	Using Drugs	Drugs and Alcohol	Suspected Usage	Usage %
Murder	3	1	1	5	18.5%
Forcible Rape	92	30	14	136	29.0%
Robbery	8	11	1	20	9.3%
Aggravated Assault	530	103	23	656	26.0%
Burglary/B & E	72	80	5	157	2.4%
Larceny/Theft Offenses	229	181	9	419	1.9%
Motor Vehicle Theft	38	15	2	55	3.6%
Arson	6	1	0	7	3.7%
Simple Assault	1,718	228	55	2,001	17.6%
Intimidation	59	15	5	79	6.5%
Bribery	0	0	0	0	0.0%
Counterfeiting/Forgery	1	11	0	12	1.5%
Destruction of Property	283	64	13	360	3.6%
Drug/Narcotic	423	5,694	319	6,436	73.7%
Drug Equipment	400	4,937	305	5,642	71.8%
Embezzlement	0	0	0	0	0.0%
Extortion/Blackmail	0	1	0	1	4.0%
Fraud Offenses	19	17	0	36	0.9%
Gambling Offenses	2	0	0	2	16.7%
Kidnapping/Abduction	18	6	3	27	16.7%
Pornography	0	2	0	2	1.8%
Prostitution	1	0	0	1	3.5%
Forcible Sodomy	7	3	2	12	13.8%
Sexual Assault w/Obj.	6	3	2	11	12.6%
Forcible Fondling	24	8	3	35	4.2%
Incest	0	0	0	0	0.0%
Statutory Rape	6	1	0	7	6.6%
Stolen Property	9	43	2	54	11.8%
Weapon Law	122	124	10	256	26.7%

Crimes Against Society

2013 Crime In Idaho

#### 2013 Drug/Narcotic Violations



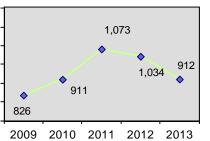


Adult

Juvenile

Drug/Narcotic Arrests by Gender in 2013

Juvenile Drug/Narcotics Arrests 5 Year Trend





Type of Drug	2013 Measurements	2012 Measurements
"Crack"	52.3 grams	220.1 grams
Cocaine	138.7 lbs	1051.8 grams
Hashish	1,138.3 grams	1394.1 grams
Heroin	972.6 grams	348.4 grams
Marijuana	1,342.1 lbs; 5,673 plants	1,667.9 lbs; 5,114 plants
LSD	2.0 grams; 10,218.5 du	1.5 lbs
Amphetamines &		
Methamphetamines	140.4 lbs; 755.1 du	67 lbs; 553.3 du
Morphine	71.5 grams	25.4 grams
Opium	11 plants; 24.5 du	9 plants; 63.5 du
Barbituates	310 du	90 du
Other Hallucinogens	35.9 lbs; 876.8 du	103.2 lbs; 414.8 du
Other Narcotics	3,034.3 grams; 5,884.6 du	527.4 grams; 7,457.7 du
Other Stimulants	633.9 grams; 200 du	98.3 grams; 12,741.5 du
Other Depressants	684.3 du; 2.1 lbs	1,011 du
Other Drugs	5.3 lbs	14.4 lbs
Unknown Drug Type	6.5 lbs; 662.8 du	15.9 lbs; 1,620.5 du

Crimes Against Society

2013 Crime In Idaho

#### 

#### **Drug Equipment Violations**

Definition

-The unlawful manufacture, sale, purchase, possession, or transportation of equipment or devices utilized in preparing and/or using drugs or narcotics -

Drug Equipment ViolationsOffenses Reported7858Change from 201213.3%Rate per 100,000\*487.6Total Arrests2,491

This offense includes the operation of "meth labs." Seized materials used to produce any illegal controlled substance would be classified under drug equipment violation.

Estimated Value of Drug Equipment Seized		
	pment Seized	
2009	\$56,516	
2010	\$58,694	
2011	\$63,892	
2012	\$105,831	
2013	\$67,494	

Type of Criminal Ac	tivity
Activity	Distribution
Possessing/Concealing	96.3
Using/Consuming	18.3
Transporting/Importing	1.9
Distributing/Selling	1.1
Buying/Receiving	0.3
Cultivating/Manufacturing	0.2
Operating/Promoting	0.2
Exploiting Children	0.01/
$\mathbf{X}$	

71.8% of drug equipment incidents indicated suspect(s) used alcohol and/or drugs during commission of crime.

Arrestee Information									
(	A	dult	Juvenile						
Race	Male	Female	Male	Female					
White	1,358	538	225	84					
Black	33	6	2	1					
Indian	23	18	7	2					
Asian	6	4	1	2 2					
Unknown	110	41	19	7					
<u>Ethnicity</u>									
Non Hispanic	1,219	520	200	78					
Hispanic	174	37	34	10					
Unknown	137	50	20	8/					
$\mathbf{i}$	-								

14% of drug equipment arrestees were juveniles.

#### **Gambling Offenses**

Definition

 Unlawfully bet or wager money or something else of value; assist, promote, or operate a game of chance for money or some other stakes; possess or transmit wagering information; manufacture, sell, purchase, possess, or transport gambling equipment, devices, or goods; or tamper with the outcome of a sporting event or contest to gain a gambling advantage -

Gambling Offenses
-------------------

Offenses Reported	12
Change from 2012	300%
Rate per 100,000*	0.7
(Total Arrests	32,
Total Arrests	011

# Gambling Offenses by CategoryClassificationReportedOperating/Promoting/Assisting0Gambling Equipment0Betting/Wagering12

\* Adjusted population base: 1,611,676.

## Pornography/Obscene Material

Definition

- The violation of laws or ordinances prohibiting the manufacturing, publishing, sale, purchase, or possession of sexually explicit material, i.e., literature, photographs, etc. -

#### Pornography/Obscene Material

Offenses Reported	108
Change from 2012	-16.9%
Rate per 100,000*	6.7
Total Arrests	35 /

Type of Criminal A	Activity
<u>Activity</u>	<b>Distribution</b>
Possessing/Concealing	51.9
Exploiting Children	28.7
Distributing/Selling	12.0
Cultivating	9.2
Transporting	3.7
Using/Consuming	3.7
Operating/Promoting	2.8
Buying/Receiving	1.9 /

Arrestee Information				
	Adult		Juvenile	
<u>Race</u> White Black Indian Asian Unknown	Male 21 0 0 2	Female 2 0 0 0 0	Male 7 1 0 0 0	Female 2 0 0 0 0
<u>Ethnicity</u> Non Hispanic Hispanic Unknown	20 1 2	2 0 0	6 2 0	2 0 0

15.7% of pornography/obscene material incidents were classified as computer crime.

#### **Prostitution Offense**

	Definition
-	To unlawfully engage in or promote sexual activities for profit -

#### Prostitution Offenses

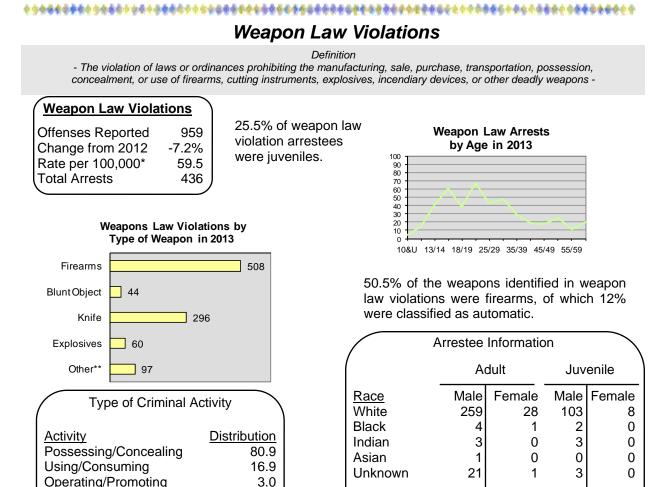
Offenses Reported28Change from 2012-20%Rate per 100,000\*1.7Total Arrests14

These offenses are categorized under two types of criminal activity: 1) Prostitution, which is to unlawfully engage in sexual relations for profit. 2) Assisting/promoting prostitution, which is defined as to solicit customers or transport persons for prostitution purposes; to own, manage, or operate a dwelling or other establishment for the purpose of providing a place where prostitution is performed; or to otherwise assist or promote prostitution.

Prostitution Offenses by Category		
<b>Classification</b>	<b>Reported</b>	
Prostitution	23	
Assisting/Promote	5	

Arrestee Information				
	Ad	dult	Juv	enile
<u>Race</u> White Black Indian Asian Unknown	Male 2 3 0 0 0	Female 5 2 0 1 0	Male 1 0 0 0	Female 0 0 0 0 0 0
<u>Ethnicity</u> Non Hispanic Hispanic Unknown	4 0 1	7 0 1	1 0 0	0 0

\* Adjusted population base: 1,611,676.



Weapon Law Violations 5 Year Trend

Ethnicity

Hispanic

Unknown

Non Hispanic

205

56

27

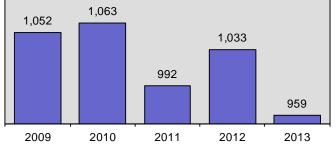
1.2

0.8

0.5

0.3

0.0



\* Adjusted population base: 1,611,676. \*\* Other excludes personal (hand, fist, feet, etc.) weapon.

Crimes Against Society

Transporting/Importing

Buying/Receiving

Distributing/Selling

Exploiting Children

Cultivating/Manufacturing

page 55

2013 Crime In Idaho

93

15

3

5

2

28

0

2