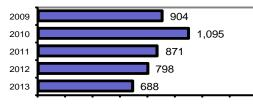
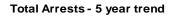
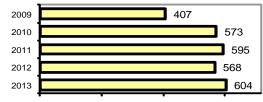
Agency 2013 Crime Report						
₽\$₩₽₽₽₽₽₽\$						
				•	ation:	13,644
Mountain Home Police Department				Cou	inty:	Elmore
			Offe	nses	Arre	ests
		Group "A" Offenses	# Reported	# Cleared	Adult	Juvenile
		Murder	1	1	1	0
Offense Overview		Negligent Manslaughter	0	Ó	Ó	0
Offense total	688	Rape	8	2	3	Ō
<ul> <li>% change from 2012</li> </ul>	-13.8	Robbery	0	0	0	0
<ul> <li># of cleared offenses</li> </ul>	275	Aggravated Assault	27	19	16	1
<ul> <li>Percent cleared</li> </ul>	40.0	Burglary	24	2	3	0
		Larceny	176	39	32	14
<ul> <li>Group "A" Crime Rate</li> </ul>		Motor Vehicle Theft	3	2	3	0
per 100,000 population	5042.5	Arson	3	1	1	0
		Simple Assault	185	110	62	3
<ul> <li>Summary based reportin</li> </ul>	g	Intimidation	7	5	3	1
crime rate per 100,000		Bribery	0	0	0	0
population is calculated		Counterfeiting/Forgery	5	0	0	0
for other state crime		Vandalism	78	15	5	3
comparisons only.	1773.7	Drug/Narcotics	41	31	21	6
		Drug Equipment	43	34	8	1
		Embezzlement	3	1	0	0
		Extortion/Blackmail	0	0	0	0
Arrest Overview		Fraud	57	2	1	0
<ul> <li>Arrest total</li> </ul>	604	Gambling	0	0	0	0
<ul> <li>% change from 2012</li> </ul>	6.3	Kidnapping	0	0	0	0
<ul> <li>Adult arrest total</li> </ul>	481	Pornography	1	0	0	0
<ul> <li>Juvenile arrest total</li> </ul>	123	Prostitution	0	0	0	0
		Sodomy	2	0	0	0
<ul> <li>Arrest Rate per</li> </ul>		Sexual Assault w/Object		0	0	0
100,000 population	4426.9	Fondling	13	8	2	0
		Incest	0	0	0	0
		Statutory Rape	3	0	0	0
		Stolen Property	2	1	2	0
		Weapon Law Violation	5	2	1	1
		Total Group "A"	688	275	164	30

#### Total Offenses - 5 year trend







	Arrests		
Group "B" Arrests	Adult	Juvenile	
Bad Checks	0	0	
Curfew/Vagrancy	0	28	
Disorderly Conduct	20	0	
DUI	86	1	
Drunkenness	0	0	
Family Offense-nonviolent	0	0	
Liquor Law Violation	43	15	
Peeping Tom	0	0	
Runaways	0	22	
Trespass	4	0	
All Other Offenses	164	27	
Total Group "B"	317	93	

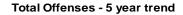
Agency/County Information

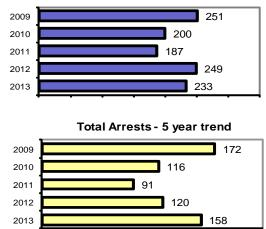
#### Agency 2013 Crime Report

# **Elmore County Sheriff**

Population:	12,429
County:	Elmore

		Offe	enses	Δrr	ests
	Group "A" Offenses	# Reported	# Cleared	Ant	Juvenile
	Murder	1	1	0	0
Offense Overview	Negligent Manslaughter	0	0	0	0
Offense total 23		2	1	0	0
• % change from 2012 -6.		0	0	0	0
# of cleared offenses		9	6	7	0
• Percent cleared 47.		11	2	0	0
	Larceny	50	4	1	0
<ul> <li>Group "A" Crime Rate</li> </ul>	Motor Vehicle Theft	4	0	0	0
per 100,000 population 1874.	S Arson	2	0	0	0
	Simple Assault	28	20	13	0
<ul> <li>Summary based reporting</li> </ul>	Intimidation	9	1	0	0
crime rate per 100,000	Bribery	0	0	0	0
population is calculated	Counterfeiting/Forgery	1	1	0	0
for other state crime	Vandalism	19	1	0	0
comparisons only. 635.	Drug/Narcotics	43	36	33	0
	Drug Equipment	37	32	5	0
	Embezzlement	0	0	0	0
	Extortion/Blackmail	0	0	0	0
Arrest Overview	Fraud	7	0	0	0
Arrest total 15	3 Gambling	0	0	0	0
• % change from 2012 31.	/ Kidnapping	1	1	1	0
Adult arrest total     15	Pornography	2	1	0	0
<ul> <li>Juvenile arrest total</li> </ul>	Prostitution	0	0	0	0
	Sodomy	0	0	0	0
<ul> <li>Arrest Rate per</li> </ul>	Sexual Assault w/Object	0	0	0	0
100,000 population 1271.	2 Fondling	1	1	1	0
	Incest	0	0	0	0
	Statutory Rape	1	0	0	0
	Stolen Property	1	1	1	0
	Weapon Law Violation	4	2	0	0
	Total Group "A"	233	111	62	0





	Arrests	
Group "B" Arrests	Adult	Juvenile
Bad Checks	0	0
Curfew/Vagrancy	0	0
Disorderly Conduct	10	0
DUI	37	0
Drunkenness	0	0
Family Offense-nonviolent	1	0
Liquor Law Violation	8	1
Peeping Tom	0	0
Runaways	0	4
Trespass	2	0
All Other Offenses	31	2
Total Group "B"	89	7

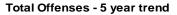
Agency/County Information

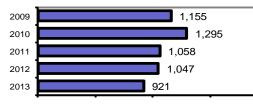
### Agency 2013 Crime Report

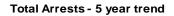
## Elmore County Total

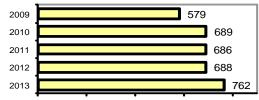
Population:	26,073
County:	Elmore

			Offe	nses	Arre	ests
		Group "A" Offenses	# Reported	# Cleared	Adult	Juvenile
		Murder	2	2	1	0
Offense Overview		Negligent Manslaughter	0	0	0	0
<ul> <li>Offense total</li> </ul>	921	Rape	10	3	3	0
<ul> <li>% change from 2012</li> </ul>	-12.0	Robbery	0	0	0	0
<ul> <li># of cleared offenses</li> </ul>	386	Aggravated Assault	36	25	23	1
<ul> <li>Percent cleared</li> </ul>	41.9	Burglary	35	4	3	0
		Larceny	226	43	33	14
<ul> <li>Group "A" Crime Rate</li> </ul>		Motor Vehicle Theft	7	2	3	0
per 100,000 population	3532.4	Arson	5	1	1	0
		Simple Assault	213	130	75	3
<ul> <li>Summary based reportir</li> </ul>	ng	Intimidation	16	6	3	1
crime rate per 100,000		Bribery	0	0	0	0
population is calculated		Counterfeiting/Forgery	6	1	0	0
for other state crime		Vandalism	97	16	5	3
comparisons only.	1231.2	Drug/Narcotics	84	67	54	6
		Drug Equipment	80	66	13	1
		Embezzlement	3	1	0	0
		Extortion/Blackmail	0	0	0	0
Arrest Overview		Fraud	64	2	1	0
<ul> <li>Arrest total</li> </ul>	762	Gambling	0	0	0	0
<ul> <li>% change from 2012</li> </ul>	10.8	Kidnapping	1	1	1	0
<ul> <li>Adult arrest total</li> </ul>	632	Pornography	3	1	0	0
<ul> <li>Juvenile arrest total</li> </ul>	130	Prostitution	0	0	0	0
		Sodomy	2	0	0	0
<ul> <li>Arrest Rate per</li> </ul>		Sexual Assault w/Object	1	0	0	0
100,000 population	2922.6	Fondling	14	9	3	0
		Incest	0	0	0	0
		Statutory Rape	4	0	0	0
		Stolen Property	3	2	3	0
		Weapon Law Violation	9	4	1	1
		Total Group "A"	921	386	226	30









	Arrests		
Group "B" Arrests	Adult	Juvenile	
Bad Checks	0	0	
Curfew/Vagrancy	0	28	
Disorderly Conduct	30	0	
DUI	123	1	
Drunkenness	0	0	
Family Offense-nonviolent	1	0	
Liquor Law Violation	51	16	
Peeping Tom	0	0	
Runaways	0	26	
Trespass	6	0	
All Other Offenses	195	29	
Total Group "B"	406	100	

Agency/County Information