Agency 2013 Crime Report

Cottonwood Police Department

Population: 926 County: Idaho

Offense Overview

 Offense total 	19
% change from 2012	-5.0
# of cleared offenses	6
 Percent cleared 	31.6

- Group "A" Crime Rate per 100,000 population 2051.8
- Summary based reporting crime rate per 100,000 population is calculated for other state crime comparisons only.
 863.9

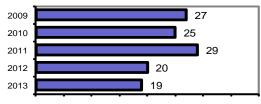
Arrest Overview

 Arrest total 	14
% change from 2012	27.3
 Adult arrest total 	10
 Juvenile arrest total 	4

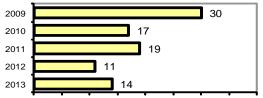
Arrest Rate per 100,000 population 1511.9

	Offenses		Arre	ests
Group "A" Offenses	# Reported	# Cleared	Adult	Juvenile
Murder	0	0	0	0
Negligent Manslaughter	0	0	0	0
Rape	0	0	0	0
Robbery	0	0	0	0
Aggravated Assault	1	0	1	0
Burglary	0	0	0	0
Larceny	7	2	1	1
Motor Vehicle Theft	0	0	0	0
Arson	0	0	0	0
Simple Assault	5	3	2	0
Intimidation	0	0	0	0
Bribery	0	0	0	0
Counterfeiting/Forgery	0	0	0	0
Vandalism	3	1	1	0
Drug/Narcotics	0	0	0	0
Drug Equipment	0	0	0	0
Embezzlement	0	0	0	0
Extortion/Blackmail	0	0	0	0
Fraud	2	0	0	0
Gambling	0	0	0	0
Kidnapping	0	0	0	0
Pornography	0	0	0	0
Prostitution	0	0	0	0
Sodomy	0	0	0	0
Sexual Assault w/Object	0	0	0	0
Fondling	0	0	0	0
Incest	0	0	0	0
Statutory Rape	1	0	0	0
Stolen Property	0	0	0	0
Weapon Law Violation	0	0	0	0
Total Group "A"	19	6	5	1

Total Offenses - 5 year trend



Total Arrests - 5 year trend



	Arrests	
Group "B" Arrests	Adult	Juvenile
Bad Checks	0	0
Curfew/Vagrancy	0	0
Disorderly Conduct	0	0
DUI	3	0
Drunkenness	0	0
Family Offense-nonviolent	0	0
Liquor Law Violation	0	0
Peeping Tom	0	0
Runaways	0	0
Trespass	0	0
All Other Offenses	2	3
Total Group "B"	5	3

Agency 2013 Crime Report

Grangeville Police Department

Population: 3,157 County: Idaho

Offense Overview	
 Offense total 	134
% change from 2012	13.6

% change from 2012# of cleared offensesPercent cleared33.6

• Group "A" Crime Rate per 100,000 population 4244.5

 Summary based reporting crime rate per 100,000 population is calculated for other state crime comparisons only.

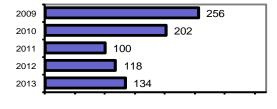
Arrest Overview

 Arrest total 	98
% change from 2012	226.7
 Adult arrest total 	85
 Juvenile arrest total 	13

Arrest Rate per 100,000 population 3104.2

	Offenses		Arre	ests
Group "A" Offenses	# Reported	# Cleared	Adult	Juvenile
Murder	0	0	0	0
Negligent Manslaughter	0	0	0	0
Rape	0	0	0	0
Robbery	0	0	0	0
Aggravated Assault	4	4	0	0
Burglary	17	3	2	0
Larceny	37	3	1	0
Motor Vehicle Theft	2	0	0	0
Arson	0	0	0	0
Simple Assault	43	32	20	1
Intimidation	0	0	0	0
Bribery	0	0	0	0
Counterfeiting/Forgery	1	0	0	0
Vandalism	16	1	2	0
Drug/Narcotics	0	0	0	0
Drug Equipment	2	1	0	1
Embezzlement	0	0	0	0
Extortion/Blackmail	0	0	0	0
Fraud	8	0	0	0
Gambling	0	0	0	0
Kidnapping	0	0	0	0
Pornography	0	0	0	0
Prostitution	0	0	0	0
Sodomy	0	0	0	0
Sexual Assault w/Object	0	0	0	0
Fondling	1	0	0	0
Incest	0	0	0	0
Statutory Rape	1	1	0	0
Stolen Property	0	0	0	0
Weapon Law Violation	2	0	0	0
Total Group "A"	134	45	25	2

Total Offenses - 5 year trend



	Arrests	
Group "B" Arrests	Adult	Juvenile
Bad Checks	0	0
Curfew/Vagrancy	0	0
Disorderly Conduct	1	0
DUI	7	0
Drunkenness	0	0
Family Offense-nonviolent	0	0
Liquor Law Violation	2	5
Peeping Tom	0	0
Runaways	0	0
Trespass	1	0
All Other Offenses	49	6
Total Group "B"	60	11

Idaho County Sheriff

Population: 12,313 County: Idaho

Offense Overview	
 Offense total 	295
% change from 2012	11.3
# of cleared offenses	136
 Percent cleared 	46.1
Group "A" Crime Rate	

per 100,000 population	2395.8
Commence of the control of the contr	_

 Summary based reporting crime rate per 100,000 population is calculated for other state crime comparisons only. 1047.7

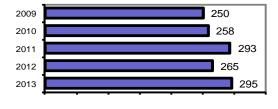
Arrest Overview

 Arrest total 	276
% change from 2012	-8.9
 Adult arrest total 	247
 Juvenile arrest total 	29

 Arrest Rate per 100,000 population 2241.5

	Offe	nses		ests
Group "A" Offenses	# Reported	# Cleared	Adult	Juvenile
Murder	1	1	1	0
Negligent Manslaughter	0	0	0	0
Rape	2	1	0	0
Robbery	0	0	1	0
Aggravated Assault	14	13	16	1
Burglary	43	6	6	3
Larceny	59	9	4	1
Motor Vehicle Theft	9	2	1	0
Arson	1	1	1	0
Simple Assault	44	38	17	3
Intimidation	3	3	5	0
Bribery	0	0	0	0
Counterfeiting/Forgery	1	0	0	0
Vandalism	48	7	6	4
Drug/Narcotics	24	21	17	1
Drug Equipment	25	20	10	1
Embezzlement	1	1	1	0
Extortion/Blackmail	0	0	0	0
Fraud	6	2	2	0
Gambling	0	0	0	0
Kidnapping	1	0	0	0
Pornography	0	0	0	0
Prostitution	0	0	0	0
Sodomy	0	0	0	0
Sexual Assault w/Object	0	0	0	0
Fondling	4	3	1	1
Incest	0	0	0	0
Statutory Rape	0	0	0	0
Stolen Property	1	1	1	0
Weapon Law Violation	8	7	7	0
Total Group "A"	295	136	97	15

Total Offenses - 5 year trend



Total Arrests - 5 year trend

2009	327
2010	345
2011	337
2012	303
2013	276
,	· · · · · · · · · · · · · · · · · · ·

	Arrests	
Group "B" Arrests	Adult	Juvenile
Bad Checks	3	0
Curfew/Vagrancy	0	0
Disorderly Conduct	4	0
DUI	40	0
Drunkenness	0	0
Family Offense-nonviolent	0	0
Liquor Law Violation	22	13
Peeping Tom	0	0
Runaways	0	0
Trespass	1	0
All Other Offenses	80	1
Total Group "B"	150	14

Idaho County Total

Population: 16,396 County: Idaho

Offense Overview		
 Offense total 	448	
% change from 2012	11.2	

% change from 2012# of cleared offensesPercent cleared11.218741.7

• Group "A" Crime Rate per 100,000 population 2732.4

 Summary based reporting crime rate per 100,000 population is calculated for other state crime comparisons only.

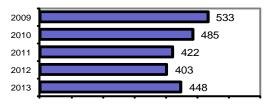
Arrest Overview

 Arrest total 	388
% change from 2012	12.8
 Adult arrest total 	342
 Juvenile arrest total 	46

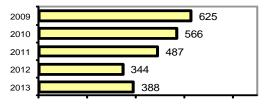
Arrest Rate per 100,000 population 2366.4

	Offenses		Arrests	
Group "A" Offenses	# Reported	# Cleared	Adult	Juvenile
Murder	1	1	1	0
Negligent Manslaughter	0	0	0	0
Rape	2	1	0	0
Robbery	0	0	1	0
Aggravated Assault	19	17	17	1
Burglary	60	9	8	3
Larceny	103	14	6	2
Motor Vehicle Theft	11	2	1	0
Arson	1	1	1	0
Simple Assault	92	73	39	4
Intimidation	3	3	5	0
Bribery	0	0	0	0
Counterfeiting/Forgery	2	0	0	0
Vandalism	67	9	9	4
Drug/Narcotics	24	21	17	1
Drug Equipment	27	21	10	2
Embezzlement	1	1	1	0
Extortion/Blackmail	0	0	0	0
Fraud	16	2	2	0
Gambling	0	0	0	0
Kidnapping	1	0	0	0
Pornography	0	0	0	0
Prostitution	0	0	0	0
Sodomy	0	0	0	0
Sexual Assault w/Object	0	0	0	0
Fondling	5	3	1	1
Incest	0	0	0	0
Statutory Rape	2	1	0	0
Stolen Property	1	1	1	0
Weapon Law Violation	10	7	7	0
Total Group "A"	448	187	127	18

Total Offenses - 5 year trend



Total Arrests - 5 year trend



	Arrests	
Group "B" Arrests	Adult	Juvenile
Bad Checks	3	0
Curfew/Vagrancy	0	0
Disorderly Conduct	5	0
DUI	50	0
Drunkenness	0	0
Family Offense-nonviolent	0	0
Liquor Law Violation	24	18
Peeping Tom	0	0
Runaways	0	0
Trespass	2	0
All Other Offenses	131	10
Total Group "B"	215	28