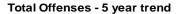
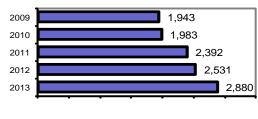
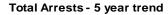
Agency 2013 Crime Report

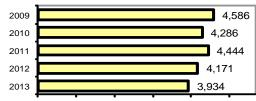
Idaho State Police Total

			Offenses		Arrests	
		Group "A" Offenses	# Reported	# Cleared	Adult	Juvenile
Offense Overview		Murder	1	0	0	0
 Offense total 	2,880	Negligent Manslaughter	0	0	0	0
 % change from 2012 	13.8	Rape	5	3	0	0
 # of cleared offenses 	2,638	Robbery	0	0	0	0
 Percent cleared 	91.6	Aggravated Assault	17	15	11	1
		Burglary	3	2	3	0
		Larceny	3	3	5	1
Arrest Overview		Motor Vehicle Theft	9	7	4	0
 Arrest total 	3,934	Arson	0	0	0	0
 % change from 2012 	-5.7	Simple Assault	15	13	11	0
 Adult arrest total 	3,829	Intimidation	2	1	2	0
 Juvenile arrest total 	105	Bribery	0	0	0	0
		Counterfeiting/Forgery	3	2	3	0
		Vandalism	2	0	0	0
Detrol Investigations and	Alaahal	Drug/Narcotics	1,438	1,276	1,287	19
Patrol, Investigations, and Alcohol Beverage Control units of the Idaho		Drug Equipment	1,342	1,296	227	26
State Police only report those		Embezzlement	0	0	0	0
where they are designated		Extortion/Blackmail	0	0	1	0
primary investigating agency.		Fraud	3	1	0	0
		Gambling	5	0	0	0
A major volume of reportable		Kidnapping	1	1	3	0
involving the Idaho State Police is generated by assisting other law enforcement agencies. When an agency		Pornography	2	0	0	0
		Prostitution	0	0	0	0
assists another agency, those		Sodomy	3	0	0	0
are reported by the originating		Sexual Assault w/Object	0	0	0	0
tion where the crime occurre		Fondling	4	0	0	0
the entire case is referred.		Incest	0	0	0	0
		Statutory Rape	0	0	0	0
		Stolen Property	10	7	4	3
		Weapon Law Violation	12	11	10	1
		Total Group "A"	2,880	2,638	1,571	51









	Arrests		
Group "B" Arrests	Adult	Juvenile	
Bad Checks	0	0	
Curfew/Vagrancy	0	0	
Disorderly Conduct	9	0	
DUI	1,292	12	
Drunkenness	0	0	
Family Offense-nonviolent	0	0	
Liquor Law Violation	307	15	
Peeping Tom	0	0	
Runaways	0	1	
Trespass	1	0	
All Other Offenses	649	26	
Total Group "B"	2,258	54	

Agency/County Information


Agency 2013 Crime Report

Statewide Total

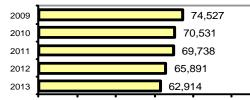
Population: 1,611,676

			Offenses		Arrests	
		Group "A" Offenses	# Reported	# Cleared	Adult	Juvenile
		Murder	27	20	19	0
Offense Overview		Negligent Manslaughter	2	2	2	0
 Offense total 	80,158	Rape	469	209	71	17
 % change from 2012 	-1.2	Robbery	214	92	94	13
 # of cleared offenses 	37,790	Aggravated Assault	2,521	1,883	1,190	126
 Percent cleared 	47.1	Burglary	6,424	1,074	777	259
		Larceny	22,125	5,665	3,982	1,455
 Group "A" Crime Rate 		Motor Vehicle Theft	1,515	322	106	76
per 100,000 population	4973.6	Arson	190	64	24	36
		Simple Assault	11,341	8,566	4,175	784
 Summary based reportir 	ng	Intimidation	1,221	646	231	41
crime rate per 100,000		Bribery	0	0	1	0
population is calculated		Counterfeiting/Forgery	809	254	163	6
for other state crime		Vandalism	9,920	1,752	662	327
comparisons only.	2077.7	Drug/Narcotics	8,735	7,610	6,699	912
		Drug Equipment	7,858	7,198	2,141	350
		Embezzlement	141	69	50	2
		Extortion/Blackmail	25	6	3	1
Arrest Overview		Fraud	3,771	617	294	22
 Arrest total 	62,914	Gambling	12	4	32	0
 % change from 2012 	-4.5	Kidnapping	162	111	59	2
 Adult arrest total 	53,204	Pornography	108	43	25	10
 Juvenile arrest total 	9,710	Prostitution	28	17	13	1
		Sodomy	87	38	10	6
 Arrest Rate per 		Sexual Assault w/Object	87	52	17	10
100,000 population	3903.6	Fondling	831	431	139	55
		Incest	13	4	2	1
		Statutory Rape	106	55	28	0
		Stolen Property	457	273	218	33
		Weapon Law Violation	959	713	317	119
		Total Group "A"	80,158	37,790	21,544	4,664

Total Offenses - 5 year trend



Total Arrests - 5 year trend



	Arrests		
Group "B" Arrests	Adult	Juvenile	
Bad Checks	62	1	
Curfew/Vagrancy	9	338	
Disorderly Conduct	1,716	298	
DUI	8,039	90	
Drunkenness	400	112	
Family Offense-nonviolent	726	8	
Liquor Law Violation	2,405	762	
Peeping Tom	1	2	
Runaways	0	1,030	
Trespass	662	87	
All Other Offenses	17,640	2,318	
Total Group "B"	31,660	5,046	

Agency/County Information