Agency 2013 Crime Report

Ri

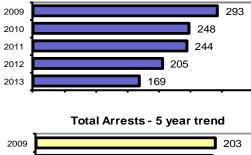
*****************	41454600	*****	*********	********	******	*****
Rigby Police D	enart	nent		Popu	lation:	4,031
Rigby I Office L	Cparu	nem		Cou	inty:	Jefferson
			Offe	nses	Arre	ests
		Group "A" Offenses	# Reported	# Cleared	Adult	Juvenile
		Murder	0	0	0	0
Offense Overview		Negligent Manslaughter	0	0	0	0
 Offense total 	169	Rape	0	0	0	0
 % change from 2012 	-17.6	Robbery	0	0	0	0
 # of cleared offenses 	68	Aggravated Assault	5	5	3	0
 Percent cleared 	40.2	Burglary	19	5	2	7
		Larceny	51	18	1	7
 Group "A" Crime Rate 		Motor Vehicle Theft	3	1	1	0
per 100,000 population	4192.5	Arson	0	0	0	0
		Simple Assault	22	16	5	1
 Summary based reportir 	g	Intimidation	20	10	0	0
crime rate per 100,000		Bribery	0	0	0	0
population is calculated		Counterfeiting/Forgery	1	0	0	0
for other state crime		Vandalism	17	2	1	0
comparisons only.	1935.0	Drug/Narcotics	6	4	5	0
		Drug Equipment	6	5	1	0
		Embezzlement	1	0	0	0
		Extortion/Blackmail	0	0	0	0
Arrest Overview		Fraud	14	2	0	0
 Arrest total 	91	Gambling	0	0	0	0
 % change from 2012 	-2.2	Kidnapping	0	0	0	0
 Adult arrest total 	61	Pornography	0	0	0	0
 Juvenile arrest total 	30	Prostitution	0	0	0	0
		Sodomy	0	0	0	0
 Arrest Rate per 		Sexual Assault w/Object	0	0	0	0
100,000 population	2257.5	Fondling	0	0	0	0
		Incest	0	0	0	0
		Statutory Rape	0	0	0	0

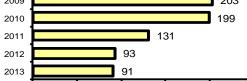
Stolen Property

Total Group "A"

Weapon Law Violation

Total Offenses - 5 year trend





	Arrests		
Group "B" Arrests	Adult	Juvenile	
Bad Checks	0	0	
Curfew/Vagrancy	0	0	
Disorderly Conduct	4	5	
DUI	11	0	
Drunkenness	0	0	
Family Offense-nonviolent	0	0	
Liquor Law Violation	1	0	
Peeping Tom	0	0	
Runaways	0	0	
Trespass	2	0	
All Other Offenses	24	10	
Total Group "B"	42	15	

Agency/County Information

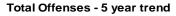
Agency 2013 Crime Report

Jefferson County Sheriff

Population:

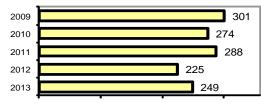
22,939 County: Jefferson

			Offenses		Arrests	
		Group "A" Offenses	# Reported	# Cleared	Adult	Juvenile
		Murder	1	1	1	0
Offense Overview		Negligent Manslaughter	0	0	0	0
 Offense total 	330	Rape	2	1	0	1
 % change from 2012 	54.9	Robbery	1	0	0	0
 # of cleared offenses 	141	Aggravated Assault	13	13	8	1
 Percent cleared 	42.7	Burglary	42	6	1	9
		Larceny	94	14	6	10
 Group "A" Crime Rate 		Motor Vehicle Theft	6	1	0	0
per 100,000 population	1438.6	Arson	0	0	0	0
		Simple Assault	36	25	17	2
 Summary based reportir 	ıg	Intimidation	9	3	0	0
crime rate per 100,000		Bribery	0	0	0	0
population is calculated		Counterfeiting/Forgery	2	1	2	0
for other state crime		Vandalism	37	6	3	2
comparisons only.	693.1	Drug/Narcotics	29	29	40	2
		Drug Equipment	38	36	12	1
		Embezzlement	0	0	0	0
		Extortion/Blackmail	0	0	0	0
Arrest Overview		Fraud	12	1	0	0
 Arrest total 	249	Gambling	0	0	0	0
 % change from 2012 	10.7	Kidnapping	0	0	0	0
 Adult arrest total 	203	Pornography	0	0	0	0
 Juvenile arrest total 	46	Prostitution	0	0	0	0
		Sodomy	0	0	0	0
 Arrest Rate per 		Sexual Assault w/Object	0	0	0	0
100,000 population	1085.5	Fondling	1	1	0	1
		Incest	0	0	0	0
		Statutory Rape	0	0	0	0
		Stolen Property	3	2	0	0
		Weapon Law Violation	4	1	1	0
		Total Group "A"	330	141	91	29





Total Arrests - 5 year trend



	Arrests	
Group "B" Arrests	Adult	Juvenile
Bad Checks	0	0
Curfew/Vagrancy	0	0
Disorderly Conduct	9	9
DUI	43	0
Drunkenness	0	0
Family Offense-nonviolent	0	0
Liquor Law Violation	5	2
Peeping Tom	0	0
Runaways	0	0
Trespass	1	0
All Other Offenses	54	6
Total Group "B"	112	17

Agency/County Information

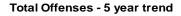
Agency 2013 Crime Report

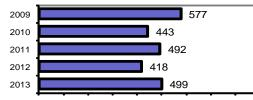
Jefferson County Total

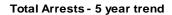
Population: County:

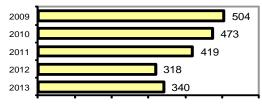
26,970 Jefferson

			Offe	nses	Arre	ests
		Group "A" Offenses	# Reported	# Cleared	Adult	Juvenile
		Murder	1	1	1	0
Offense Overview		Negligent Manslaughter	0	0	0	0
 Offense total 	499	Rape	2	1	0	1
 % change from 2012 	19.4	Robbery	1	0	0	0
 # of cleared offenses 	209	Aggravated Assault	18	18	11	1
 Percent cleared 	41.9	Burglary	61	11	3	16
		Larceny	145	32	7	17
 Group "A" Crime Rate 		Motor Vehicle Theft	9	2	1	0
per 100,000 population	1850.2	Arson	0	0	0	0
		Simple Assault	58	41	22	3
 Summary based reportir 	ng	Intimidation	29	13	0	0
crime rate per 100,000		Bribery	0	0	0	0
population is calculated		Counterfeiting/Forgery	3	1	2	0
for other state crime		Vandalism	54	8	4	2
comparisons only.	878.8	Drug/Narcotics	35	33	45	2
		Drug Equipment	44	41	13	1
		Embezzlement	1	0	0	0
		Extortion/Blackmail	0	0	0	0
Arrest Overview		Fraud	26	3	0	0
 Arrest total 	340	Gambling	0	0	0	0
 % change from 2012 	6.9	Kidnapping	0	0	0	0
 Adult arrest total 	264	Pornography	0	0	0	0
 Juvenile arrest total 	76	Prostitution	0	0	0	0
		Sodomy	0	0	0	0
 Arrest Rate per 		Sexual Assault w/Object	0	0	0	0
100,000 population	1260.7	Fondling	1	1	0	1
		Incest	0	0	0	0
		Statutory Rape	0	0	0	0
		Stolen Property	3	2	0	0
		Weapon Law Violation	8	1	1	0
		Total Group "A"	499	209	110	44









	Arrests		
Group "B" Arrests	Adult	Juvenile	
Bad Checks	0	0	
Curfew/Vagrancy	0	0	
Disorderly Conduct	13	14	
DUI	54	0	
Drunkenness	0	0	
Family Offense-nonviolent	0	0	
Liquor Law Violation	6	2	
Peeping Tom	0	0	
Runaways	0	0	
Trespass	3	0	
All Other Offenses	78	16	
Total Group "B"	154	32	

Agency/County Information