## Agency 2013 Crime Report

## Jerome Police Department

Population: 11,059 County: Jerome

Offerise Overview	
<ul> <li>Offense total</li> </ul>	670
<ul> <li>% change from 2012</li> </ul>	3 0

- % change from 2012# of cleared offensesPercent cleared58.8
- Group "A" Crime Rate per 100,000 population 6058.4
- Summary based reporting crime rate per 100,000 population is calculated for other state crime comparisons only. 2152.1

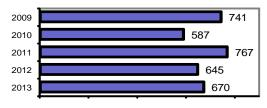
#### **Arrest Overview**

<ul> <li>Arrest total</li> </ul>	515
<ul><li>% change from 2012</li></ul>	-6.4
<ul> <li>Adult arrest total</li> </ul>	418
<ul> <li>Juvenile arrest total</li> </ul>	97

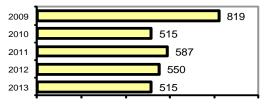
Arrest Rate per 100,000 population 4656.8

	Offenses		Arre	ests
Group "A" Offenses	# Reported	# Cleared	Adult	Juvenile
Murder	0	0	0	0
Negligent Manslaughter	0	0	0	0
Rape	7	5	1	1
Robbery	3	1	1	0
Aggravated Assault	20	17	9	0
Burglary	59	13	10	3
Larceny	130	36	23	11
Motor Vehicle Theft	19	6	3	1
Arson	0	0	0	0
Simple Assault	110	104	61	7
Intimidation	9	8	1	0
Bribery	0	0	0	0
Counterfeiting/Forgery	14	3	2	0
Vandalism	95	28	5	5
Drug/Narcotics	76	75	71	15
Drug Equipment	72	72	14	4
Embezzlement	2	1	0	0
Extortion/Blackmail	0	0	0	0
Fraud	29	7	2	1
Gambling	0	0	0	0
Kidnapping	2	1	1	0
Pornography	0	0	0	0
Prostitution	1	1	0	0
Sodomy	0	0	0	0
Sexual Assault w/Object	0	0	0	0
Fondling	5	4	1	1
Incest	0	0	0	0
Statutory Rape	2	1	0	0
Stolen Property	4	2	4	0
Weapon Law Violation	11	9	3	0
Total Group "A"	670	394	212	49

#### Total Offenses - 5 year trend



#### Total Arrests - 5 year trend



	Arrests		
Group "B" Arrests	Adult	Juvenile	
Bad Checks	0	0	
Curfew/Vagrancy	0	0	
Disorderly Conduct	27	4	
DUI	73	0	
Drunkenness	1	0	
Family Offense-nonviolent	9	0	
Liquor Law Violation	16	5	
Peeping Tom	0	0	
Runaways	0	9	
Trespass	7	3	
All Other Offenses	73	27	
Total Group "B"	206	48	

### Agency 2013 Crime Report

## Jerome County Sheriff

Population: 11,567 County: Jerome

Offense Overview	
<ul> <li>Offense total</li> </ul>	366
<ul><li>% change from 2012</li></ul>	5.8
<ul><li># of cleared offenses</li></ul>	144
<ul> <li>Percent cleared</li> </ul>	39.3
Group "A" Crime Rate	
per 100,000 population	3164.2

• Summary based reporting crime rate per 100,000 population is calculated for other state crime comparisons only. 1270.9

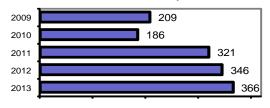
#### **Arrest Overview**

<ul> <li>Arrest total</li> </ul>	509
<ul><li>% change from 2012</li></ul>	-1.0
<ul> <li>Adult arrest total</li> </ul>	461
<ul> <li>Juvenile arrest total</li> </ul>	48

• Arrest Rate per 100,000 population 4400.4

	Offenses		Arre	ests
Group "A" Offenses	# Reported	# Cleared	Adult	Juvenile
Murder	0	0	0	0
Negligent Manslaughter	0	0	0	0
Rape	2	0	0	0
Robbery	0	0	0	0
Aggravated Assault	15	12	9	0
Burglary	33	4	4	0
Larceny	80	3	3	0
Motor Vehicle Theft	16	3	0	0
Arson	1	0	0	0
Simple Assault	70	40	22	1
Intimidation	2	0	0	0
Bribery	0	0	0	0
Counterfeiting/Forgery	0	0	0	0
Vandalism	37	4	3	0
Drug/Narcotics	37	34	21	6
Drug Equipment	37	31	7	5
Embezzlement	0	0	0	0
Extortion/Blackmail	0	0	0	0
Fraud	13	1	0	0
Gambling	0	0	0	0
Kidnapping	0	0	0	0
Pornography	1	0	0	0
Prostitution	0	0	0	0
Sodomy	0	0	0	0
Sexual Assault w/Object	0	0	0	0
Fondling	12	7	2	0
Incest	0	0	0	0
Statutory Rape	0	0	0	0
Stolen Property	5	2	0	0
Weapon Law Violation	5	3	3	0
Total Group "A"	366	144	74	12

#### Total Offenses - 5 year trend



# Total Arrests - 5 year trend

2009	558
2010	522
2011	546
2012	514
2013	509
•	

	Arrests		
Group "B" Arrests	Adult	Juvenile	
Bad Checks	0	0	
Curfew/Vagrancy	0	0	
Disorderly Conduct	14	1	
DUI	96	1	
Drunkenness	1	4	
Family Offense-nonviolent	0	0	
Liquor Law Violation	25	10	
Peeping Tom	0	0	
Runaways	0	0	
Trespass	2	0	
All Other Offenses	249	20	
Total Group "B"	387	36	

## Jerome County Total

Population: 22,626 County: Jerome

1,036
4.5
538
51.9

- Group "A" Crime Rate per 100,000 population 4578.8
- Summary based reporting crime rate per 100,000 population is calculated for other state crime comparisons only.


#### **Arrest Overview**

<ul> <li>Arrest total</li> </ul>	1,024
<ul><li>% change from 2012</li></ul>	-3.8
<ul> <li>Adult arrest total</li> </ul>	879
<ul> <li>Juvenile arrest total</li> </ul>	145

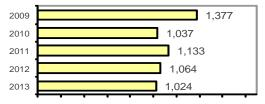
Arrest Rate per 100,000 population 4525.8

	Offenses		Arre	ests
Group "A" Offenses	# Reported	# Cleared	Adult	Juvenile
Murder	0	0	0	0
Negligent Manslaughter	0	0	0	0
Rape	9	5	1	1
Robbery	3	1	1	0
Aggravated Assault	35	29	18	0
Burglary	92	17	14	3
Larceny	210	39	26	11
Motor Vehicle Theft	35	9	3	1
Arson	1	0	0	0
Simple Assault	180	144	83	8
Intimidation	11	8	1	0
Bribery	0	0	0	0
Counterfeiting/Forgery	14	3	2	0
Vandalism	132	32	8	5
Drug/Narcotics	113	109	92	21
Drug Equipment	109	103	21	9
Embezzlement	2	1	0	0
Extortion/Blackmail	0	0	0	0
Fraud	42	8	2	1
Gambling	0	0	0	0
Kidnapping	2	1	1	0
Pornography	1	0	0	0
Prostitution	1	1	0	0
Sodomy	0	0	0	0
Sexual Assault w/Object	0	0	0	0
Fondling	17	11	3	1
Incest	0	0	0	0
Statutory Rape	2	1	0	0
Stolen Property	9	4	4	0
Weapon Law Violation	16	12	6	0
Total Group "A"	1,036	538	286	61

#### Total Offenses - 5 year trend



#### Total Arrests - 5 year trend



	Arrests	
Group "B" Arrests	Adult	Juvenile
Bad Checks	0	0
Curfew/Vagrancy	0	0
Disorderly Conduct	41	5
DUI	169	1
Drunkenness	2	4
Family Offense-nonviolent	9	0
Liquor Law Violation	41	15
Peeping Tom	0	0
Runaways	0	9
Trespass	9	3
All Other Offenses	322	47
Total Group "B"	593	84