Agency 2013 Crime Report

Moscow Police Department

Population: 24,714 County: Latah

Offense Overview	
 Offense total 	1,371
% change from 2012	1.3
# of cleared offenses	442
 Percent cleared 	32.2
Group "A" Crime Rate per 100,000 population	5547.5
Summary based reporting	

 Summary based reporting crime rate per 100,000 population is calculated for other state crime comparisons only.
 3148.0

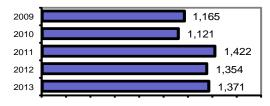
Arrest Overview

 Arrest total 	757
% change from 2012	-17.7
 Adult arrest total 	705
 Juvenile arrest total 	52

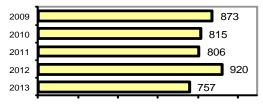
• Arrest Rate per 100,000 population 3063.0

	Offenses		Arre	ests
Group "A" Offenses	# Reported	# Cleared	Adult	Juvenile
Murder	1	1	1	0
Negligent Manslaughter	0	0	0	0
Rape	6	3	0	0
Robbery	2	1	1	1
Aggravated Assault	14	11	9	2
Burglary	112	10	7	1
Larceny	613	126	106	11
Motor Vehicle Theft	27	2	4	1
Arson	3	0	0	0
Simple Assault	90	78	55	3
Intimidation	0	0	0	0
Bribery	0	0	0	0
Counterfeiting/Forgery	5	0	0	1
Vandalism	230	30	23	1
Drug/Narcotics	99	84	80	6
Drug Equipment	78	74	25	3
Embezzlement	3	1	1	0
Extortion/Blackmail	0	0	0	0
Fraud	68	6	2	0
Gambling	0	0	0	0
Kidnapping	0	0	0	0
Pornography	2	2	1	0
Prostitution	0	0	0	0
Sodomy	2	2	1	0
Sexual Assault w/Object	3	2	0	0
Fondling	1	1	2	0
Incest	0	0	0	0
Statutory Rape	1	1	0	0
Stolen Property	1	0	0	0
Weapon Law Violation	10	7	2	1
Total Group "A"	1,371	442	320	31

Total Offenses - 5 year trend



Total Arrests - 5 year trend



	Arrests		
Group "B" Arrests	Adult	Juvenile	
Bad Checks	1	0	
Curfew/Vagrancy	0	0	
Disorderly Conduct	36	1	
DUI	65	0	
Drunkenness	0	0	
Family Offense-nonviolent	3	0	
Liquor Law Violation	123	8	
Peeping Tom	0	0	
Runaways	0	3	
Trespass	28	1	
All Other Offenses	129	8	
Total Group "B"	385	21	

Agency 2013 Crime Report

Latah County Sheriff

465

Population: 13,959 County: Latah

Offense Overview	
 Offense total 	

% change from 2012# of cleared offensesPercent cleared42.8

• Group "A" Crime Rate per 100,000 population 3331.2

 Summary based reporting crime rate per 100,000 population is calculated for other state crime comparisons only.

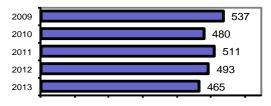
Arrest Overview

369
-2.9
337
32

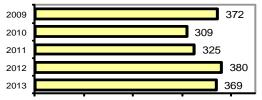
• Arrest Rate per 100,000 population 2643.5

	Offenses		Arre	ests
Group "A" Offenses	# Reported	# Cleared	Adult	Juvenile
Murder	0	0	2	0
Negligent Manslaughter	0	0	0	0
Rape	2	2	1	0
Robbery	0	0	0	0
Aggravated Assault	16	13	8	0
Burglary	69	14	5	7
Larceny	94	26	9	3
Motor Vehicle Theft	8	2	0	0
Arson	0	0	0	0
Simple Assault	74	59	25	2
Intimidation	0	0	1	0
Bribery	0	0	0	0
Counterfeiting/Forgery	1	1	0	0
Vandalism	50	14	3	3
Drug/Narcotics	44	28	20	2
Drug Equipment	46	32	15	0
Embezzlement	0	0	0	0
Extortion/Blackmail	0	0	0	0
Fraud	43	1	0	0
Gambling	0	0	0	0
Kidnapping	0	0	0	0
Pornography	1	0	0	0
Prostitution	0	0	0	0
Sodomy	0	0	0	0
Sexual Assault w/Object	0	0	0	0
Forcible	6	3	0	0
Incest	0	0	0	0
Statutory Rape	0	0	0	0
Stolen Property	7	3	1	1
Weapon Law Violation	4	1	0	0
Total Group "A"	465	199	90	18

Total Offenses - 5 year trend



Total Arrests - 5 year trend



	Arrests		
Group "B" Arrests	Adult	Juvenile	
Bad Checks	0	1	
Curfew/Vagrancy	0	0	
Disorderly Conduct	3	1	
DUI	66	0	
Drunkenness	0	0	
Family Offense-nonviolent	0	0	
Liquor Law Violation	39	5	
Peeping Tom	0	0	
Runaways	0	2	
Trespass	10	0	
All Other Offenses	129	5	
Total Group "B"	247	14	

Agency 2013 Crime Report

Latah County Total

Population: 38,673 County: Latah

Offense Overview	
 Offense total 	1,836
% change from 2012	-0.6
# of cleared offenses	641
 Percent cleared 	34.9

• Group "A" Crime Rate per 100,000 population 4747.5

 Summary based reporting crime rate per 100,000 population is calculated for other state crime comparisons only.

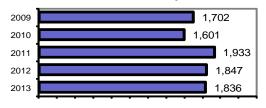
Arrest Overview

Arrest total 1,126
% change from 2012 -13.4
Adult arrest total 1,042
Juvenile arrest total 84

Arrest Rate per 100,000 population 2911.6

	Offenses		Arre	ests
Group "A" Offenses	# Reported	# Cleared	Adult	Juvenile
Murder	1	1	3	0
Negligent Manslaughter	0	0	0	0
Rape	8	5	1	0
Robbery	2	1	1	1
Aggravated Assault	30	24	17	2
Burglary	181	24	12	8
Larceny	707	152	115	14
Motor Vehicle Theft	35	4	4	1
Arson	3	0	0	0
Simple Assault	164	137	80	5
Intimidation	0	0	1	0
Bribery	0	0	0	0
Counterfeiting/Forgery	6	1	0	1
Vandalism	280	44	26	4
Drug/Narcotics	143	112	100	8
Drug Equipment	124	106	40	3
Embezzlement	3	1	1	0
Extortion/Blackmail	0	0	0	0
Fraud	111	7	2	0
Gambling	0	0	0	0
Kidnapping	0	0	0	0
Pornography	3	2	1	0
Prostitution	0	0	0	0
Sodomy	2	2	1	0
Sexual Assault w/Object	3	2	0	0
Fondling	7	4	2	0
Incest	0	0	0	0
Statutory Rape	1	1	0	0
Stolen Property	8	3	1	1
Weapon Law Violation	14	8	2	1
Total Group "A"	1,836	641	410	49

Total Offenses - 5 year trend



2009 1,245 2010 1,124 2011 1,131 2012 1,300 2013 1,126

Total Arrests - 5 year trend

	Arrests		
Group "B" Arrests	Adult	Juvenile	
Bad Checks	1	1	
Curfew/Vagrancy	0	0	
Disorderly Conduct	39	2	
DUI	131	0	
Drunkenness	0	0	
Family Offense-nonviolent	3	0	
Liquor Law Violation	162	13	
Peeping Tom	0	0	
Runaways	0	5	
Trespass	38	1	
All Other Offenses	258	13	
Total Group "B"	632	35	