## Agency 2013 Crime Report

### Salmon Police Department

Population: County: 3,020 Lemhi

unty: L

#### Offense Overview

<ul> <li>Offense total</li> </ul>	104
<ul><li>% change from 2012</li></ul>	19.5
• # of cleared offenses	55
<ul> <li>Percent cleared</li> </ul>	52.9

- Group "A" Crime Rate per 100,000 population 3443.7
- Summary based reporting crime rate per 100,000 population is calculated for other state crime comparisons only.

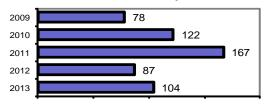
#### **Arrest Overview**

<ul> <li>Arrest total</li> </ul>	113
<ul><li>% change from 2012</li></ul>	50.7
<ul> <li>Adult arrest total</li> </ul>	87
<ul> <li>Juvenile arrest total</li> </ul>	26

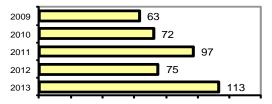
Arrest Rate per 100,000 population 3741.7

	Offenses		Arrests	
Group "A" Offenses	# Reported	# Cleared	Adult	Juvenile
Murder	0	0	0	0
Negligent Manslaughter	0	0	0	0
Rape	0	0	0	0
Robbery	0	0	0	0
Aggravated Assault	7	6	4	1
Burglary	11	2	1	3
Larceny	25	8	5	5
Motor Vehicle Theft	4	3	3	0
Arson	0	0	0	0
Simple Assault	15	13	9	1
Intimidation	4	2	2	0
Bribery	0	0	0	0
Counterfeiting/Forgery	1	0	0	0
Vandalism	14	3	2	0
Drug/Narcotics	13	13	12	2
Drug Equipment	3	3	1	0
Embezzlement	0	0	0	0
Extortion/Blackmail	0	0	0	0
Fraud	5	0	0	0
Gambling	0	0	0	0
Kidnapping	0	0	0	0
Pornography	0	0	0	0
Prostitution	0	0	0	0
Sodomy	1	1	1	0
Sexual Assault w/Object	0	0	0	0
Fondling	1	1	1	0
Incest	0	0	0	0
Statutory Rape	0	0	0	0
Stolen Property	0	0	1	0
Weapon Law Violation	0	0	0	0
Total Group "A"	104	55	42	12

#### Total Offenses - 5 year trend



#### Total Arrests - 5 year trend



	Arrests	
Group "B" Arrests	Adult	Juvenile
Bad Checks	1	0
Curfew/Vagrancy	0	4
Disorderly Conduct	3	0
DUI	16	1
Drunkenness	0	0
Family Offense-nonviolent	0	0
Liquor Law Violation	2	1
Peeping Tom	0	0
Runaways	0	3
Trespass	1	0
All Other Offenses	22	5
Total Group "B"	45	14

# Agency 2013 Crime Report

### Lemhi County Sheriff

Population: 4,712 County: Lemhi

011	
Offense Overview	
<ul> <li>Offense total</li> </ul>	61
<ul><li>% change from 2012</li></ul>	15.1
<ul><li># of cleared offenses</li></ul>	30
<ul> <li>Percent cleared</li> </ul>	49.2
Group "A" Crime Rate per 100,000 population	1294.6
Summary based reporting	a

•	Summary based reporting	
	crime rate per 100,000	
	population is calculated	
	for other state crime	
	comparisons only.	636.7

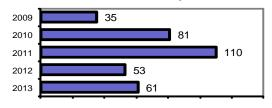
#### **Arrest Overview**

<ul> <li>Arrest total</li> </ul>	58
<ul><li>% change from 2012</li></ul>	13.7
<ul> <li>Adult arrest total</li> </ul>	54
<ul> <li>Juvenile arrest total</li> </ul>	4

<ul> <li>Arrest Rate per</li> </ul>	
100,000 population	1230.9

	Offe	nses	Arre	ests
Group "A" Offenses	# Reported	# Cleared	Adult	Juvenile
Murder	0	0	0	0
Negligent Manslaughter	0	0	0	0
Rape	1	1	1	0
Robbery	1	0	0	0
Aggravated Assault	5	5	4	1
Burglary	3	1	2	0
Larceny	19	0	0	0
Motor Vehicle Theft	1	1	0	1
Arson	0	0	0	0
Simple Assault	3	3	3	0
Intimidation	0	0	0	0
Bribery	0	0	0	0
Counterfeiting/Forgery	0	0	0	0
Vandalism	6	1	1	0
Drug/Narcotics	10	10	7	1
Drug Equipment	5	5	0	0
Embezzlement	0	0	0	0
Extortion/Blackmail	0	0	0	0
Fraud	7	3	3	0
Gambling	0	0	0	0
Kidnapping	0	0	0	0
Pornography	0	0	0	0
Prostitution	0	0	0	0
Sodomy	0	0	0	0
Sexual Assault w/Object	0	0	0	0
Fondling	0	0	0	0
Incest	0	0	0	0
Statutory Rape	0	0	0	0
Stolen Property	0	0	0	0
Weapon Law Violation	0	0	0	0
Total Group "A"	61	30	21	3

#### Total Offenses - 5 year trend



Total Arrests - 5 year trend			
2009	37		
2010	42		
2011	57		
2012	51		
2013	58		

	Arrests	
Group "B" Arrests	Adult	Juvenile
Bad Checks	0	0
Curfew/Vagrancy	0	0
Disorderly Conduct	0	0
DUI	23	0
Drunkenness	0	0
Family Offense-nonviolent	2	0
Liquor Law Violation	1	0
Peeping Tom	0	0
Runaways	0	0
Trespass	0	0
All Other Offenses	7	1
Total Group "B"	33	1

## Agency 2013 Crime Report

## Lemhi County Total

Population: 7,732 County: Lemhi

Offense Overview	
<ul> <li>Offense total</li> </ul>	165
<ul><li>% change from 2012</li></ul>	17.9
<ul><li># of cleared offenses</li></ul>	85
<ul> <li>Percent cleared</li> </ul>	51.5
Group "A" Crime Rate per 100,000 population	2134.0
<ul> <li>Summary based reporting</li> </ul>	q

<ul> <li>Summary based reporting</li> </ul>	
crime rate per 100,000	
population is calculated	
for other state crime	
comparisons only.	995.9

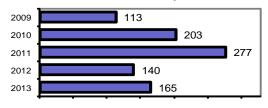
#### **Arrest Overview**

<ul> <li>Arrest total</li> </ul>	171
<ul><li>% change from 2012</li></ul>	35.7
<ul> <li>Adult arrest total</li> </ul>	141
<ul> <li>Juvenile arrest total</li> </ul>	30

<ul> <li>Arrest Rate per</li> </ul>	
100,000 population	2211.6

	Offenses		Arrests	
Group "A" Offenses	# Reported	# Cleared	Adult	Juvenile
Murder	0	0	0	0
Negligent Manslaughter	0	0	0	0
Rape	1	1	1	0
Robbery	1	0	0	0
Aggravated Assault	12	11	8	2
Burglary	14	3	3	3
Larceny	44	8	5	5
Motor Vehicle Theft	5	4	3	1
Arson	0	0	0	0
Simple Assault	18	16	12	1
Intimidation	4	2	2	0
Bribery	0	0	0	0
Counterfeiting/Forgery	1	0	0	0
Vandalism	20	4	3	0
Drug/Narcotics	23	23	19	3
Drug Equipment	8	8	1	0
Embezzlement	0	0	0	0
Extortion/Blackmail	0	0	0	0
Fraud	12	3	3	0
Gambling	0	0	0	0
Kidnapping	0	0	0	0
Pornography	0	0	0	0
Prostitution	0	0	0	0
Sodomy	1	1	1	0
Sexual Assault w/Object	0	0	0	0
Fondling	1	1	1	0
Incest	0	0	0	0
Statutory Rape	0	0	0	0
Stolen Property	0	0	1	0
Weapon Law Violation	0	0	0	0
Total Group "A"	165	85	63	15

#### Total Offenses -5 year trend



#### 2009 100 2010 114 2011 154 2012 126 2013 171

Total Arrests - 5 year trend

	Arrests		
Group "B" Arrests	Adult	Juvenile	
Bad Checks	1	0	
Curfew/Vagrancy	0	4	
Disorderly Conduct	3	0	
DUI	39	1	
Drunkenness	0	0	
Family Offense-nonviolent		0	
Liquor Law Violation	3	1	
Peeping Tom	0	0	
Runaways	0	3	
Trespass	1	0	
All Other Offenses	29	6	
Total Group "B"	78	15	