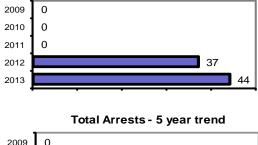
Agency 2013 Crime Report

Shoshone Police Department

Population:	1,488
County:	Lincoln

			Offenses		Arrests	
		Group "A" Offenses	# Reported	# Cleared	Adult	Juvenile
		Murder	0	0	0	0
Offense Overview		Negligent Manslaughter	0	0	0	0
 Offense total 	44	Rape	1	1	1	0
 % change from 2012 	18.9	Robbery	0	0	0	0
 # of cleared offenses 	32	Aggravated Assault	12	10	7	1
 Percent cleared 	72.7	Burglary	2	0	0	0
		Larceny	2	0	0	0
 Group "A" Crime Rate 		Motor Vehicle Theft	0	0	0	0
per 100,000 population	2957.0	Arson	0	0	0	0
		Simple Assault	0	0	0	0
 Summary based reportir 	ng	Intimidation	6	6	3	0
crime rate per 100,000		Bribery	0	0	0	0
population is calculated		Counterfeiting/Forgery	1	1	1	0
for other state crime		Vandalism	3	1	1	0
comparisons only.	1142.5	Drug/Narcotics	2	2	0	0
		Drug Equipment	6	6	4	1
		Embezzlement	0	0	0	0
		Extortion/Blackmail	3	0	0	0
Arrest Overview		Fraud	3	2	0	0
 Arrest total 	48	Gambling	0	0	0	0
 % change from 2012 	50.0	Kidnapping	1	1	1	0
 Adult arrest total 	44	Pornography	0	0	0	0
 Juvenile arrest total 	4	Prostitution	0	0	0	0
		Sodomy	0	0	0	0
 Arrest Rate per 		Sexual Assault w/Object	0	0	0	0
100,000 population	3225.8	Fondling	0	0	0	0
		Incest	0	0	0	0
		Statutory Rape	0	0	0	0
		Stolen Property	1	1	2	0
		Weapon Law Violation	1	1	0	1
		Total Group "A"	44	32	20	3







	Arrests		
Group "B" Arrests	Adult	Juvenile	
Bad Checks	0	0	
Curfew/Vagrancy	0	0	
Disorderly Conduct	1	0	
DUI	11	0	
Drunkenness	0	0	
Family Offense-nonviolent	1	0	
Liquor Law Violation	0	0	
Peeping Tom	0	0	
Runaways	0	0	
Trespass	4	0	
All Other Offenses	7	1	
Total Group "B"	24	1	

Agency/County Information

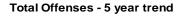
Agency 2013 Crime Report

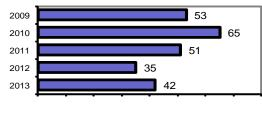
Lincoln County Sheriff

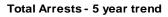
Population: County:

3,839 Lincoln

			Offe	nses	Arre	ests
		Group "A" Offenses	# Reported	# Cleared	Adult	Juvenile
		Murder	0	0	0	0
Offense Overview		Negligent Manslaughter	0	0	0	0
 Offense total 	42	Rape	2	2	2	0
 % change from 2012 	20.0	Robbery	0	0	0	0
 # of cleared offenses 	39	Aggravated Assault	7	7	6	0
 Percent cleared 	92.9	Burglary	1	0	0	0
		Larceny	1	0	0	0
 Group "A" Crime Rate 		Motor Vehicle Theft	0	0	0	0
per 100,000 population	1094.0	Arson	0	0	0	0
		Simple Assault	9	9	4	0
 Summary based reportir 	ng	Intimidation	0	0	0	0
crime rate per 100,000		Bribery	0	0	0	0
population is calculated		Counterfeiting/Forgery	0	0	0	0
for other state crime		Vandalism	0	0	0	0
comparisons only.	286.5	Drug/Narcotics	9	8	8	0
		Drug Equipment	10	10	3	1
		Embezzlement	0	0	0	0
		Extortion/Blackmail	0	0	0	0
Arrest Overview		Fraud	0	0	0	0
 Arrest total 	50	Gambling	0	0	0	0
 % change from 2012 	56.3	Kidnapping	0	0	0	0
 Adult arrest total 	47	Pornography	0	0	0	0
 Juvenile arrest total 	3	Prostitution	0	0	0	0
		Sodomy	1	1	0	0
 Arrest Rate per 		Sexual Assault w/Object	1	1	0	0
100,000 population	1302.4	Fondling	1	1	1	0
		Incest	0	0	0	0
		Statutory Rape	0	0	0	0
		Stolen Property	0	0	0	0
		Weapon Law Violation	0	0	0	0
		Total Group "A"	42	39	24	1









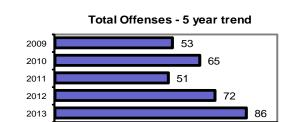
Agency/County Ir	nformation
------------------	------------

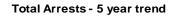
	Arrests		
Group "B" Arrests	Adult	Juvenile	
Bad Checks	0	0	
Curfew/Vagrancy	0	0	
Disorderly Conduct	1	1	
DUI	21	0	
Drunkenness	0	0	
Family Offense-nonviolent	0	0	
Liquor Law Violation	1	0	
Peeping Tom	0	0	
Runaways	0	1	
Trespass	0	0	
All Other Offenses	0	0	
Total Group "B"	23	2	

Agency 2013 Crime Report

********	\$29546 0 6	*********	*********	*******	******	*****
				Popu	lation:	8,327
Lincoln Count	y Tota	al		Cou	inty:	Lincoln
			Offe	nses	Arre	ests
		Group "A" Offenses	# Reported	# Cleared	Adult	Juvenile
		Murder	0	0	0	C
Offense Overview		Negligent Manslaughter	0	0	0	(
 Offense total 	86	Rape	3	3	3	(
 % change from 2012 	19.4	Robbery	0	0	0	0
 # of cleared offenses 	71	Aggravated Assault	19	17	13	
 Percent cleared 	82.6	Burglary	3	0	0	(
		Larceny	3	0	0	(
 Group "A" Crime Rate 		Motor Vehicle Theft	0	0	0	(
per 100,000 population	1032.8	Arson	0	0	0	(
		Simple Assault	9	9	4	(
• Summary based reportir	ng	Intimidation	6	6	3	(
crime rate per 100,000		Bribery	0	0	0	(
population is calculated		Counterfeiting/Forgery	1	1	1	(
for other state crime		Vandalism	3	1	1	(
comparisons only.	336.3	Drug/Narcotics	11	10	8	(
		Drug Equipment	16	16	7	
		Embezzlement	0	0	0	(
		Extortion/Blackmail	3	0	0	(
Arrest Overview		Fraud	3	2	0	(
 Arrest total 	98	Gambling	0	0	0	(
 % change from 2012 	53.1	Kidnapping	1	1	1	(
 Adult arrest total 	91	Pornography	0	0	0	(
 Juvenile arrest total 	7	Prostitution	0	0	0	(
		Sodomy	1	1	0	(
 Arrest Rate per 		Sexual Assault w/Object	1	1	0	(

100,000 population





1176.9

Fondling

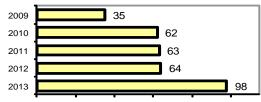
Statutory Rape

Stolen Property

Total Group "A"

Weapon Law Violation

Incest



	Arrests			
Group "B" Arrests	Adult	Juvenile		
Bad Checks	0	0		
Curfew/Vagrancy	0	0		
Disorderly Conduct	2	1		
DUI	32	0		
Drunkenness	0	0		
Family Offense-nonviolent	1	0		
Liquor Law Violation	1	0		
Peeping Tom	0	0		
Runaways	0	1		
Trespass	4	0		
All Other Offenses	7	1		
Total Group "B"	47	3		

Agency/County Information