Homedale Police Department

Population: 2,606 County: Owyhee

Offense Overview

 Offense total 	138
% change from 2012	-8.0
# of cleared offenses	59
 Percent cleared 	42.8

- Group "A" Crime Rate per 100,000 population 5295.5
- Summary based reporting crime rate per 100,000 population is calculated for other state crime comparisons only. 2340.8

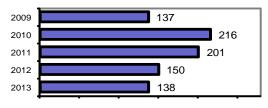
Arrest Overview

 Arrest total 	75
% change from 2012	-27.9
 Adult arrest total 	70
 Juvenile arrest total 	5

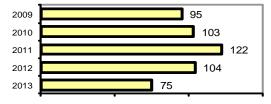
Arrest Rate per 100,000 population 2878.0

	Offenses		Arre	ests
Group "A" Offenses	# Reported	# Cleared	Adult	Juvenile
Murder	0	0	0	0
Negligent Manslaughter	0	0	0	0
Rape	1	1	1	0
Robbery	0	0	0	0
Aggravated Assault	8	4	2	0
Burglary	16	1	1	0
Larceny	35	8	5	0
Motor Vehicle Theft	1	1	1	0
Arson	0	0	0	0
Simple Assault	35	23	14	0
Intimidation	0	0	0	0
Bribery	0	0	0	0
Counterfeiting/Forgery	2	0	0	0
Vandalism	20	6	2	0
Drug/Narcotics	9	8	5	0
Drug Equipment	8	7	2	0
Embezzlement	0	0	0	0
Extortion/Blackmail	0	0	0	0
Fraud	3	0	0	0
Gambling	0	0	0	0
Kidnapping	0	0	0	0
Pornography	0	0	0	0
Prostitution	0	0	0	0
Sodomy	0	0	0	0
Sexual Assault w/Object	0	0	0	0
Fondling	0	0	0	0
Incest	0	0	0	0
Statutory Rape	0	0	0	0
Stolen Property	0	0	0	0
Weapon Law Violation	0	0	0	0
Total Group "A"	138	59	33	0

Total Offenses - 5 year trend



Total Arrests - 5 year trend



	Arrests	
Group "B" Arrests	Adult	Juvenile
Bad Checks	0	0
Curfew/Vagrancy	0	0
Disorderly Conduct	0	0
DUI	18	0
Drunkenness	0	0
Family Offense-nonviolent	0	0
Liquor Law Violation	3	4
Peeping Tom	0	0
Runaways	0	0
Trespass	0	0
All Other Offenses	16	1
Total Group "B"	37	5

Agency 2013 Crime Report

Owyhee County Sheriff

Population: County: 8,876 Owyhee

Offe		

 Offense total 	261
% change from 2012	10.6
• # of cleared offenses	87
 Percent cleared 	33.3

- Group "A" Crime Rate per 100,000 population 2940.5
- Summary based reporting crime rate per 100,000 population is calculated for other state crime comparisons only.

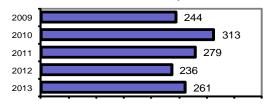
Arrest Overview

 Arrest total 	75
% change from 2012	-16.7
 Adult arrest total 	74
 Juvenile arrest total 	1

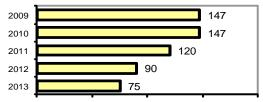
Arrest Rate per 100,000 population 845.0

	Offenses		Arre	ests
Group "A" Offenses	# Reported	# Cleared	Adult	Juvenile
Murder	0	0	0	0
Negligent Manslaughter	0	0	0	0
Rape	2	0	0	0
Robbery	0	0	0	0
Aggravated Assault	4	4	3	0
Burglary	24	3	2	0
Larceny	79	12	1	0
Motor Vehicle Theft	12	2	0	0
Arson	1	0	0	0
Simple Assault	58	38	10	0
Intimidation	1	1	1	0
Bribery	0	0	0	0
Counterfeiting/Forgery	1	0	0	0
Vandalism	49	10	3	0
Drug/Narcotics	9	7	5	0
Drug Equipment	7	6	2	0
Embezzlement	0	0	0	0
Extortion/Blackmail	0	0	0	0
Fraud	5	1	0	0
Gambling	0	0	0	0
Kidnapping	0	0	0	0
Pornography	0	0	0	0
Prostitution	0	0	0	0
Sodomy	0	0	0	0
Sexual Assault w/Object	0	0	0	0
Fondling	0	0	0	0
Incest	0	0	0	0
Statutory Rape	0	0	0	0
Stolen Property	6	1	0	0
Weapon Law Violation	3	2	2	0
Total Group "A"	261	87	29	0

Total Offenses - 5 year trend



Total Arrests - 5 year trend



	Arrests	
Group "B" Arrests	Adult	Juvenile
Bad Checks	0	0
Curfew/Vagrancy	0	0
Disorderly Conduct	1	0
DUI	19	0
Drunkenness	0	0
Family Offense-nonviolent	0	0
Liquor Law Violation	8	0
Peeping Tom	0	0
Runaways	0	0
Trespass	4	0
All Other Offenses	13	1
Total Group "B"	45	1

Agency 2013 Crime Report

Owyhee County Total

Population: 11,482 County: Owyhee

Offense Overview	
 Offense total 	399
% change from 2012	3.4
# of cleared offenses	146
 Percent cleared 	36.6
Group "A" Crime Rate per 100,000 population	3475.0

•	Summary based reporting	3
	crime rate per 100,000	
	population is calculated	
	for other state crime	
	comparisons only.	1593.8

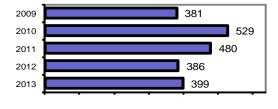
Arrest Overview

 Arrest total 	150
% change from 2012	-22.7
 Adult arrest total 	144
 Juvenile arrest total 	6

Arrest Rate per 100,000 population 1306.4

	Offenses		Arrests	
Group "A" Offenses	# Reported	# Cleared	Adult	Juvenile
Murder	0	0	0	0
Negligent Manslaughter	0	0	0	0
Rape	3	1	1	0
Robbery	0	0	0	0
Aggravated Assault	12	8	5	0
Burglary	40	4	3	0
Larceny	114	20	6	0
Motor Vehicle Theft	13	3	1	0
Arson	1	0	0	0
Simple Assault	93	61	24	0
Intimidation	1	1	1	0
Bribery	0	0	0	0
Counterfeiting/Forgery	3	0	0	0
Vandalism	69	16	5	0
Drug/Narcotics	18	15	10	0
Drug Equipment	15	13	4	0
Embezzlement	0	0	0	0
Extortion/Blackmail	0	0	0	0
Fraud	8	1	0	0
Gambling	0	0	0	0
Kidnapping	0	0	0	0
Pornography	0	0	0	0
Prostitution	0	0	0	0
Sodomy	0	0	0	0
Sexual Assault w/Object	0	0	0	0
Fondling	0	0	0	0
Incest	0	0	0	0
Statutory Rape	0	0	0	0
Stolen Property	6	1	0	0
Weapon Law Violation	3	2	2	0
Total Group "A"	399	146	62	0

Total Offenses - 5 year trend



	Total Arrests - 5 year trend			
2009	242			
2010	250			
2011	242			
2012	194			
2013	150			

	Arrests		
Group "B" Arrests	Adult	Juvenile	
Bad Checks	0	0	
Curfew/Vagrancy	0	0	
Disorderly Conduct	1	0	
DUI	37	0	
Drunkenness	0	0	
Family Offense-nonviolent	0	0	
Liquor Law Violation	11	4	
Peeping Tom	0	0	
Runaways	0	0	
Trespass	4	0	
All Other Offenses	29	2	
Total Group "B"	82	6	