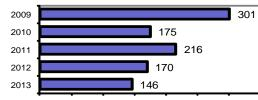
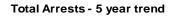
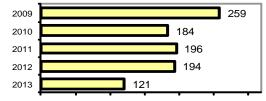
Age	ency 2013 Crime	Report			
<pre>x 3 # # # # # # # # # # # # # # # # # #</pre>	*********		Dopu	lation:	4.418
<b>American Falls Police</b>	Department		•		, -
American Fans Fonce			Col	unty:	Power
		Offe	enses	Arre	
	Group "A" Offenses	# Reported	# Cleared	Adult	Juvenile
	Murder	0	0	0	0
Offense Overview	Negligent Manslaughter	0	0	0	0
Offense total     146	Rape	1	1	0	1
• % change from 2012 -14.1	Robbery	1	1	0	0
<ul> <li># of cleared offenses</li> <li>72</li> </ul>	Aggravated Assault	2	2	1	3
<ul> <li>Percent cleared 49.3</li> </ul>	Burglary	10	3	1	0
	Larceny	48	23	2	2
<ul> <li>Group "A" Crime Rate</li> </ul>	Motor Vehicle Theft	2	0	0	0
per 100,000 population 3304.7	Arson	0	0	0	0
	Simple Assault	19	14	7	1
<ul> <li>Summary based reporting</li> </ul>	Intimidation	2	2	0	2
crime rate per 100,000	Bribery	0	0	0	0
population is calculated	Counterfeiting/Forgery	1	1	1	0
for other state crime	Vandalism	31	3	5	2
comparisons only. 1448.6	Drug/Narcotics	8	7	4	1
	Drug Equipment	10	9	4	3
	Embezzlement	0	0	0	0
	Extortion/Blackmail	0	0	0	0
Arrest Overview	Fraud	5	1	1	0
Arrest total     121	Gambling	0	0	0	0
• % change from 2012 -37.6	Kidnapping	0	0	0	0
Adult arrest total     101	Pornography	0	0	0	0
Juvenile arrest total 20	Prostitution	0	0	0	0
	Sodomy	0	0	0	0
<ul> <li>Arrest Rate per</li> </ul>	Sexual Assault w/Object	0	0	0	0
100,000 population 2738.8	Fondling	3	2	1	0
	Incest	1	1	0	0
	Statutory Rape	0	0	0	0
	Stolen Property	0	0	0	0
	Weapon Law Violation	2	2	2	0
	Total Group "A"	146	72	29	15

#### Total Offenses - 5 year trend







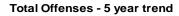
	Arrests		
Group "B" Arrests	Adult	Juvenile	
Bad Checks	0	0	
Curfew/Vagrancy	0	0	
Disorderly Conduct	0	0	
DUI	23	1	
Drunkenness	0	0	
Family Offense-nonviolent	0	0	
Liquor Law Violation	6	3	
Peeping Tom	0	0	
Runaways	0	0	
Trespass	0	0	
All Other Offenses	43	1	
Total Group "B"	72	5	

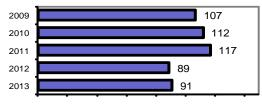
Agency/County Information

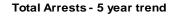
### Agency 2013 Crime Report

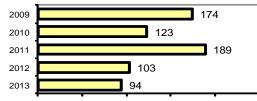
## **Power County Sheriff**

			Offenses		Arrests	
		Group "A" Offenses	# Reported	# Cleared	Adult	Juvenile
		Murder	0	0	0	0
Offense Overview		Negligent Manslaughter	0	0	0	0
<ul> <li>Offense total</li> </ul>	91	Rape	0	0	0	0
<ul> <li>% change from 2012</li> </ul>	2.2	Robbery	0	0	0	0
<ul> <li># of cleared offenses</li> </ul>	12	Aggravated Assault	0	0	0	0
<ul> <li>Percent cleared</li> </ul>	13.2	Burglary	11	0	0	0
		Larceny	45	2	2	1
<ul> <li>Group "A" Crime Rate</li> </ul>		Motor Vehicle Theft	2	0	0	0
per 100,000 population	2697.1	Arson	0	0	0	0
		Simple Assault	7	4	4	0
<ul> <li>Summary based reporting</li> </ul>	g	Intimidation	0	0	0	0
crime rate per 100,000		Bribery	0	0	0	0
population is calculated		Counterfeiting/Forgery	0	0	0	0
for other state crime		Vandalism	16	1	1	0
comparisons only.	1719.0	Drug/Narcotics	3	2	1	0
		Drug Equipment	3	3	3	0
		Embezzlement	0	0	0	0
		Extortion/Blackmail	0	0	0	0
Arrest Overview		Fraud	3	0	0	0
<ul> <li>Arrest total</li> </ul>	94	Gambling	0	0	0	0
<ul> <li>% change from 2012</li> </ul>	-8.7	Kidnapping	0	0	0	0
<ul> <li>Adult arrest total</li> </ul>	86	Pornography	0	0	0	0
<ul> <li>Juvenile arrest total</li> </ul>	8	Prostitution	0	0	0	0
		Sodomy	0	0	0	0
<ul> <li>Arrest Rate per</li> </ul>		Sexual Assault w/Object	0	0	0	0
100,000 population	2786.0	Fondling	0	0	0	0
		Incest	0	0	0	0
		Statutory Rape	0	0	0	0
		Stolen Property	1	0	0	0
		Weapon Law Violation	0	0	0	0
		Total Group "A"	91	12	11	1









	Arrests		
Group "B" Arrests	Adult	Juvenile	
Bad Checks	0	0	
Curfew/Vagrancy	0	0	
Disorderly Conduct	1	0	
DUI	28	0	
Drunkenness	0	0	
Family Offense-nonviolent	0	0	
Liquor Law Violation	5	5	
Peeping Tom	0	0	
Runaways	0	0	
Trespass	4	1	
All Other Offenses	37	1	
Total Group "B"	75	7	

Population:

County:

3,374

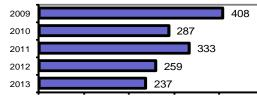
Power

### Agency 2013 Crime Report

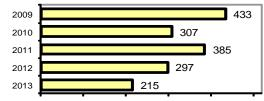
# **Power County Total**

<b>Power County</b>	Total			Cou	inty:	Power
			Offenses		Arre	ests
		Group "A" Offenses	# Reported	# Cleared	Adult	Juvenile
		Murder	0	0	0	0
Offense Overview		Negligent Manslaughter	0	0	0	0
<ul> <li>Offense total</li> </ul>	237	Rape	1	1	0	1
<ul> <li>% change from 2012</li> </ul>	-8.5	Robbery	1	1	0	0
<ul> <li># of cleared offenses</li> </ul>	84	Aggravated Assault	2	2	1	3
<ul> <li>Percent cleared</li> </ul>	35.4	Burglary	21	3	1	0
		Larceny	93	25	4	3
<ul> <li>Group "A" Crime Rate</li> </ul>		Motor Vehicle Theft	4	0	0	0
per 100,000 population	3041.6	Arson	0	0	0	0
		Simple Assault	26	18	11	1
<ul> <li>Summary based reportin</li> </ul>	g	Intimidation	2	2	0	2
crime rate per 100,000		Bribery	0	0	0	0
population is calculated		Counterfeiting/Forgery	1	1	1	0
for other state crime		Vandalism	47	4	6	2
comparisons only.	1565.7	Drug/Narcotics	11	9	5	1
		Drug Equipment	13	12	7	3
		Embezzlement	0	0	0	0
		Extortion/Blackmail	0	0	0	0
Arrest Overview		Fraud	8	1	1	0
<ul> <li>Arrest total</li> </ul>	215	Gambling	0	0	0	0
<ul> <li>% change from 2012</li> </ul>	-27.6	Kidnapping	0	0	0	0
<ul> <li>Adult arrest total</li> </ul>	187	Pornography	0	0	0	0
<ul> <li>Juvenile arrest total</li> </ul>	28	Prostitution	0	0	0	0
		Forcible	0	0	0	0
<ul> <li>Arrest Rate per</li> </ul>		Sexual Assault w/Object	0	0	0	0
100,000 population	2759.2	Fondling	3	2	1	0
		Incest	1	1	0	0
		Statutory Rape	0	0	0	0
		Stolen Property	1	0	0	0
		Weapon Law Violation	2	2	2	0
		Total Group "A"	237	84	40	16





Total Arrests - 5 year trend



	Arrests		
Group "B" Arrests	Adult	Juvenile	
Bad Checks	0	0	
Curfew/Vagrancy	0	0	
Disorderly Conduct	1	0	
DUI	51	1	
Drunkenness	0	0	
Family Offense-nonviolent	0	0	
Liquor Law Violation	11	8	
Peeping Tom	0	0	
Runaways	0	0	
Trespass	4	1	
All Other Offenses	80	2	
Total Group "B"	147	12	

Population:

7,792

Agency/County Information