## Kellogg Police Department

Population: County:

2,109

Shoshone

#### Offense Overview

<ul> <li>Offense total</li> </ul>	266
<ul><li>% change from 2012</li></ul>	141.8
<ul><li># of cleared offenses</li></ul>	102
<ul> <li>Percent cleared</li> </ul>	38.3

- Group "A" Crime Rate per 100,000 population 12612.6
- Summary based reporting crime rate per 100,000 population is calculated for other state crime comparisons only. 3982.9

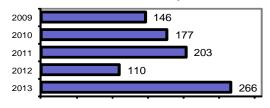
#### **Arrest Overview**

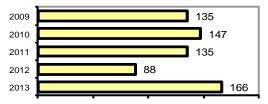
<ul> <li>Arrest total</li> </ul>	166
<ul><li>% change from 2012</li></ul>	88.6
<ul> <li>Adult arrest total</li> </ul>	144
<ul> <li>Juvenile arrest total</li> </ul>	22

 Arrest Rate per 100,000 population 7871.0

	Offenses		Arre	ests
Group "A" Offenses	# Reported	# Cleared	Adult	Juvenile
Murder	0	0	0	0
Negligent Manslaughter	0	0	0	0
Rape	2	0	0	0
Robbery	0	0	0	0
Aggravated Assault	6	3	3	0
Burglary	30	3	3	1
Larceny	34	5	0	1
Motor Vehicle Theft	10	1	1	0
Arson	2	0	0	0
Simple Assault	57	30	17	1
Intimidation	13	5	3	0
Bribery	0	0	0	0
Counterfeiting/Forgery	0	0	0	0
Vandalism	49	7	4	0
Drug/Narcotics	29	25	21	1
Drug Equipment	19	19	2	2
Embezzlement	0	0	1	0
Extortion/Blackmail	0	0	0	0
Fraud	7	1	0	0
Gambling	0	0	0	0
Kidnapping	1	0	0	0
Pornography	1	0	0	0
Prostitution	0	0	0	0
Sodomy	0	0	0	0
Sexual Assault w/Object	0	0	0	0
Fondling	3	1	0	1
Incest	0	0	0	0
Statutory Rape	0	0	0	0
Stolen Property	1	0	1	0
Weapon Law Violation	2	2	0	1
Total Group "A"	266	102	56	8

### Total Offenses - 5 year trend





	Arrests		
Group "B" Arrests	Adult	Juvenile	
Bad Checks	1	0	
Curfew/Vagrancy	0	0	
Disorderly Conduct	7	0	
DUI	21	0	
Drunkenness	4	0	
Family Offense-nonviolent	0	0	
Liquor Law Violation	9	2	
Peeping Tom	0	0	
Runaways	0	1	
Trespass	3	0	
All Other Offenses	43	11	
Total Group "B"	88	14	

# Osburn Police Department

Population: 1,542 County: Shoshone

Offense Overview	
<ul> <li>Offense total</li> </ul>	59
<ul><li>% change from 2012</li></ul>	34.1
<ul><li># of cleared offenses</li></ul>	33
<ul> <li>Percent cleared</li> </ul>	55.9
Group "A" Crime Rate per 100,000 population	3826.2
<ul> <li>Summary based reporting crime rate per 100,000 population is calculated for other state crime</li> </ul>	ng

	Offe	nses	Arre	ests
Group "A" Offenses	# Reported	# Cleared	Adult	Juvenile
Murder	1	1	1	0
Negligent Manslaughter	0	0	0	0
Rape	0	0	0	0
Robbery	0	0	0	0
Aggravated Assault	2	1	1	0
Burglary	8	3	1	1
Larceny	5	0	0	0
Motor Vehicle Theft	2	2	0	2
Arson	1	0	0	0
Simple Assault	9	7	4	0
Intimidation	5	3	3	0
Bribery	0	0	0	0
Counterfeiting/Forgery	1	1	1	0
Vandalism	5	3	0	2
Drug/Narcotics	7	5	5	0
Drug Equipment	5	4	3	0
Embezzlement	0	0	0	0
Extortion/Blackmail	0	0	0	0
Fraud	4	0	0	0
Gambling	0	0	0	0
Kidnapping	0	0	0	0
Pornography	0	0	0	0
Prostitution	0	0	0	0
Sodomy	0	0	0	0
Sexual Assault w/Object	0	0	0	0
Fondling	3	2	1	0
Incest	0	0	0	0
Statutory Rape	0	0	0	0
Stolen Property	1	1	0	0
Weapon Law Violation	0	0	0	0
Total Group "A"	59	33	20	5

#### **Arrest Overview**

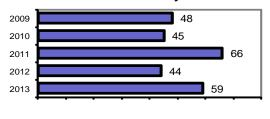
comparisons only.

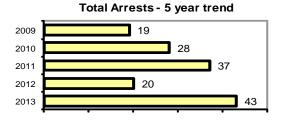
<ul> <li>Arrest total</li> </ul>	43
<ul><li>% change from 2012</li></ul>	115.0
<ul> <li>Adult arrest total</li> </ul>	36
<ul> <li>Juvenile arrest total</li> </ul>	7

Arrest Rate per 100,000 population 2788.6

## Total Offenses - 5 year trend

1232.2





	Arrests		
Group "B" Arrests	Adult	Juvenile	
Bad Checks	0	0	
Curfew/Vagrancy	0	0	
Disorderly Conduct	0	0	
DUI	3	0	
Drunkenness	0	0	
Family Offense-nonviolent	0	0	
Liquor Law Violation	1	0	
Peeping Tom	0	0	
Runaways	0	0	
Trespass	2	0	
All Other Offenses	10	2	
Total Group "B"	16	2	

# Pinehurst Police Department

Population: 1,616 County: Shoshone

Offense	Overview

<ul> <li>Offense total</li> </ul>	54
<ul><li>% change from 2012</li></ul>	80.0
<ul><li># of cleared offenses</li></ul>	16
<ul> <li>Percent cleared</li> </ul>	29.6

- Group "A" Crime Rate per 100,000 population 3341.6
- Summary based reporting crime rate per 100,000 population is calculated for other state crime comparisons only.
   1485.1

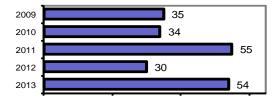
#### **Arrest Overview**

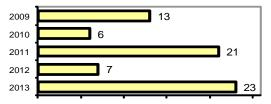
<ul> <li>Arrest total</li> </ul>	23
<ul><li>% change from 2012</li></ul>	228.6
<ul> <li>Adult arrest total</li> </ul>	21
<ul> <li>Juvenile arrest total</li> </ul>	2

Arrest Rate per 100,000 population 1423.3

	Offenses		Arrests	
Group "A" Offenses	# Reported	# Cleared	Adult	Juvenile
Murder	0	0	0	0
Negligent Manslaughter	0	0	0	0
Rape	1	0	0	0
Robbery	0	0	0	0
Aggravated Assault	1	1	1	0
Burglary	14	2	1	0
Larceny	7	0	0	0
Motor Vehicle Theft	1	0	0	0
Arson	0	0	0	0
Simple Assault	5	0	0	0
Intimidation	2	0	0	0
Bribery	0	0	0	0
Counterfeiting/Forgery	0	0	0	0
Vandalism	3	0	0	0
Drug/Narcotics	6	6	6	0
Drug Equipment	8	7	3	0
Embezzlement	0	0	0	0
Extortion/Blackmail	0	0	0	0
Fraud	3	0	0	0
Gambling	0	0	0	0
Kidnapping	0	0	0	0
Pornography	0	0	0	0
Prostitution	0	0	0	0
Sodomy	0	0	0	0
Sexual Assault w/Object	0	0	0	0
Fondling	1	0	0	0
Incest	0	0	0	0
Statutory Rape	0	0	0	0
Stolen Property	2	0	0	0
Weapon Law Violation	0	0	0	0
Total Group "A"	54	16	11	0

### Total Offenses - 5 year trend





	Arrests		
Group "B" Arrests	Adult	Juvenile	
Bad Checks	0	0	
Curfew/Vagrancy	0	0	
Disorderly Conduct	0	0	
DUI	3	0	
Drunkenness	2	0	
Family Offense-nonviolent	0	1	
Liquor Law Violation	0	0	
Peeping Tom	0	0	
Runaways	0	0	
Trespass	0	0	
All Other Offenses	5	1	
Total Group "B"	10	2	

# **Shoshone County Sheriff**

Population: 7,489 County: Shoshone

Offense Ove	
CHIENSE CIVI	PLAIDM

<ul> <li>Offense total</li> </ul>	579
<ul><li>% change from 2012</li></ul>	21.4
<ul><li># of cleared offenses</li></ul>	264
<ul> <li>Percent cleared</li> </ul>	45.6

- Group "A" Crime Rate per 100,000 population 7731.3
- Summary based reporting crime rate per 100,000 population is calculated for other state crime comparisons only.
   3178.0

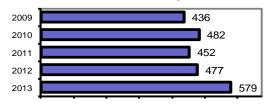
#### **Arrest Overview**

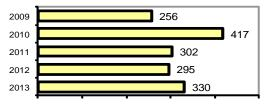
<ul> <li>Arrest total</li> </ul>	330
<ul><li>% change from 2012</li></ul>	11.9
<ul> <li>Adult arrest total</li> </ul>	294
<ul> <li>Juvenile arrest total</li> </ul>	36

Arrest Rate per 100,000 population 4406.5

	Offenses		Arre	ests
Group "A" Offenses	# Reported	# Cleared	Adult	Juvenile
Murder	0	0	0	0
Negligent Manslaughter	0	0	0	0
Rape	3	1	0	0
Robbery	0	0	0	0
Aggravated Assault	40	31	12	0
Burglary	89	11	4	1
Larceny	88	20	3	2
Motor Vehicle Theft	17	0	0	0
Arson	1	1	0	0
Simple Assault	103	81	47	8
Intimidation	29	17	2	0
Bribery	0	0	0	0
Counterfeiting/Forgery	3	0	0	0
Vandalism	97	18	3	0
Drug/Narcotics	44	41	18	3
Drug Equipment	31	31	13	1
Embezzlement	0	0	0	0
Extortion/Blackmail	0	0	0	0
Fraud	18	3	0	0
Gambling	0	0	0	0
Kidnapping	0	0	0	0
Pornography	0	0	0	0
Prostitution	0	0	0	0
Sodomy	0	0	0	0
Sexual Assault w/Object	1	1	1	0
Fondling	8	4	1	1
Incest	0	0	0	0
Statutory Rape	0	0	0	0
Stolen Property	4	2	2	0
Weapon Law Violation	3	2	0	0
Total Group "A"	579	264	106	16

### Total Offenses - 5 year trend





	Arrests		
Group "B" Arrests	Adult	Juvenile	
Bad Checks	0	0	
Curfew/Vagrancy	0	0	
Disorderly Conduct	9	0	
DUI	57	0	
Drunkenness	1	0	
Family Offense-nonviolent	0	0	
Liquor Law Violation	13	9	
Peeping Tom	0	0	
Runaways	0	0	
Trespass	0	0	
All Other Offenses	108	11	
Total Group "B"	188	20	

## Shoshone County Total

43.3

Population: 12,756 County: Shoshone

Offense Overview	
<ul> <li>Offense total</li> </ul>	958
<ul><li>% change from 2012</li></ul>	44.9
<ul> <li># of cleared offenses</li> </ul>	415

- Group "A" Crime Rate per 100,000 population 7510.2
- Summary based reporting crime rate per 100,000 population is calculated for other state crime comparisons only. 2861.4

#### **Arrest Overview**

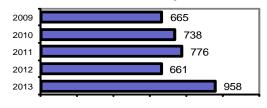
Percent cleared

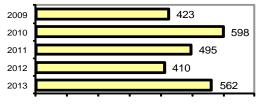
<ul> <li>Arrest total</li> </ul>	562
<ul><li>% change from 2012</li></ul>	37.1
<ul> <li>Adult arrest total</li> </ul>	495
<ul> <li>Juvenile arrest total</li> </ul>	67

Arrest Rate per 100,000 population 4405.8

	Offenses		Arre	ests
Group "A" Offenses	# Reported	# Cleared	Adult	Juvenile
Murder	1	1	1	0
Negligent Manslaughter	0	0	0	0
Rape	6	1	0	0
Robbery	0	0	0	0
Aggravated Assault	49	36	17	0
Burglary	141	19	9	3
Larceny	134	25	3	3
Motor Vehicle Theft	30	3	1	2
Arson	4	1	0	0
Simple Assault	174	118	68	9
Intimidation	49	25	8	0
Bribery	0	0	0	0
Counterfeiting/Forgery	4	1	1	0
Vandalism	154	28	7	2
Drug/Narcotics	86	77	50	4
Drug Equipment	63	61	21	3
Embezzlement	0	0	1	0
Extortion/Blackmail	0	0	0	0
Fraud	32	4	0	0
Gambling	0	0	0	0
Kidnapping	1	0	0	0
Pornography	1	0	0	0
Prostitution	0	0	0	0
Sodomy	0	0	0	0
Sexual Assault w/Object	1	1	1	0
Fondling	15	7	2	2
Incest	0	0	0	0
Statutory Rape	0	0	0	0
Stolen Property	8	3	3	0
Weapon Law Violation	5	4	0	1
Total Group "A"	958	415	193	29

### Total Offenses - 5 year trend





	Arrests		
Group "B" Arrests	Adult	Juvenile	
Bad Checks	1	0	
Curfew/Vagrancy	0	0	
Disorderly Conduct	16	0	
DUI	84	0	
Drunkenness	7	0	
Family Offense-nonviolent	0	1	
Liquor Law Violation	23	11	
Peeping Tom	0	0	
Runaways	0	1	
Trespass	5	0	
All Other Offenses	166	25	
Total Group "B"	302	38	