# Statewide Arrest



#### Statewide Arrests

#### **Total Arrests**

Reported Arrests 62,914 Change from 2012 -4.5% Rate per 100,000\* 3,903.6

The term "arrest" is defined as a physical arrest, citation or served summons. This data represents the number of persons arrested, not on charges lodged; therefore, each reporting jurisdiction submits one set of arrest data for each person per single apprehension. One set of arrest data will clear single or multiple offenses in the same incident and/or multiple incidents. Arrests on warrants issued by another jurisdiction are reported by the originating agency, not the arresting agency.

All persons arrested for the commission of a Group "A" or Group "B" crime are included in this count. Group "B" crime, which is only reported on the arrest level, encompasses offenses which are not under the Group "A" category. Excluded from this count are any traffic related arrests, with the exception of DUI, Hit and Run (of a person), and Vehicular Manslaughter.

36.5% of the weapons in arrestees possession when apprehended were firearms; 7.9% of those firearms were automatic.

#### Total Arrests by Age in 2013



29.8% of total arrestees were between 18 and 24 years of age.

2.1% increase in violent crime arrests.

11.1% decrease in DUI arrests.

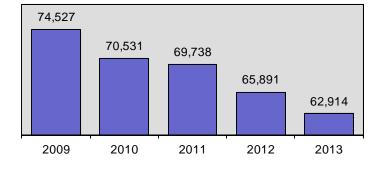
Type of Arrest

24,496 On-View (without warrant)

18,360 Taken into Custody (based on a warrant)

20,058 Cited or Summons to Court

### Total Arrests 5 Year Trend



\* Adjusted population base: 1,611,676.

#### Group "A" Arrests

	2013	% Adult	% Juvenile	Rate per 100,000	2012	Percent
Group "A" Arrests	Reporting	Arrests	Arrests	Population*	Reporting	Change
Murder	19	100.0%	0.0%	1.2	20	-5.0%
Negligent Manslaughter	2	100.0%	0.0%	0.1	1	100.0%
Forcible Sex Offenses:						
Rape	88	80.7%	19.3%	5.5	91	-3.3%
Sodomy	16	62.5%	37.5%	1.0	23	-30.4%
Sexual Assault with Object	27	63.0%	37.0%	1.7	15	80.0%
Fondling	194	71.6%	28.4%	12.0	226	-14.2%
Aggravated Assault	1,316	90.4%	9.6%	81.7	1,288	2.2%
Simple Assault	4,959	84.2%	15.8%	307.7	5,198	-4.6%
Intimidation	272	84.9%	15.1%	16.9	290	-6.2%
Kidnapping/Abduction	61	96.7%	3.3%	3.8	31	96.8%
Nonforcible Sex Offenses:						
Incest	3	66.7%	33.3%	0.2	7	-57.1%
Statutory Rape	28	100.0%	0.0%	1.7	34	-17.6%
Crimes Against Persons Total	6,985	85.1%	14.9%	433.4	7,224	-3.3%
Crimes Against Property:						
Robbery	107	87.8%	12.2%	6.6	100	7.0%
Burglary/Breaking & Entering	1,036	75.0%	25.0%	64.3	1.072	-3.4%
Larceny/Theft Offenses	5.437	73.2%	26.8%	337.4	5,921	-8.2%
Motor Vehicle Theft	182	58.2%	41.8%	11.3	197	-7.6%
Arson	60	40.0%	60.0%	3.7	79	-24.1%
Destruction of Property	989	66.9%	33.1%	61.4	1,158	-14.6%
Counterfeiting/Forgery	169	96.5%	3.5%	10.5	161	5.0%
Fraud Offenses	316	93.0%	7.0%	19.6	337	-6.2%
Embezzlement	52	96.1%	3.9%	3.2	51	2.0%
Extortion/Blackmail	4	75.0%	25.0%	0.2	3	33.3%
Bribery	1	100.0%	0.0%	0.1	1	100.0%
Stolen Property Offenses	251	86.9%	13.1%	15.6	222	13.1%
Crimes Against Property Total	8,604	74.1%	25.9%	533.9	9,302	-7.5%
. ,	3,00.	7 111 /6	20.070	000.0	0,002	11070
Crimes Against Society:		00.004	10.55	4===	0.054	10 101
Drug/Narcotic Violations	7,611	88.0%	12.0%	472.2	6,894	10.4%
Drug Equipment Violations	2,491	86.0%	14.0%	154.6	2,362	5.5%
Gambling Offenses	32	100.0%	0.0%	2.0	0	0.0%
Pornography/Obscene Material	35	71.4%	28.6%	2.2	32	9.4%
Prostitution Offenses	14	92.8%	7.2%	0.9	27	-48.1%
Weapon Law Violations	436	72.7%	27.3%	27.1	527	-17.3%
Crimes Against Society Total	10,619	86.9%	13.1%	658.9	9,842	7.9%
Total Group "A" Arrests	26,208	82.2%	17.8%	1626.1	26,368	-0.6%

### Group "B" Arrests

	2013	% Adult	% Juvenile	Rate per 100,000	2012	Percent
Group "B" Arrests	Reporting	Arrests	Arrests	Population*	Reporting	Change
Bad Checks	63	98.4%	1.6%	3.9	89	-29.2%
Curfew/Loitering/Vagrancy	347	2.6%	97.4%	21.5	386	-10.1%
Disorderly Conduct	2,014	85.2%	14.8%	125.0	2,190	-8.0%
DUI	8,129	98.9%	1.1%	504.4	9,141	-11.1%
Drunkenness	512	78.1%	21.9%	31.8	482	6.2%
Nonviolent Family Offenses	734	98.9%	1.1%	45.5	712	3.1%
Liquor Law Violations	3,167	75.9%	24.1%	196.5	4,026	-21.3%
Peeping Tom	3	33.4%	66.6%	0.2	3	0.0%
Runaway	1,030	0.0%	100.0%	63.9	1,340	-23.1%
Trespass of Real Property	749	88.4%	11.6%	46.5	804	-6.8%
All Other Offenses	19,958	88.4%	11.6%	1238.3	20,350	-1.9%
Total Group "B" Arrests	36,706	86.3%	13.7%	2277.5	39,523	-7.1%

#### Weapons in Possession of Arrestees

				Other	Unknown			
Arrested For:	Handgun	Rifle	Shotgun	Firearm	Firearm	Knife	Club	Total
Murder	3	0	0	0	1	1	0	5
Negligent Manslaughter	0	0	0	0	0	0	0	0
Rape	0	0	0	0	0	0	0	0
Robbery	3	0	2	2	1	6	1	15
Aggravated Assault	30	4	8	0	5	69	30	146
Burglary/Breaking & Entering	1	1	0	2	0	4	0	8
Larceny/Theft Offenses	6	0	3	4	2	60	2	77
Motor Vehicle Theft	1	0	0	0	0	0	0	1
Arson	0	0	0	0	0	0	0	0
Simple Assault	8	2	7	2	1	18	5	43
Intimidation	1	0	0	0	0	1	0	2
Bribery	0	0	0	0	0	0	0	0
Counterfeiting/Forgery	0	0	0	0	0	3	0	3
Destruction of Property	4	0	0	0	0	7	3	14
Drug/Narcotic Violations	49	13	12	2	10	148	14	248
Drug Equipment Violations	3	1	9	1	4	36	4	58
Embezzlement	0	0	0	0	0	0	0	0
Extortion/Blackmail	0	0	0	0	0	0	0	0
Fraud Offenses	1	0	0	0	0	0	0	1
Gambling Offenses	0	0	0	0	0	0	0	0
Kidnapping/Abduction	1	1	0	1	0	2	0	5
Pornography/Obscene Material	0	0	0	0	0	0	0	0
Prostitution Offenses	0	0	0	0	0	0	0	0
Sodomy	0	0	0	0	0	0	0	0
Sexual Assault with Object	0	0	0	0	0	0	0	0
Fondling	0	0	0	0	0	0	0	0
Stolen Property Offenses	6	0	0	0	0	4	1	11
Weapon Law Violations	59	17	9	10	3	83	22	203
Bad Checks	0	0	0	0	0	0	0	0
Curfew/Loitering/Vagrancy	0	0	0	0	0	1	1	2
Disorderly Conduct	0	0	1	0	0	10	8	19
DUI	34	8	2	1	1	41	0	87
Drunkenness	3	0	1	0	0	4	0	8
Nonviolent Family Offenses	0	0	0	0	0	2	0	2
Liquor Law Violations	1	0	2	2	0	16	3	24
Peeping Tom	0	0	0	0	0	0	0	0
Runaway	0	0	0	0	0	4	0	4
Trespass of Real Property	1	1	2	0	1	6	0	11
All Other Offenses	11	4	9	0	5	81	7	117
Total	226	52	67	27	34	607	101	1,114

#### Jurisdictional Residency of Arrestees

This information identifies if arrestee resides within the locality where the crime was committed.

Crimes Against:	Resident	Non-Resident	Unknown
Persons	5,607	1,253	125
Property	5,776	2,643	185
Society	6,862	3,596	161
Group "B" Arrests	26,014	9,884	808
Total	44,259	17,376	1,279
Percentage of Total Arrests	70.3%	27.6%	2.0%

# Arrestees By Race & Ethnicity

			American		-			
			Indian/				Non	
Offense	White	Black	Alaskan Native	Asian	Unk	Hispanic	Hispanic	Unk
Murder	18	0	1	0	0	3	15	1
Negligent Manslaughter	2	0	0	0	0	0	2	0
Rape	77	3	0	3	5	17	64	7
Robbery	90	9	2	0	6	19	82	6
Aggravated Assault	1,185	37	33	11	50	205	1,040	71
Burglary/Breaking & Entering	959	12	16	4	45	150	829	57
Larceny/Theft Offenses	4,736	116	133	25	427	522	4,325	590
Motor Vehicle Theft	159	2	7	0	14	37	133	12
Arson	52	1	1	0	6	7	47	6
Simple Assault	4,448	119	133	36	223	648	3,994	317
Intimidation	233	10	5	1	23	24	222	26
Bribery	1	0	0	0	0	0	1	0
Counterfeiting/Forgery	146	11	4	1	7	19	141	9
Destruction of Property	880	22	17	5	65	135	779	75
Drug/Narcotic Violations	6,627	168	117	36	663	914	5,953	744
Drug Equipment Violations	2,205	42	50	13	181	255	2,017	219
Embezzlement	49	0	0	0	3	6	43	3
Extortion/Blackmail	1	0	1	0	2	1	2	1
Fraud Offenses	279	14	5	1	17	34	260	22
Gambling Offenses	24	2	0	2	4	0	28	4
Kidnapping/Abduction	58	0	1	0	2	10	47	4
Pornography/Obscene Material	31	1	0	0	3	3	30	2
Prostitution Offenses	8	5	0	1	0	0	12	2
Sodomy	15	0	0	0	1	0	15	1
Sexual Assault with Object	25	1	0	0	1	3	23	1
Fondling	183	2	3	0	6	31	155	8
Incest	3	0	0	0	0	0	3	0
Statutory Rape	25	3	0	0	0	4	24	0
Stolen Property Offenses	228	9	2	1	11	31	204	16
Weapon Law Violations	398	7	6	1	24	73	331	32
Bad Checks	55	1	1	0	6	4	50	9
Curfew/Loitering/Vagrancy	289	7	4	2	45	53	243	51
Disorderly Conduct	1,739	48	60	8	159	315	1,512	187
DUI	7,067	81	198	33	750	990	6,219	920
Drunkenness	462	14	12	4	20	164	326	22
Nonviolent Family Offenses	676	19	8	2	29	45	573	116
Liquor Law Violations	2,712	52	81	20	302	348	2,461	358
Peeping Tom	3	0	0	0	0	1	2	0
Runaway	919	34	21	7	49	164	799	67
Trespass of Real Property	634	22	22	3	68	59		_
All Other Offenses	17,871	432	635	96	924	2,381	16,408	
Total	55,572	1,306	1,579		4,141	7,675		_

#### **Adult Arrests**

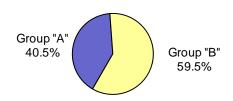
#### **Adult Arrest by Gender**

Offense	Male	Female
Murder	14	5
Negligent Manslaughter	2	0
Rape	71	0
Robbery	74	20
Aggravated Assault	1,026	164
Burglary/Breaking & Entering	590	187
Larceny/Theft Offenses	2,312	1,670
Motor Vehicle Theft	86	20
Arson	21	3
Simple Assault	2,982	1,193
Intimidation	188	43
Bribery	100	0
Counterfeiting/Forgery	98	65
Destruction of Property	534	128
Drug/Narcotic Violations	4,982	1,717
Drug Equipment Violations	1,534	607
Embezzlement	25	25
Extortion/Blackmail	23	1
Fraud Offenses	179	115
Gambling Offenses	28	4
Kidnapping/Abduction	46	13
Pornography/Obscene Material	23	2
Prostitution Offenses	5	8
Sodomy	9	1
Sexual Assault with Object	17	0
Fondling	134	5
Incest	2	0
Statutory Rape	26	2
Stolen Property Offenses	161	57
Weapon Law Violations	287	30
Bad Checks	32	30
Curfew/Loitering/Vagrancy	5	4
Disorderly Conduct	1,286	430
DUI	5,860	2,179
Drunkenness	327	73
Nonviolent Family Offenses	495	231
Liquor Law Violations	1,760	645
Peeping Tom	1,700	0 .0
Runaway	N/A	N/A
Trespass of Real Property	515	147
All Other Offenses	12,867	4,773
Total	38,607	14,597

#### **Total Adult Arrests**

Reported Adult Arrests 53,204 Change from 2012 -2.6%

#### **Adult Arrests by Category**



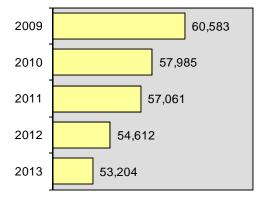
89.8% of violent crime arrests were adults.

11.1% decrease in adult DUI arrests.

88% of drug/narcotic arrests were adults.

35.3% of adult arrests were between 18 and 24 years of age.

#### Total Adult Arrests 5 Year Trend



# 

### Adult Arrests by Age

Offenses	18/19	20/24	25/29	30/34	35/39	40/44	45/49	50/54	55/59	60+	unk.	Total
Murder	0	6	2	4	1	1	1	2	1	1	0	19
Negligent Manslaughter	0	2	0	0	0	0	0	0	0	0	0	2
Rape	11	29	8	9	6	2	1	2	1	2	0	71
Robbery	17	29	14	17	4	6	5	0	2	0	0	94
Aggravated Assault	61	228	210	195	146	113	90	74	42	28	3	1,190
Burglary/B & E	124	219	129	102	73	51	43	18	12	6	0	777
Larceny/Theft Offenses	618	1,025	614	527	305	266	223	180	110	98	16	3,982
Motor Vehicle Theft	16	22	27	17	7	7	6	4	0	0	0	106
Arson	5	3	3	1	3	1	4	4	0	0	0	24
Simple Assault	228	775	770	681	502	375	325	265	125	116	13	4,175
Intimidation	13	30	34	38	35	21	20	15	6	17	2	231
Bribery	0	0	0	0	0	0	1	0	0	0	0	1
Counterfeiting/Forgery	7	40	28	26	29	11	12	4	5	0	1	163
Destruction of Property	89	173	129	88	55	49	38	14	13	13	1	662
Drug/Narcotic Offenses	1,037	1,807	1,105	892	571	424	349	274	146	73	21	6,699
Drug Equipment Offenses	365	658	357	241	166	142	95	65	39	9	4	2,141
Embezzlement	5	12	10	3	8	5	0	3	2	1	1	50
Extortion/Blackmail	0	1	0	1	1	0	0	0	0	0	0	3
Fraud Offenses	21	60	53	50	38	28	20	15	5	4	0	294
Gambling Offenses	0	0	4	11	2	3	2	2	2	5	1	32
Kidnapping/Abduction	4	11	15	9	10	3	5	1	1	0	0	59
Pornography	2	4	7	3	7	1	1	0	0	0	0	25
Prostitution Offenses	1	3	2	4	1	0	1	0	1	0	0	13
Sodomy	2	2	3	1	0	1	0	1	0	0	0	10
Sexual Assault w/Object	5	3	1	3	1	1	0	1	1	1	0	17
Fondling	16	28	19	19	10	14	8	8	6	9	2	139
Incest	0	1	0	0	0	1	0	0	0	0	0	2
Statutory Rape	9	12	5	2	0	0	0	0	0	0	0	28
Stolen Property Offenses	27	60	39	37	18	18	9	6	3	1	0	218
Weapon Law Violations	38	67	43	47	29	19	18	25	11	20	0	317
Bad Checks	5	8	12	9	11	3	6	3	2	2	1	62
Curfew/Loitering/Vagrancy	1	1	1	1	0	2	1	0	2	0	0	9
Disorderly Conduct	132	444	284	228	155	123	137	88	63	56	6	1,716
DUI	281	1,538	1,310	1,069	818	819	716	674	369	383	62	8,039
Drunkenness	95	101	53	39	23	24	28	18	12	5	2	400
Nonviolent Family Offenses	35	138	139	120	112	70	38	36	25	11	2	726
Liquor Law Violations	927	718	159	123	86	103	99	86	55	42	7	2,405
Peeping Tom	0	0	1	0	0	0	0	0	0	0	0	1
Trespass of Real Property	52	131	95	79	58	56	66	57	40	24	4	662
All Other Offenses	1,638	4,500	3,140	2,560	1,732	1,379	1,048	865	417	307	54	17,640
Total	5,887	12,889	8,825	7,256	5,023	4,142	3,416	2,810	1,519	1,234	203	53,204

#### Juvenile Arrests

\*\*COMBRONSONESSONO CONTRACTO COMBRONSONESSONO DE COMBRONSONO CONTRACTOR CO

#### Juvenile Arrest by Gender

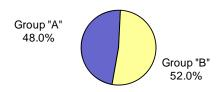
Juvenile Arrest by Gender								
Offense	Male	Female						
Murder	0	0						
Negligent Manslaughter	0	0						
Rape	16	1						
Robbery	11	2						
Aggravated Assault	100	26						
Burglary/Breaking & Entering	218	41						
Larceny/Theft Offenses	946	509						
Motor Vehicle Theft	57	19						
Arson	32	4						
Simple Assault	511	273						
Intimidation	36	5						
Bribery	0	0						
Counterfeiting/Forgery	5	1						
Destruction of Property	274	53						
Drug/Narcotic Violations	688	224						
Drug Equipment Violations	254	96						
Embezzlement	2	0						
Extortion/Blackmail	0	1						
Fraud Offenses	15	7						
Gambling Offenses	0	0						
Kidnapping/Abduction	1	1						
Pornography/Obscene Material	8	2						
Prostitution Offenses	1	0						
Sodomy	6	0						
Sexual Assault with Object	9	1						
Fondling	51	4						
Incest	1	0						
Statutory Rape	0	0						
Stolen Property Offenses	27	6						
Weapon Law Violations	111	8						
Bad Checks	1	0						
Curfew/Loitering/Vagrancy	211	127						
Disorderly Conduct	211	87						
DUI	69	21						
Drunkenness	69	43						
Nonviolent Family Offenses	5	3						
Liquor Law Violations	500	262						
Peeping Tom	1	1						
Runaway	507	523						
Trespass of Real Property	68	19						
All Other Offenses	1,643	675						
Total	6,665	3,045						

<u>Total</u>	<u>Juvenile</u>	<u>Arrests</u>

Reported Juvenile Arrests 9,710 Change from 2012 -13.9%

Under the UCR guidelines, a juvenile is counted as "arrested" when the circumstances are such that if the juvenile were an adult, an arrest would have been reported. Any situation involving a juvenile, in lieu of an actual arrest, is summoned, cited, or notified to appear before a juvenile court or similar authority for a violation of the law, is reported as an arrest.

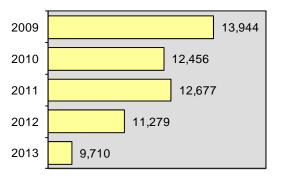
#### Juvenile Arrests by Category



50.4% of juvenile arrestees were between 13-15 years of age.

33.8% of juveniles arrested were handled within department (e.g., released to parents; released with warning) and not referred to other authorities, such as juvenile court.

## Total Juvenile Arrests 5 Year Trend



# \*

### Juvenile Arrests by Age

Offenses	10 & Under	11-12	13-14	15	16	17	Total
Murder	0	0	0	0	0	0	0
Negligent Manslaughter	0	0	0	0	0	0	0
Rape	0	3	4	3	1	6	17
Robbery	0	0	0	2	6	5	13
Aggravated Assault	6	16	34	19	22	29	126
Burglary/B & E	3	20	73	65	50	48	259
Larceny/Theft Offenses	39	147	368	306	304	291	1,455
Motor Vehicle Theft	2	3	26	15	14	16	76
Arson	4	7	16	4	3	2	36
Simple Assault	34	109	241	153	112	135	784
Intimidation	0	11	10	5	11	4	41
Bribery	0	0	0	0	0	0	0
Counterfeiting/Forgery	0	0	1	0	3	2	6
Destruction of Property	25	45	101	58	59	39	327
Drug/Narcotic Violations	1	28	160	183	247	293	912
Drug Equipment Violations	0	7	58	58	79	148	350
Embezzlement	0	0	0	0	0	2	2
Extortion/Blackmail	0	0	0	1	0	0	1
Fraud Offenses	0	1	3	4	6	8	22
Gambling Offenses	0	0	0	0	0	0	0
Kidnapping/Abduction	0	0	1	0	0	1	2
Pornography	0	2	4	2	1	1	10
Prostitution Offenses	0	0	0	0	1	0	1
Sodomy	1	1	2	1	0	1	6
Sexual Assault w/Object	0	0	7	2	1	0	10
Fondling	2	7	17	12	6	11	55
Incest	0	0	1	0	0	0	1
Statutory Rape	0	0	0	0	0	0	0
Stolen Property Offenses	0	2	10	5	8	8	33
Weapon Law Violations	4	14	41	19	19	22	119
Bad Checks	0	1	0	0	0	0	1
Curfew/Loitering/Vagrancy	0	11	75	79	85	88	338
Disorderly Conduct	5	22	98	60	51	62	298
DUI	0	0	2	4	25	59	90
Drunkenness	0	0	17	13	27	55	112
Nonviolent Family Offenses	0	0	1	0	0	7	8
Liquor Law Violations	1	10	82	154	196	319	762
Peeping Tom	0	0	1	1	0	0	2
Runaways	4	37	275	241	240	233	1,030
Trespass of Real Property	2	7	17	18	19	24	87
All Other Offenses	12	89	458	454	646	659	2,318
Total	145	600	2,204	1,941	2,242	2,578	9,710

# Adult/Juvenile Arrests 5 Year Trend

	20	09	20	10	2011 2012		20	)13		
Offense	Adult	Juvenile	Adult	Juvenile	Adult	Juvenile	Adult	Juvenile	Adult	Juvenile
Murder	14	2	14	0	19	0	19	1	19	0
Neg. Manslaughter	4	0	2	0	0	0	1	0	2	0
Rape	93	28	92	22	70	12	83	8	71	17
Robbery	112	11	89	18	83	12	83	17	94	13
Aggravated Assault	1,150	169	1,047	131	1,111	143	1,147	141	1,190	126
Burglary/B&E	676	364	682	363	772	303	790	282	777	259
Larceny/Theft	3,652	2,419	3,539	2,172	4,218	2,201	4,077	1,844	3,982	1,455
Motor Vehicle Theft	105	90	122	73	122	77	123	74	106	76
Arson	21	59	12	42	18	38	22	57	24	36
Simple Assault	4,598	1,082	4,506	1,102	4,481	1,129	4,299	899	4,175	784
Intimidation	244	46	264	40	224	43	257	33	231	41
Bribery	2	0	1	0	0	0	1	0	1	0
Counterfeiting/Forgery	176	13	218	9	160	5	157	4	163	6
Destruction of Property	764	542	666	512	728	543	737	421	662	327
Drug/Narcotic Viol.	5,031	826	5,659	911	5,967	1,073	5,860	1,034	6,699	912
Drug Equipment Viol.	1,725	264	1,742	342	2,068	421	2,006	356	2,141	350
Embezzlement	81	7	68	2	65	2	50	1	50	2
Extortion/Blackmail	4	2	3	4	6	3	3	0	3	1
Fraud Offenses	276	36	271	22	279	26	312	25	294	22
Gambling Offenses	0	0	0	0	0	0	0	0	32	0
Kidnapping/Abduction	41	1	41	1	45	1	30	1	59	2
Pornography	19	13	20	17	25	9	18	14	25	10
Prostitution Offenses	5	0	14	0	18	0	27	0	13	1
Sodomy	24	6	6	6	6	4	10	13	10	6
Sexual Assault w/Object	14	2	8	6	13	4	13	2	17	10
Fondling	158	71	149	87	165	62	160	66	139	55
Incest	3	3	3	0	4	1	5	2	2	1
Statutory Rape	56	0	52	0	45	0	34	0	28	0
Stolen Property	128	49	193	49	207	50	176	46	218	33
Weapon Law Violations	416	139	378	140	360	104	395	132	317	119
Bad Checks	178	1	176	1	145	2	89	0	62	1
Curfew/Loiter/Vagrancy	6	536	11	474	15	434	8	378	9	338
Disorderly Conduct	2,141	564	2,076	583	1,887	570	1,787	403	1,716	298
DUI	12,147	180	10,594	132	9,551	122	9,023	118	8,039	90
Drunkenness	336	15	289	16	388	49	410	72	400	112
Nonviolent Family	778	14	787	13	766	12	704	8	726	8
Liquor Law Violations	4,691	1,840	3,848	1,292	3,447	1,220	3,001	1,025	2,405	762
Peeping Tom	13	0	8	1	10	1	3	0	1	2
Runaway	0	1,442	0	1,227	0	1,297	0	1,340	0	1,030
Trespass	585	114	653	145	641	133	685	119	662	87
All Other Offenses	20,116	2,994	19,682	2,591	18,932	2,571	18,007	2,343	17,640	2,318
Total	60,583	13,944	57,985	_	57,061	12,677	54,612	11,279	53,204	9,710
Total Arrests		74,527		70,531		69,738		65,891		62,914