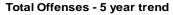
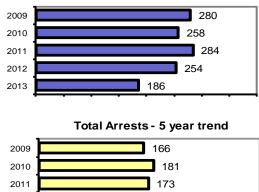
Buhl Police Department

Population: 4,183 County: Twin Falls

Dum Ponce Department				Cou	inty: I	win Falls
			Offe	enses	Arre	ests
		Group "A" Offenses	# Reported	# Cleared	Adult	Juvenile
		Murder	0	0	0	0
Offense Overview		Negligent Manslaughter	0	0	0	0
 Offense total 	186	Rape	1	0	0	0
 % change from 2012 	-26.8	Robbery	0	0	0	0
 # of cleared offenses 	83	Aggravated Assault	6	5	2 2	0
 Percent cleared 	44.6	Burglary	16	3	2	7
		Larceny	53	13	7	5
 Group "A" Crime Rate 		Motor Vehicle Theft	0	0	0	0
per 100,000 population	4446.6	Arson	2	0	0	0
		Simple Assault	29	25	9	4
 Summary based reporting 	g	Intimidation	5	3	1	0
crime rate per 100,000		Bribery	0	0	0	0
population is calculated		Counterfeiting/Forgery	4	0	0	0
for other state crime		Vandalism	31	4	2	0
comparisons only.	1864.7	Drug/Narcotics	6	5	5	0
		Drug Equipment	14	13	8	0
		Embezzlement	0	0	0	0
		Extortion/Blackmail	0	0	0	0
Arrest Overview		Fraud	8	3	1	0
 Arrest total 	226	Gambling	0	0	0	0
 % change from 2012 	-16.0	Kidnapping	3	2	1	0
 Adult arrest total 	166	Pornography	0	0	0	0
 Juvenile arrest total 	60	Prostitution	0	0	0	0
		Sodomy	0	0	0	0
 Arrest Rate per 		Sexual Assault w/Object		0	0	0
100,000 population	5402.8	Fondling	3	3	1	1
		Incest	0	0	0	0
		Statutory Rape	0	0	0	0
		Stolen Property	1	1	0	1
		Weapon Law Violation	4	3	1	0
		Total Group "A"	186	83	40	18





269

226

	Arrests		
Group "B" Arrests	Adult	Juvenile	
Bad Checks	5	0	
Curfew/Vagrancy	0	1	
Disorderly Conduct	4	0	
DUI	15	1	
Drunkenness	0	0	
Family Offense-nonviolent	4	0	
Liquor Law Violation	4	5	
Peeping Tom	0	0	
Runaways	0	13	
Trespass	1	0	
All Other Offenses	93	22	
Total Group "B"	126	42	

Agency/County Information

2012 2013

Filer Police Department

Population: County:

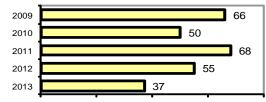
2,575 Twin Falls

			Offe	nses	Arre	ests
		Group "A" Offenses	# Reported	# Cleared	Adult	Juvenile
		Murder	0	0	0	0
Offense Overview		Negligent Manslaughter	0	0	0	0
 Offense total 	32	Rape	1	1	0	0
 % change from 2012 	28.0	Robbery	0	0	0	0
 # of cleared offenses 	19	Aggravated Assault	2	1	1	0
 Percent cleared 	59.4	Burglary	6	0	0	0
		Larceny	2	0	0	0
 Group "A" Crime Rate 		Motor Vehicle Theft	2	2	0	2
per 100,000 population	1242.7	Arson	0	0	0	0
		Simple Assault	6	6	6	1
 Summary based reportir 	ng	Intimidation	2	2	0	1
crime rate per 100,000		Bribery	0	0	0	0
population is calculated		Counterfeiting/Forgery	0	0	0	0
for other state crime		Vandalism	2	0	0	0
comparisons only.	504.9	Drug/Narcotics	4	4	2	0
		Drug Equipment	3	3	0	0
		Embezzlement	0	0	0	0
		Extortion/Blackmail	0	0	0	0
Arrest Overview		Fraud	2	0	0	0
 Arrest total 	37	Gambling	0	0	0	0
 % change from 2012 	-32.7	Kidnapping	0	0	0	0
 Adult arrest total 	30	Pornography	0	0	0	0
 Juvenile arrest total 	7	Prostitution	0	0	0	0
		Sodomy	0	0	0	0
 Arrest Rate per 		Sexual Assault w/Object	0	0	0	0
100,000 population	1436.9	Fondling	0	0	0	0
		Incest	0	0	0	0
		Statutory Rape	0	0	0	0
		Stolen Property	0	0	0	0
		Weapon Law Violation	0	0	0	0
		Total Group "A"	32	19	9	4





Total Arrests - 5 year trend



	Arrests		
Group "B" Arrests	Adult	Juvenile	
Bad Checks	0	0	
Curfew/Vagrancy	0	0	
Disorderly Conduct	1	0	
DUI	8	0	
Drunkenness	0	0	
Family Offense-nonviolent	5	0	
Liquor Law Violation	1	0	
Peeping Tom	0	0	
Runaways	0	0	
Trespass	0	0	
All Other Offenses	6	3	
Total Group "B"	21	3	

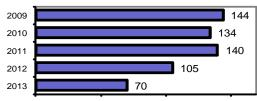
Agency/County Information

Kimberly Police Department

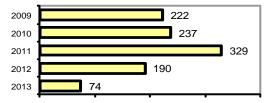
Population: 3,351 County: Twin Falls

Offense total 70 Rape 0 0 0 % change from 2012 -33.3 Robbery 0 0 0 % change from 2012 -33.3 Robbery 0 0 0 0 % of cleared offenses 38 Aggravated Assault 1 0 0 0 Percent cleared 54.3 Burglary 11 3 2 2 Larceny 10 5 3 4 of oup "A" Crime Rate Motor Vehicle Theft 0 0 0 0 per 100,000 population 2088.9 Simple Assault 24 18 12 2 Summary based reporting Intimidation 1 0 0 0 0 0 for other state crime Simple Assault 24 18 12 2 1 1 comparisons only. 656.5 Drug/Narcotics 4 3 1 1 1 Arrest total 74 Gambling 0 0 0 0 0 0 Arrest total	2			~ ~ ~ ~ ~ ~ ~ ~ ~ ~ ~ ~ ~ ~ ~ ~ ~ ~ ~ ~			
Offense Overview Murder 0 0 0 0 • Offense total 70 Rape 0 0 0 0 • % change from 2012 -33.3 Robbery 0 0 0 0 • # of cleared offenses 38 Aggravated Assault 1 0 0 0 • Group 'A" Crime Rate per 100,000 population 2088.9 Intimidation 1 0 0 0 • Summary based reporting crime rate per 100,000 Intimidation 1 0 0 0 0 of other state crime comparisons only. 656.5 Starger per tool 0 0 0 0 0 Arrest Overview - 6 74 Gambling 0							
Offense Overview Negligent Manslaughter 0 0 0 • Offense total 70 Rape 0 0 0 0 • % change from 2012 -33.3 Robbery 0 0 0 0 • # of cleared offenses 38 Aggravated Assault 1 0 0 0 • Group "A" Crime Rate per 100,000 population 2088.9 Arson 0 0 0 0 • Summary based reporting crime rate per 100,000 Bribery 0 0 0 0 0 • Summary based reporting crime rate per 100,000 Bribery 0				# Reported			Juvenile
• Offense total 70 Rape 0 0 0 * d change from 2012 -33.3 Robbery 0 0 0 0 * d cleared offenses 38 Aggravated Assault 1 0 0 0 Percent cleared 54.3 Burglary 11 3 2 2 • Group "A" Crime Rate per 100,000 population 2088.9 Arson 0 0 0 0 • Summary based reporting crime rate per 100,000 Dimple Assault 24 18 12 22 • Summary based reporting crime rate per 100,000 Bribery 0				0	0	0	0
• % change from 2012 -33.3 Robbery 0 0 0 0 • # of cleared offenses 38 Aggravated Assault 1 0 0 0 • Forcent cleared 54.3 Burglary 11 3 2 2 • Group "A" Crime Rate Motor Vehicle Theft 0 0 0 0 • Group "A" Crime Rate Motor Vehicle Theft 0 0 0 0 • Summary based reporting Intimidation 1 0 0 0 0 crime rate per 100,000 Bribery 0 0 0 0 0 0 0 population is calculated Counterfeiting/Forgery 0 0 0 0 0 0 0 comparisons only. 656.5 Drug Raupiment 2 2 0 </td <td>Offense Overview</td> <td></td> <td>Negligent Manslaughter</td> <td>0</td> <td>0</td> <td>0</td> <td>0</td>	Offense Overview		Negligent Manslaughter	0	0	0	0
• # of cleared offenses 38 Aggravated Assault 1 0 0 0 • Percent cleared 54.3 Burglary 11 3 2 2 • Group "A" Crime Rate burglary 10 5 3 44 per 100,000 population 2088.9 Arson 0 0 0 0 • Summary based reporting Intimidation 1 0 0 0 0 0 • Summary based reporting Intimidation 1 0	 Offense total 	70	Rape	0	0	0	0
• Percent cleared 54.3 Burglary 11 3 2 2 • Group "A" Crime Rate per 100,000 population 2088.9 Motor Vehicle Theft 0 0 0 • Summary based reporting crime rate per 100,000 population is calculated Counterfeiting/Forgery 0 0 0 0 • Summary based reporting crime rate per 100,000 population is calculated Counterfeiting/Forgery 0 0 0 0 • for other state crime comparisons only. 656.5 Drug/Narcotics 4 3 1 1 • Arrest Overview - Fraud 0 0 0 0 • Arrest total 74 Gambling 0 0 0 0 • Arrest total 74 Gambling 0 0 0 0 • Arrest total 74 Gambling 0 0 0 0 • Arrest Rate per Sexual Assault w/Object 0 0 0 0 • Arrest Rate per Sexual Assault w/Object 0 0 0 0 0 • Arrest Rate per Sodomy 0 <	 % change from 2012 	-33.3	Robbery	0	0	0	0
• Group "A" Crime Rate per 100,000 population 2088.9 Larceny 10 5 3 4 • Group "A" Crime Rate per 100,000 population 2088.9 Motor Vehicle Theft 0 0 0 0 • Summary based reporting crime rate per 100,000 population is calculated for other state crime comparisons only. 1 0 <td> # of cleared offenses </td> <td>38</td> <td>Aggravated Assault</td> <td>1</td> <td>0</td> <td>0</td> <td>0</td>	 # of cleared offenses 	38	Aggravated Assault	1	0	0	0
• Group "A" Crime Rate per 100,000 population 2088.9 Motor Vehicle Theft 0 0 0 0 • Summary based reporting crime rate per 100,000 population is calculated for other state crime comparisons only. Intimidation 1 0 0 0 • Counterfeiting/Forgery for other state crime comparisons only. 656.5 Drug/Narcotics 4 3 1 1 • Arrest Overview 656.5 Drug/Narcotics 4 3 1 1 • Arrest total 74 Gambling 0 0 0 0 • Arrest total 74 Gambling 0 0 0 0 • Arrest total 74 Gambling 0 0 0 0 • Arrest total 74 Sexual Assault w/Object 0 0 0 0 • Arrest Rate per 100,000 population 2208.3 Fondling 3 2 1 1 • Motor Vehicle Theft 0 0 0 0 0 0 0 • Arrest total 74 Sexual Assault w/Object 0 0 0 0 0 0	 Percent cleared 	54.3	Burglary	11	3	2	2
per 100,000 population 2088.9 Arson 0 0 0 0 Summary based reporting crime rate per 100,000 population is calculated for other state crime comparisons only. Intimidation 1 0 0 0 0 Drug/Narcotics 4 3 1 1 0 0 0 0 Arrest Overview 656.5 Drug/Narcotics 4 3 1 1 Arrest total 74 Gambling 0 0 0 0 0 Arrest total 74 Fraud 0 0 0 0 0 Arrest Rate per 30 Portography 0 0 0 0 0 0 Arrest Rate per 2208.3 Fondling 3 2 1 1 Itol,000 population 2208.3 Fondling 0 0 0 0 Arrest Rate per Statutory Rape 0 0 0 0 0 0 Itol,000 population 2208.3 Fondling 3 2 1 1 0			Larceny	10	5	3	4
Summary based reporting crime rate per 100,000 population is calculated for other state crime comparisons only. Simple Assault 24 18 12 2 Number of the state crime comparisons only. Intimidation 1 0 0 0 Arrest Overview 0 0 0 0 0 0 Arrest total 74 Gambling 0 0 0 0 Adult arrest total 30 Prosgraphy 0 0 0 0 Arrest Rate per 200,000 0 0 0 0 0 0 100,000 population 2208.3 Fondling 3 2 1 1 0	 Group "A" Crime Rate 		Motor Vehicle Theft	0	0	0	0
 Summary based reporting crime rate per 100,000 population is calculated for other state crime comparisons only. 656.5 Drug/Narcotics Drug/Narcotics Drug/Narcotics Drug/Narcotics Drug/Narcotics Drug Equipment 2 0 0	per 100,000 population	2088.9	Arson	0	0	0	0
crime rate per 100,000 Bribery 0 0 0 population is calculated for other state crime comparisons only. 656.5 Bribery 0 0 1 00 comparisons only. 656.5 Drug/Narcotics 4 3 1 1 Drug Equipment 2 2 0 00 0 0 Arrest Overview Fraud 0 0 0 0 0 0 • Arrest total 74 Gambling 0 0 0 0 0 0 • Adult arrest total 44 Pornography 0 0 0 0 0 0 • Arrest Rate per Sedomy 0 <td< td=""><td></td><td></td><td>Simple Assault</td><td>24</td><td>18</td><td>12</td><td>2</td></td<>			Simple Assault	24	18	12	2
population is calculated for other state crime comparisons only.Counterfeiting/Forgery Vandalism010for other state crime comparisons only.656.5Drug/Narcotics4311Drug Equipment Extortion/Blackmail22000Arrest Overview • Arrest total74Gambling0000• Arrest total74Gambling0000• Arrest total74Fraud0000• Adult arrest total44Pornography0000• Arrest Rate per 100,000 population2208.3Fondling3211• Arrest Rate per 100,000 population2208.3Fondling3211• Arrest Rate per 100,000 population2208.3Fondling3211• Arrest Nate per 100,000 population2208.3Fondling3211• Arrest Nate per 100,000 population20000• Arrest Rate per 100,000 population20000• Arrest Nate per 100,000 population00000• Arrest Rate per 100,000 population00000• Arrest Rate per 100,000 population00000• Arrest Nate per 100,000 population00000• Arrest Nate per 100,000 popula	 Summary based reportir 	ng	Intimidation	1	0	0	0
for other state crime comparisons only. Vandalism 11 4 2 1 comparisons only. 656.5 Drug/Narcotics 4 3 1 1 Drug Equipment 2 2 0 0 0 0 0 Arrest Overview Fraud 0 0 0 0 0 0 0 Arrest total 74 Gambling 0	crime rate per 100,000	-	Bribery	0	0	0	0
comparisons only. 656.5 Drug/Narcotics 4 3 1 1 Drug Equipment 2 2 0 0 Embezzlement 0 0 0 0 Arrest Overview Fraud 0 0 0 0 • Arrest total 74 Gambling 0 0 0 0 • Arrest total 74 Gambling 0 0 0 0 0 • Adult arrest total 44 Pornography 0 0 0 0 0 0 0 • Adult arrest total 30 Prostitution 0 <td>population is calculated</td> <td></td> <td>Counterfeiting/Forgery</td> <td>0</td> <td>0</td> <td>1</td> <td>0</td>	population is calculated		Counterfeiting/Forgery	0	0	1	0
Drug Equipment 2 2 0 00 Arrest Overview Embezzlement 0 0 0 0 Arrest total 74 Gambling 0 0 0 0 Arrest total 74 Gambling 0 0 0 0 0 Adult arrest total 44 Pornography 0 0 0 0 0 Adult arrest total 44 Pornography 0 0 0 0 Juvenile arrest total 30 Prostitution 0 0 0 0 Arrest Rate per Sexual Assault w/Object 0 0 0 0 0 100,000 population 2208.3 Fondling 3 2 1 1 Incest 0 0 0 0 0 0 Weapon Law Violation 2 0 0 0 0	for other state crime		Vandalism	11	4	2	1
Drug Equipment 2 2 0 00 Arrest Overview Embezzlement 0 0 0 0 Arrest total 74 Gambling 0 0 0 0 Arrest total 74 Gambling 0 0 0 0 0 Adult arrest total 44 Pornography 0 0 0 0 0 Adult arrest total 44 Pornography 0 0 0 0 Juvenile arrest total 30 Prostitution 0 0 0 0 Arrest Rate per Sexual Assault w/Object 0 0 0 0 0 100,000 population 2208.3 Fondling 3 2 1 1 Incest 0 0 0 0 0 0 Weapon Law Violation 2 0 0 0 0	comparisons only.	656.5	Drug/Narcotics	4	3	1	1
Arrest Overview Embezzlement 0 0 0 0 Arrest total 74 Fraud 0	. ,		-	2		0	0
Arrest Overview Fraud 0 0 0 • Arrest total 74 Gambling 0 0 0 0 • % change from 2012 -61.1 Kidnapping 0 0 0 0 0 • Adult arrest total 44 Pornography 0 </td <td></td> <td></td> <td></td> <td>0</td> <td></td> <td>0</td> <td>0</td>				0		0	0
• Arrest total 74 Gambling 0 0 0 • % change from 2012 -61.1 Kidnapping 0 0 0 0 • Adult arrest total 44 Pornography 0 0 0 0 0 • Juvenile arrest total 30 Prostitution 0 0 0 0 0 • Arrest Rate per Sexual Assault w/Object 0 0 0 0 0 100,000 population 2208.3 Fondling 3 2 1 1 Incest 0 0 0 0 0 0 Veapon Law Violation 2 0 0 0 0			Extortion/Blackmail	0	0	0	0
• % change from 2012 -61.1 Kidnapping 0 0 0 • Adult arrest total 44 Pornography 0 0 0 0 • Juvenile arrest total 30 Prostitution 0 0 0 0 0 • Arrest Rate per Sexual Assault w/Object 0 0 0 0 0 100,000 population 2208.3 Fondling 3 2 1 1 Incest 0 0 0 0 0 0 Veapon Law Violation 2 0 0 0 0	Arrest Overview		Fraud	0	0	0	0
• Adult arrest total 44 Pornography 0 0 0 • Juvenile arrest total 30 Prostitution 0 0 0 0 • Arrest Rate per Sexual Assault w/Object 0 0 0 0 0 • Arrest Rate per Sexual Assault w/Object 0 0 0 0 0 • I00,000 population 2208.3 Fondling 3 2 1 1 1 Incest 0 0 0 0 0 0 0 0 Statutory Rape 0 0 0 0 0 0 0 0 Weapon Law Violation 2 0 0 0 0 0 0	 Arrest total 	74	Gambling	0	0	0	0
• Juvenile arrest total 30 Prostitution 0 0 0 0 • Arrest Rate per Sexual Assault w/Object 0 0 0 0 0 100,000 population 2208.3 Fondling 3 2 1 1 Incest 0 0 0 0 0 0 Statutory Rape 0 0 0 0 0 0 Weapon Law Violation 2 0 0 0 0 0 0	 % change from 2012 	-61.1	Kidnapping	0	0	0	0
• Juvenile arrest total 30 Prostitution 0	5	44		0	0	0	0
• Arrest Rate per 100,000 population Sexual Assault w/Object 0	 Juvenile arrest total 	30	• • •	0	0	0	0
• Arrest Rate per 100,000 population Sexual Assault w/Object 0			Sodomy	0	0	0	0
100,000 population 2208.3 Fondling 3 2 1 1 Incest 0	 Arrest Rate per 		-	0	0	0	0
Incest000Statutory Rape000Stolen Property110Weapon Law Violation200	•	2208.3	-		2	1	1
Stolen Property1100Weapon Law Violation2000			3			0	0
Stolen Property1100Weapon Law Violation2000			Statutory Rape	0	0	0	0
Weapon Law Violation 2 0 0 0			,	1	1	-	0
				2	0	-	
			Total Group "A"	70	38	-	11





Total Arrests - 5 year trend



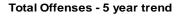
	Arrests		
Group "B" Arrests	Adult	Juvenile	
Bad Checks	1	0	
Curfew/Vagrancy	0	0	
Disorderly Conduct	0	0	
DUI	6	0	
Drunkenness	0	0	
Family Offense-nonviolent	0	0	
Liquor Law Violation	3	1	
Peeping Tom	0	0	
Runaways	0	1	
Trespass	1	0	
All Other Offenses	11	17	
Total Group "B"	22	19	

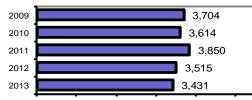
Agency/County Information

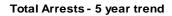
Twin Falls Police Department

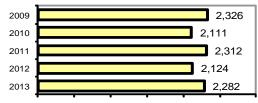
Population: 45,378 County: Twin Falls

I will Fails Folice Department				Cou	inty: I	win Falls
			Offe	nses	Arre	ests
		Group "A" Offenses	# Reported	# Cleared	Adult	Juvenile
		Murder	0	0	0	0
Offense Overview		Negligent Manslaughter	0	0	0	0
 Offense total 	3,431	Rape	17	6	1	1
 % change from 2012 	-2.4	Robbery	10	6	4	1
 # of cleared offenses 	1,677	Aggravated Assault	90	61	28	2
 Percent cleared 	48.9	Burglary	196	26	17	2
		Larceny	1,081	334	242	83
 Group "A" Crime Rate 		Motor Vehicle Theft	52	5	2	0
per 100,000 population	7560.9	Arson	7	1	0	0
		Simple Assault	528	414	100	19
 Summary based reportir 	ng	Intimidation	86	42	5	2
crime rate per 100,000		Bribery	0	0	0	0
population is calculated		Counterfeiting/Forgery	45	16	12	0
for other state crime		Vandalism	394	77	24	12
comparisons only.	3202.0	Drug/Narcotics	445	367	363	40
		Drug Equipment	243	218	83	8
		Embezzlement	3	1	1	0
		Extortion/Blackmail	0	0	0	0
Arrest Overview		Fraud	92	29	13	1
 Arrest total 	2,282	Gambling	0	0	0	0
 % change from 2012 	7.4	Kidnapping	14	9	0	0
 Adult arrest total 	1,939	Pornography	8	2	1	1
 Juvenile arrest total 	343	Prostitution	1	1	1	0
		Sodomy	0	0	0	0
 Arrest Rate per 		Sexual Assault w/Object	1	0	0	0
100,000 population	5028.9	Fondling	42	11	3	1
		Incest	0	0	0	0
		Statutory Rape	4	1	0	0
		Stolen Property	23	14	9	0
		Weapon Law Violation	49	36	19	5
		Total Group "A"	3,431	1,677	928	178









	Arrests		
Group "B" Arrests	Adult	Juvenile	
Bad Checks	1	0	
Curfew/Vagrancy	0	15	
Disorderly Conduct	23	4	
DUI	219	2	
Drunkenness	11	0	
Family Offense-nonviolent	17	0	
Liquor Law Violation	82	29	
Peeping Tom	0	0	
Runaways	0	33	
Trespass	18	0	
All Other Offenses	640	82	
Total Group "B"	1,011	165	

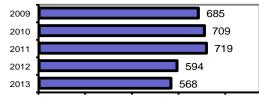
Agency/County Information

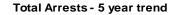
Twin Falls County Sheriff

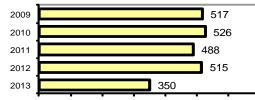
Population: 23,853 County Twin Falls

Twin Falls County Sheriff				Cou	inty: T	win Falls
			Offe	nses	Arre	ests
		Group "A" Offenses	# Reported	# Cleared	Adult	Juvenile
		Murder	1	1	1	0
Offense Overview		Negligent Manslaughter	0	0	0	0
 Offense total 	568	Rape	5	1	1	0
 % change from 2012 	-4.4	Robbery	2	1	0	0
 # of cleared offenses 	253	Aggravated Assault	35	27	17	0
 Percent cleared 	44.5	Burglary	71	4	1	0
		Larceny	86	2	1	0
 Group "A" Crime Rate 		Motor Vehicle Theft	10	0	0	0
per 100,000 population	2381.3	Arson	2	1	0	0
		Simple Assault	85	63	31	2
 Summary based reportir 	ng	Intimidation	12	7	2	0
crime rate per 100,000		Bribery	0	0	0	0
population is calculated		Counterfeiting/Forgery	3	0	0	0
for other state crime		Vandalism	48	2	1	1
comparisons only.	888.8	Drug/Narcotics	87	69	65	3
		Drug Equipment	71	62	13	1
		Embezzlement	1	0	0	0
		Extortion/Blackmail	0	0	0	0
Arrest Overview		Fraud	18	0	0	0
 Arrest total 	350	Gambling	0	0	0	0
 % change from 2012 	-32.0	Kidnapping	1	0	0	0
 Adult arrest total 	331	Pornography	2	1	0	0
 Juvenile arrest total 	19	Prostitution	0	0	0	0
		Sodomy	0	0	0	0
 Arrest Rate per 		Sexual Assault w/Object	0	0	0	0
100,000 population	1467.3	Fondling	16	5	3	0
		Incest	0	0	0	0
		Statutory Rape	0	0	0	0
		Stolen Property	7	4	3	0
		Weapon Law Violation	5	3	1	0
		Total Group "A"	568	253	140	7









	Arrests		
Group "B" Arrests	Adult	Juvenile	
Bad Checks	0	0	
Curfew/Vagrancy	0	0	
Disorderly Conduct	2	0	
DUI	94	0	
Drunkenness	0	0	
Family Offense-nonviolent	3	0	
Liquor Law Violation	26	2	
Peeping Tom	0	0	
Runaways	0	5	
Trespass	1	0	
All Other Offenses	65	5	
Total Group "B"	191	12	


Agency/County Information

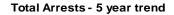
Twin Falls County Total

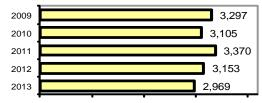
Population: 79,340 County: Twin Falls

		Otal		Cou	nty.	i win Falls
			Offe	nses	Arre	ests
		Group "A" Offenses	# Reported	# Cleared	Adult	Juvenile
		Murder	1	1	1	0
Offense Overview		Negligent Manslaughter	0	0	0	0
 Offense total 	4,287	Rape	24	8	2	1
 % change from 2012 	-4.6	Robbery	12	7	4	1
 # of cleared offenses 	2,070	Aggravated Assault	134	94	48	2
 Percent cleared 	48.3	Burglary	300	36	22	11
		Larceny	1,232	354	253	92
 Group "A" Crime Rate 		Motor Vehicle Theft	64	7	2	2
per 100,000 population	5403.3	Arson	11	2	0	0
		Simple Assault	672	526	158	28
 Summary based report 	ing	Intimidation	106	54	8	3
crime rate per 100,000		Bribery	0	0	0	0
population is calculated	ł	Counterfeiting/Forgery	52	16	13	0
for other state crime		Vandalism	486	87	29	14
comparisons only.	2241.0	Drug/Narcotics	546	448	436	44
		Drug Equipment	333	298	104	9
		Embezzlement	4	1	1	0
		Extortion/Blackmail	0	0	0	0
Arrest Overview		Fraud	120	32	14	1
 Arrest total 	2,969	Gambling	0	0	0	0
 % change from 2012 	-5.8	Kidnapping	18	11	1	0
 Adult arrest total 	2,510	Pornography	10	3	1	1
 Juvenile arrest total 	459	Prostitution	1	1	1	0
		Sodomy	0	0	0	0
 Arrest Rate per 		Sexual Assault w/Object	1	0	0	0
100,000 population	3742.1	Fondling	64	21	8	3
		Incest	0	0	0	0
		Statutory Rape	4	1	0	0
		Stolen Property	32	20	12	1
		Weapon Law Violation	60	42	21	5
		Total Group "A"	4,287	2,070	1,139	218

Total Offenses - 5 year trend







Agency/County	/ Information
Ageney/ County	mornation

	Arrests	
Group "B" Arrests	Adult	Juvenile
Bad Checks	7	0
Curfew/Vagrancy	0	16
Disorderly Conduct	30	4
DUI	342	3
Drunkenness	11	0
Family Offense-nonviolent	29	0
Liquor Law Violation	116	37
Peeping Tom	0	0
Runaways	0	52
Trespass	21	0
All Other Offenses	815	129
Total Group "B"	1,371	241